# PARK CITY MUNICIPAL'S FISCAL YEAR 2023 BUDGET





# City Council Tentative Budget: Volume II

FY22 & 23 Budget Summaries
Goal Summaries
Capital Projects Summary
Budget Summary by Fund
Organizational Charts

Prepared by:

Matthew Dias—City Manager
Sarah Pearce – Deputy City Manager
Jed Briggs—Budget & Strategic Planning Director
Erik Daenitz—Assistant Budget Director
Penny Frates—Senior Budget Analyst
Kirsten Darrington—Grants and Contracts Coordinator

## **BUDGET SUMMARIES**

## **Expenditure Summary by Fund and Major Object (FY 2022 Original Budget)**

Description	Personnel FY 2022	Mat, Supplies, Services FY 2022	Capital FY 2022	Debt Service FY 2022	Contingency FY 2022	Sub - Total FY 2022	Interfund Transfer FY 2022	Ending Balance FY 2022	Total FY 2022
Park City Municipal Corporation									
011 GENERAL FUND	\$26,421,544	\$10,340,190	\$346,443	\$0	\$300,000	\$37,408,177	\$3,084,785	\$12,134,585	\$52,627,547
012 QUINNS RECREATION COMPLEX	\$944,214	\$379,800	\$1,000	\$0	\$0	\$1,325,014	\$0	\$-6,139,275	\$-4,814,261
021 POLICE SPECIAL REVENUE FUND	\$0	\$0	\$0	\$0	\$0	\$0	\$0	\$0	\$0
022 CRIMINAL FORFEITURE RESTRICTED ACCOUNT	\$0	\$0	\$0	\$0	\$0	\$0	\$0	\$0	\$0
031 CAPITAL IMPROVEMENT FUND	\$0	\$0	\$16,556,629	\$0	\$0	\$16,556,629	\$4,174,626	\$27,326,315	\$48,057,570
038 EQUIPMENT REPLACEMENT CIP	\$0	\$0	\$1,585,600	\$0	\$0	\$1,585,600	\$0	\$313,515	\$1,899,115
051 WATER FUND	\$3,709,472	\$4,109,243	\$37,422,575	\$5,577,420	\$0	\$50,818,710	\$1,807,429	\$1,087,844	\$53,713,983
052 STORM WATER FUND	\$668,062	\$291,444	\$1,121,500	\$0	\$0	\$2,081,006	\$135,448	\$237,354	\$2,453,808
055 GOLF COURSE FUND	\$915,363	\$517,875	\$114,565	\$0	\$0	\$1,547,803	\$142,377	\$438,113	\$2,128,293
057 TRANSPORTATION & PARKING FUND	\$7,241,515	\$1,915,272	\$19,186,993	\$0	\$0	\$28,343,780	\$3,306,502	\$6,622,049	\$38,272,331
058 PARKING FUND	\$886,149	\$706,500	\$125,000	\$0	\$0	\$1,717,649	\$16,500	\$2,151,717	\$3,885,866
062 FLEET SERVICES FUND	\$1,018,016	\$1,853,155	\$0	\$0	\$0	\$2,871,171	\$0	\$115,705	\$2,986,876
064 SELF INSURANCE FUND	\$0	\$1,446,500	\$0	\$0	\$0	\$1,446,500	\$0	\$934,764	\$2,381,264
070 SALES TAX REV BOND - DEBT SVS FUND	\$0	\$0	\$0	\$6,972,216	\$0	\$6,972,216	\$0	\$26,113,690	\$33,085,906
071 DEBT SERVICE FUND	\$0	\$0	\$0	\$9,509,688	\$0	\$9,509,688	\$0	\$1,720,007	\$11,229,695
Total Park City Municipal Corporation	\$41,804,336	\$21,559,979	\$76,460,306	\$22,059,324	\$300,000	\$162,183,945	\$12,667,667	\$73,056,383	\$247,907,995
Park City Redevelopment Agency									
023 LOWER PARK AVE RDA SPECIAL REVENUE FUND	\$0	\$692,300	\$0	\$0	\$0	\$692,300	\$3,092,532	\$1,947,197	\$5,732,029
024 MAIN STREET RDA SPECIAL REVENUE FUND	\$0	\$455,000	\$0	\$0	\$0	\$455,000	\$700,000	\$933,449	\$2,088,449
033 REDEVELOPMENT AGENCY-LOWER PRK	\$0	\$0	\$255,000	\$0	\$0	\$255,000	\$2,787,590	\$467,447	\$3,510,037
034 REDEVELOPMENT AGENCY-MAIN ST	\$0	\$0	\$30,000	\$0	\$0	\$30,000	\$0	\$1,160,567	\$1,190,567
Total Park City Redevelopment Agency	\$0	\$1,147,300	\$285,000	\$0	\$0	\$1,432,300	\$6,580,122	\$4,508,660	\$12,521,082
Municipal Building Authority									
035 BUILDING AUTHORITY	\$0	\$0	\$0	\$0	\$0	\$0	\$0	\$449,191	\$449,191
Total Municipal Building Authority	\$0	\$0	\$0	\$0	\$0	\$0	\$0	\$449,191	\$449,191
Park City Housing Authority									
Total Park City Housing Authority									
TOTAL	\$41,804,336	\$22,707,279	\$76,745,306	\$22,059,324	\$300,000	\$163,616,245	\$19,247,789	\$78,014,234	\$260,878,268

#### **Expenditure Summary by Fund and Major Object (FY 2022 Adjusted Budget)**

Description	Personnel FY 2022	Mat, Supplies, Services FY 2022	Capital FY 2022	Debt Service FY 2022	Contingen cy FY 2022	Sub - Total FY 2022	Interfund Transfer FY 2022	Ending Balance FY 2022	Total FY 2022
Park City Municipal Corporation									
011 GENERAL FUND	\$27,203,238	\$10,585,021	\$371,443	\$0	\$300,000	\$38,459,702	\$6,535,086	\$17,860,695	\$62,855,483
012 QUINNS RECREATION COMPLEX	\$975,372	\$379,800	\$1,000	\$0	\$0	\$1,356,172	\$0	\$-6,064,295	\$-4,708,123
021 POLICE SPECIAL REVENUE FUND	\$0	\$0	\$0	\$0	\$0	\$0	\$0	\$35,773	\$35,773
022 CRIMINAL FORFEITURE RESTRICTED ACCOUNT	\$0	\$0	\$0	\$0	\$0	\$0	\$0	\$23,168	\$23,168
031 CAPITAL IMPROVEMENT FUND	\$0	\$0	\$116,092,470	\$0	\$0	\$116,092,470	\$4,174,626	\$49,650,186	\$169,917,282
038 EQUIPMENT REPLACEMENT CIP	\$0	\$0	\$3,921,944	\$0	\$0	\$3,921,944	\$0	\$330,150	\$4,252,094
051 WATER FUND	\$3,760,132	\$4,109,243	\$90,848,651	\$5,577,420	\$0	\$104,295,447	\$1,807,429	\$2,977,357	\$109,080,233
052 STORM WATER FUND	\$ 668,062	\$ 291,444	\$ 1,725,688	\$ 0	\$ 0	\$ 2,685,194	\$ 135,448	\$ 1,074,701	\$ 3,895,343
055 GOLF COURSE FUND	\$915,363	\$729,075	\$383,000	\$0	\$0	\$2,027,438	\$142,377	\$750,780	\$2,920,595
057 TRANSPORTATION & PARKING FUND	\$7,387,382	\$1,915,272	\$28,818,105	\$0	\$0	\$38,120,758	\$3,306,502	\$3,028,120	\$44,455,380
058 PARKING FUND	\$ 926,073	\$ 706,500	\$ 105,000	\$ 0	\$ 0	\$ 1,737,573	\$ 16,500	\$ 863,191	\$ 2,617,264
062 FLEET SERVICES FUND	\$1,073,522	\$1,853,155	\$0	\$0	\$0	\$2,926,677	\$0	\$798,782	\$3,725,459
064 SELF INSURANCE FUND	\$0	\$1,555,328	\$0	\$0	\$0	\$1,555,328	\$0	\$1,275,137	\$2,830,465
070 SALES TAX REV BOND - DEBT SVS FUND	\$0	\$0	\$0	\$6,972,216	\$0	\$6,972,216	\$0	\$26,273,977	\$33,246,193
071 DEBT SERVICE FUND	\$0	\$0	\$0	\$9,509,688	\$0	\$9,509,688	\$0	\$1,674,814	\$11,184,502
Total Park City Municipal Corporation	\$42,909,144	\$22,124,838	\$242,267,301	\$22,059,324	\$300,000	\$329,660,607	\$16,117,968	\$100,552,536	\$446,331,111
Park City Redevelopment Agency									
023 LOWER PARK AVE RDA SPECIAL REVENUE FUND	\$0	\$682,300	\$0	\$0	\$0	\$682,300	\$3,092,532	\$1,538,319	\$5,313,151
024 MAIN STREET RDA SPECIAL REVENUE FUND	\$0	\$455,000	\$0	\$0	\$0	\$455,000	\$700,000	\$1,251,470	\$2,406,470
033 REDEVELOPMENT AGENCY-LOWER PRK	\$0	\$0	\$2,565,212	\$0	\$0	\$2,565,212	\$2,787,590	\$744,537	\$6,097,339
034 REDEVELOPMENT AGENCY-MAIN ST	\$0	\$0	\$427,971	\$0	\$0	\$427,971	\$0	\$1,163,361	\$1,591,332
Total Park City Redevelopment Agency	\$0	\$1,137,300	\$2,993,183	\$0	\$0	\$4,130,483	\$6,580,122	\$4,697,687	\$15,408,292
Municipal Building Authority									
035 BUILDING AUTHORITY	\$0	\$0	\$0	\$0	\$0	\$0	\$0	\$451,314	\$451,314
Total Municipal Building Authority	\$0	\$0	\$0	\$0	\$0	\$0	\$0	\$451,314	\$451,314
Park City Housing Authority									
Total Park City Housing Authority									
TOTAL	\$42,909,144	\$23,262,138	\$245,260,484	\$22,059,324	\$300,000	\$333,791,090	\$22,698,090	\$105,701,537	\$462,190,717

Description	Personnel FY 2023	Mat, Supplies, Services FY 2023	Capital FY 2023	Debt Service FY 2023	Contingency FY 2023	Sub - Total FY 2023	Interfund Transfer FY 2023	Ending Balance FY 2023	Total FY 2023
Park City Municipal Corporation									
011 GENERAL FUND	\$31,049,860	\$12,604,327	\$699,713	\$0	\$300,000	\$44,653,900	\$3,140,130	\$13,837,857	\$61,631,888
012 QUINNS RECREATION COMPLEX	\$1,140,200	\$400,679	\$1,000	\$0	\$0	\$1,541,879	\$0	\$-6,644,407	\$-5,102,528
021 POLICE SPECIAL REVENUE FUND	\$0	\$0	\$0	\$0	\$0	\$0	\$0	\$35,773	\$35,773
022 CRIMINAL FORFEITURE RESTRICTED ACCOUNT	\$0	\$0	\$0	\$0	\$0	\$0	\$0	\$23,168	\$23,168
031 CAPITAL IMPROVEMENT FUND	\$0	\$0	\$20,485,212	\$0	\$0	\$20,485,212	\$4,174,626	\$43,379,956	\$68,039,794
038 EQUIPMENT REPLACEMENT CIP	\$0	\$0	\$1,851,062	\$0	\$0	\$1,851,062	\$0	\$64,688	\$1,915,750
051 WATER FUND	\$4,471,634	\$5,079,362	\$31,600,962	\$5,577,420	\$0	\$46,729,378	\$1,834,448	\$14,293,804	\$62,857,631
052 STORM WATER FUND	\$ 714,043	\$ 310,376	\$ 371,500	\$ 0	\$ 0	\$ 1,395,919	\$ 134,997	\$ 1,543,785	\$ 3,074,701
055 GOLF COURSE FUND	\$1,013,515	\$652,909	\$114,565	\$0	\$0	\$1,780,989	\$142,492	\$256,447	\$2,179,928
057 TRANSPORTATION & PARKING FUND	\$8,988,991	\$2,548,074	\$14,322,449	\$0	\$0	\$25,859,514	\$3,335,016	\$9,285,126	\$38,479,657
058 PARKING FUND	\$ 1,144,087	\$ 752,500	\$ 146,000	\$ 0	\$ 0	\$ 2,042,587	\$ 16,500	\$ 1,407,468	\$ 3,466,555
062 FLEET SERVICES FUND	\$1,138,805	\$1,845,050	\$6,205	\$0	\$0	\$2,990,060	\$0	\$157,422	\$3,147,482
064 SELF INSURANCE FUND	\$0	\$1,555,128	\$0	\$0	\$0	\$1,555,128	\$0	\$1,689,002	\$3,244,130
070 SALES TAX REV BOND - DEBT SVS FUND	\$0	\$0	\$0	\$6,972,216	\$0	\$6,972,216	\$0	\$26,263,977	\$33,236,193
071 DEBT SERVICE FUND	\$0	\$0	\$0	\$9,509,688	\$0	\$9,509,688	\$0	\$1,714,180	\$11,223,868
Total Park City Municipal Corporation	\$49,661,135	\$25,748,405	\$69,598,668	\$22,059,324	\$300,000	\$167,367,532	\$12,778,209	\$107,308,246	\$287,453,990
Park City Redevelopment Agency									
023 LOWER PARK AVE RDA SPECIAL REVENUE FUND	\$0	\$682,623	\$0	\$0	\$0	\$682,623	\$3,092,532	\$2,015,164	\$5,790,319
024 MAIN STREET RDA SPECIAL REVENUE FUND	\$0	\$455,000	\$0	\$0	\$0	\$455,000	\$700,000	\$1,372,789	\$2,527,789
033 REDEVELOPMENT AGENCY-LOWER PRK	\$0	\$0	\$255,000	\$0	\$0	\$255,000	\$2,787,590	\$794,479	\$3,837,069
034 REDEVELOPMENT AGENCY-MAIN ST	\$0	\$0	\$0	\$0	\$0	\$0	\$0	\$1,863,361	\$1,863,361
Total Park City Redevelopment Agency	\$0	\$1,137,623	\$255,000	\$0	\$0	\$1,392,623	\$6,580,122	\$6,045,793	\$14,018,538
Municipal Building Authority									
035 BUILDING AUTHORITY	\$0	\$0	\$0	\$0	\$0	\$0	\$0	\$451,314	\$451,314
Total Municipal Building Authority	\$0	\$0	\$0	\$0	\$0	\$0	\$0	\$451,314	\$451,314
Park City Housing Authority									
Total Park City Housing Authority									
TOTAL	\$49,661,135	\$26,886,028	\$69,853,668	\$22,059,324	\$300,000	\$168,760,155	\$19,358,331	\$113,805,353	\$301,923,842

Revenue	Actual	Actual	Actual	YTD Actual	Original	Adjusted	Var	Original	Var
	FY 2019	FY 2020	FY 2021	FY 2022	FY 2022	FY 2022	FY 2022	FY 2023	FY 2023
RESOURCES									
Property Taxes	\$21,368,077	\$25,486,395	\$28,380,276	\$27,135,334	\$27,430,335	\$27,430,335	\$0	\$27,976,782	\$546,447
Sales Tax	\$29,273,042	\$30,409,928	\$33,614,011	\$30,694,194	\$32,326,725	\$45,056,487	\$12,729,762	\$41,341,803	(\$3,714,684)
Franchise Tax	\$3,230,881	\$3,161,759	\$3,253,431	\$2,422,750	\$3,261,596	\$3,261,596	\$0	\$3,297,706	\$36,110
Licenses	\$1,395,163	\$1,315,865	\$1,213,639	\$1,225,530	\$1,437,989	\$1,437,989	\$0	\$1,481,984	\$43,995
Planning Building & Engineering Fees	\$5,820,662	\$7,513,747	\$5,005,364	\$4,677,638	\$5,157,166	\$5,157,166	\$0	\$5,553,671	\$396,505
Special Event Fees	\$178,413	\$178,672	\$8,081	\$224,144	\$115,681	\$115,681	\$0	\$101,319	(\$14,362)
Federal Revenue	\$3,969,044	\$5,698,041	\$11,071,350	\$5,755,565	\$20,638,912	\$7,638,912	(\$13,000,000)	\$22,261,621	\$14,622,709
State Revenue	\$518,845	\$818,625	\$527,368	\$575,219	\$440,577	\$440,577	\$0	\$443,115	\$2,538
County/SP District Revenue	\$705,240	\$3,888,378	\$1,171,385	\$1,915,080	\$474,143	\$1,607,941	\$1,133,798	\$484,943	(\$1,122,998)
Water Charges for Services	\$20,092,203	\$19,944,310	\$22,597,344	\$18,596,122	\$21,819,145	\$21,819,145	\$0	\$22,392,268	\$573,123
Transit Charges for Services	\$7,425,047	\$5,286,336	\$2,455,909	\$6,183	\$6,080,819	\$7,580,819	\$1,500,000	\$83,243	(\$7,497,576)
Cemetery Charges for Services	\$18,816	\$22,922	\$19,787	\$19,086	\$80,182	\$80,182	\$0	\$70,098	(\$10,084)
Recreation	\$3,348,293	\$3,294,003	\$4,241,522	\$3,239,564	\$3,267,017	\$3,267,017	\$0	\$3,730,265	\$463,248
Ice	\$828,397	\$691,828	\$634,725	\$638,723	\$907,421	\$907,421	\$0	\$955,233	\$47,812
Other Service Revenue	\$45,786	\$59,527	\$54,964	\$39,000	\$56,768	\$56,768	\$0	\$56,768	\$0
Library Fees	\$20,198	\$14,357	\$13,483	\$13,383			\$0	\$13,691	13691
Fines & Forfeitures	\$2,611,357	\$1,934,534	\$1,075,883	\$1,949,318	\$2,603,364	\$2,603,364	\$0	\$2,603,364	\$0
Misc. Revenues	\$4,078,297	\$8,426,163	\$3,620,970	\$691,402	\$15,946,624	\$48,778,068	\$32,831,444	\$1,950,086	(\$46,827,982)
Interfund Transactions (Admin)	\$6,821,583	\$6,898,975	\$6,495,085	\$5,658,855	\$6,882,441	\$6,882,441	\$0	\$6,992,984	\$110,543
Interfund Transactions (CIP/Debt)	\$73,024,818	\$17,718,703	\$13,194,041	\$11,334,895	\$12,365,348	\$15,815,649	\$3,450,301	\$12,365,348	(\$3,450,301)
Special Revenues & Resources	\$1,059,990	\$1,000,912	\$8,106,934	\$1,488,896	\$691,988	\$1,196,517	\$504,529	\$1,476,517	\$280,000
Bond Proceeds	\$85,387,786	\$10,768,465			\$40,190,000	\$108,276,554	\$68,086,554	\$40,589,496	(\$67,687,058)
Beginning Balance	\$83,191,254	\$117,332,085	\$130,306,234	\$152,780,088	\$58,704,025	\$152,780,088	\$94,076,063	\$105,701,537	(\$47,078,551)
TOTAL	\$354,413,190	\$271,864,529	\$277,061,784	\$271,080,969	\$260,878,266	\$462,190,717		\$301,923,842	

Fund	Actuals FY 2021	Budget FY 2022	Adjusted FY 2022	\$ Var FY 2022	% Var FY 2022	Budget FY 2023	\$ Var FY 2023	% Var FY 2023
Park City Municipal Corporation								
011 GENERAL FUND	\$19,222,320	\$12,134,585	\$17,860,695	\$5,726,110	47%	\$13,837,857	(\$4,022,838)	-23%
012 QUINNS RECREATION COMPLEX	(\$5,621,751)	(\$6,139,275)	(\$6,064,295)	\$74,980	-1%	(\$6,644,407)	(\$580,112)	10%
021 POLICE SPECIAL REVENUE FUND	\$35,773	\$0	\$35,773	\$35,773	0%	\$35,773	\$0	\$0
022 CRIMINAL FORFEITURE RESTRICTED	\$23,168	\$0	\$23,168	\$23,168	0%	\$23,168	\$0	\$0
031 CAPITAL IMPROVEMENT FUND	\$66,506,424	\$27,326,315	\$49,650,186	\$22,323,871	82%	\$43,379,956	(\$6,270,230)	-13%
038 EQUIPMENT REPLACEMENT CIP	\$2,666,494	\$313,515	\$330,150	\$16,635	5%	\$64,688	(\$265,462)	-80%
051 WATER FUND	\$11,227,874	\$1,087,844	\$2,977,357	\$1,889,513	174%	\$14,293,804	\$11,316,447	380%
052 STORM WATER FUND	\$1,895,343	\$237,354	\$1,074,701	\$837,347	353%	\$1,543,785	\$469,084	44%
055 GOLF COURSE FUND	\$1,532,345	\$438,113	\$750,780	\$312,667	71%	\$256,447	(\$494,333)	-66%
057 TRANSPORTATION & PARKING FUND	\$18,471,244	\$6,622,049	\$3,028,120	(\$3,593,929)	-54%	\$9,285,126	\$6,257,006	207%
058 PARKING FUND	\$13,900	\$2,151,717	\$863,191	(\$1,288,526)	-60%	\$1,407,468	\$544,277	63%
062 FLEET SERVICES FUND	\$1,376,759	\$115,705	\$798,782	\$683,077	590%	\$157,422	(\$641,360)	-80%
064 SELF INSURANCE FUND	\$972,015	\$934,764	\$1,275,137	\$340,373	36%	\$1,689,002	\$413,865	32%
070 SALES TAX REV BOND - DEBT SVS FUND	\$26,283,977	\$26,113,690	\$26,273,977	\$160,287	1%	\$26,263,977	(\$10,000)	0%
071 DEBT SERVICE FUND	\$1,635,448	\$1,720,007	\$1,674,814	(\$45,193)	-3%	\$1,714,180	\$39,366	2%
Total Park City Municipal Corporation	\$146,241,333	\$73,056,383	\$100,552,536	\$27,496,153	38%	\$107,308,246	\$6,755,710	369%
Park City Redevelopment Agency								
023 LOWER PARK AVE RDA SPECIAL REVENUE FUND	\$1,061,151	\$1,947,197	\$1,538,319	(\$408,878)	-21%	\$2,015,164	\$476,845	31%
024 MAIN STREET RDA SPECIAL REVENUE FUND	\$1,130,151	\$933,449	\$1,251,470	\$318,021	34%	\$1,372,789	\$121,319	10%
033 RDA-LOWER PRK	\$3,004,807	\$467,447	\$744,537	\$277,090	59%	\$794,479	\$49,942	7%
034 REDEVELOPMENT AGENCY-MAIN ST	\$891,332	\$1,160,567	\$1,163,361	\$2,794	0%	\$1,863,361	\$700,000	60%
Total Park City Redevelopment Agency	\$6,087,441	\$4,508,660	\$4,697,687	\$189,027	4%	\$6,045,793	\$1,348,106	108%
Municipal Building Authority								
035 BUILDING AUTHORITY	\$451,314	\$449,191	\$451,314	\$2,123	0%	\$451,314	\$0	
Total Municipal Building Authority	\$451,314	\$449,191	\$451,314	\$2,123	0%	\$451,314	0	

#### **GOAL SUMMARIES**

		Coore	Ols		David Barr	DT Doo	CNA Doc	Marianas
Program	Dept	Score	Q's	Current FY	Dept Req FY 2023	RT Rec FY 2023	CM Rec FY 2023	Variance FY 2023
Program	•			Current F1	F1 2025	F1 2023	F1 2025	F1 2025
Traffic Enforcement	Resort Econe 40221 POLICE			ć1 202 20 <b>7</b>	\$1,991,290	¢1 F2C 701	¢1 40C 02E	6120.250
	40481 TRANSPORTATION OPER	24 24	1 1	\$1,303,387 \$820,862			\$1,496,935 \$402,684	\$120,358 ( <b>\$175,000</b> )
Transportation Management					\$577,684	\$509,311		
Transportation Management	40485 TRANSPORTATION PLANNING	24	1	\$740,323	\$937,805	\$937,805	\$1,024,812	
Special Events	40091 BLDG MAINT ADM	23	1	\$31,200	\$185,415	\$31,200	\$31,200	
Special Events	40096 FIELDS	23	1	\$44,854	\$44,854	\$44,854	\$44,854	(60.040)
Special Events	40101 ECONOMY	23	1	\$547,778	\$841,172		\$541,131	(\$6,648)
Special Events	40221 POLICE	23	1	\$1,243,011				
Special Events	40412 PARKS & CEMETERY	23	1	\$182,249	\$182,253	\$182,253	\$182,253	\$1
Special Events	40421 STREET MAINTENANCE	23	1	\$204,150	\$191,419	\$191,419	\$353,038	
Special Events	40481 TRANSPORTATION OPER	23	1	\$389,451	\$122,203	\$122,203	\$122,203	\$2,708
Special Events	40500 PARKING	23	1		\$0			
Special Events	42180 SUNDANCE MITIGATION	23	1	\$302,600	\$302,600	\$302,600	\$302,600	
Emergency Management	40148 EMERGENCY MANAGEMENT	22	1	\$304,716	\$267,594	\$267,594	\$552,181	\$284,586
Parking Management	40481 TRANSPORTATION OPER	19	2	\$335,455	\$78,580	\$78,580	\$78,580	
Parking Management	40500 PARKING	19	2	\$1,691,923	\$1,760,803	\$1,760,803	\$1,805,498	\$90,695
Economic and Redevelopment	40034 BUDGET, DEBT & GRANTS	18	2	\$38,853	\$38,853	\$38,853	\$38,853	
Economic and Redevelopment	40101 ECONOMY	18	2	\$601,570	\$1,324,178	\$668,869	\$668,869	\$67,299
Economic and Redevelopment	43328 LOWER PARK AVENUE RDA	18	2	\$3,146,832	\$44,300	\$44,300	\$44,300	
Business Improvement District	40101 ECONOMY	12	4		\$70,131			
Business Improvement District	43010 BUSINESS IMPROVEMENT DISTRICT	12	4	\$64,419	\$64,419	\$64,419	\$64,419	
Economic Development Grant	40101 ECONOMY	12	4		\$8,526			
Economic Development Grant	42181 ECONOMIC DEVELOPMENT GRANT	12	4	\$10,000	\$10,000		\$10,000	
Economic Development Grant	43303 MAIN STREET RDA	12	4	\$20,000	\$20,000	\$20,000	\$20,000	
Economic Development Grant	43328 LOWER PARK AVENUE RDA	12	4	\$20,000	\$20,000	\$20,000	\$20,000	
					\$10,676,222		\$9,239,346	\$737,513
	Neighborhoo	d Reinvesti	ment					
Housing	40243 SPEC. SRVC. CONTRT/HOUSING RESOURCE	24	1	\$15,000	\$15,000	\$15,000	\$15,000	
Housing	40311 COMM DEVELOP ADMIN	24	1	\$464,291	\$499,828	\$499,828	\$653,207	\$168,324
State Liquor Enforcement	40223 STATE LIQUOR ENFORCEMENT	24	1	\$64,243	\$64,243	\$64,243	\$64,243	\$0
Patrol Operations	40221 POLICE	24	1	\$2,651,394		\$3,001,440	\$3,001,440	\$126,383
Fire Safety	40352 BUILDING DEPT.	23	1	\$514,237	\$567,898	\$569,782	\$599,216	\$81,017
Emergency Management	40221 POLICE	22	1	\$62,282	\$71,764	\$71,764	\$71,764	
Emergency Management	40990 EMERGENCY CONTINGENCY	22	1	\$100,000	\$100,000	\$100,000	\$100,000	
Inspections	40311 COMM DEVELOP ADMIN	21	2	\$3,170	\$3,451	\$3,451	\$3,451	\$281
Inspections	40313 ENGINEERING	21	2	\$181,000	\$197,699	\$174,074	\$195,849	\$14,183
Inspections	40313 ENGINEERING 40352 BUILDING DEPT.	21	2	\$1,064,052				\$90,663
mspections	40332 BUILDING DEFT.	21	2	\$1,004,052	41,105,640	21,151,342	71,220,413	\$30,003

							0115	.,
Drogram	Dont	Score	Q's	Current FY	Dept Req FY 2023	RT Rec FY 2023	CM Rec FY 2023	Variance FY 2023
Program	Dept							
Inspections and Contract Supervision		21	2	\$177,753	\$513,967	\$198,455	\$216,500	\$38,027
Community Code Compliance	40352 BUILDING DEPT.	20	2	\$286,656	\$358,215	\$359,673	\$370,687	\$59,596
Abatement Fund	42305 ABATEMENT	19	2	\$48,688	\$48,688	\$48,688	\$48,688	
Permitting / Current Planning	40311 COMM DEVELOP ADMIN	19	2	\$75	\$75	\$75	\$75	4504
Permitting / Current Planning	40342 PLANNING DEPT.	19	2	\$170,059	\$191,104	\$162,548	\$163,250	\$684
Plan/Application Review	40313 ENGINEERING	17	3	\$83,822	\$176,685	\$112,245	\$175,927	\$91,707
Plan/Application Review	40342 PLANNING DEPT.	17	3	\$292,284	\$433,713	\$330,699	\$332,163	\$1,339
Plan/Application Review	40352 BUILDING DEPT.	17	3	\$492,826	\$502,416	\$504,972	\$485,898	(\$13,423)
Safety and Security	40132 SELF INS & SEC BOND	17	3	\$93,000	\$93,000	\$93,000	\$93,000	
Long Range Planning	40342 PLANNING DEPT.	16	3	\$257,209	\$336,428	\$257 <i>,</i> 457	\$258,075	\$38,093
Graffiti Removal	40421 STREET MAINTENANCE	14	4	\$36,214	\$34,883	\$34,883	\$34,914	\$31
Historic District Design Review	40342 PLANNING DEPT.	14	4	\$231,860	\$452,579	\$359,791	\$310,727	\$100,861
Dispatch	40231 COMMUNICATION CENTER	14	4	\$620,000	\$695,000	\$695,000	\$695,000	\$75,000
Flowers/Holiday Lighting/Beautific	ca 40096 FIELDS	13	4	\$1,439	\$1,439	\$1,439	\$1,439	
Flowers/Holiday Lighting/Beautific	ca 40412 PARKS & CEMETERY	13	4	\$338,047	\$338,047	\$338,047	\$338,047	
Code Amendments	40311 COMM DEVELOP ADMIN	13	4	\$28,050	\$28,331	\$28,331	\$28,331	\$281
Code Amendments	40342 PLANNING DEPT.	13	4	\$162,677	\$245,548	\$198,254	\$199,010	\$17,731
Special Planning Projects - Inter-Do	e 40342 PLANNING DEPT.	13	4	\$57,672	\$101,234	\$74,231	\$74,531	\$6,825
Historical Incentive Grant	42310 HISTORICAL INCENTIVE GRANT	10	4	\$127,136	\$127,136	\$127,136	\$127,136	
				\$8,625,135	\$10,469,977	\$9,615,850	\$9,883,982	\$897,603
	Organizati	ional Infrastru	ture					
Network Support	40082 TECHNICAL & CUSTOMER SERVICES	22	1	\$321,261	\$465,911	\$432,311	\$494,795	\$172,743
Software Maintenance/Upgrades	40082 TECHNICAL & CUSTOMER SERVICES	19	2	\$326,816	\$483,590	\$347,590	\$449,230	\$121,640
Systems Support	40082 TECHNICAL & CUSTOMER SERVICES	19	2	\$338,910	\$900,392	\$340,134	\$770,914	\$430,780
				\$986,987	\$1,849,893	\$1,120,035	\$1,714,940	\$725,163
	Work	force Support						
Benefit Design/Administration	40062 HUMAN RESOURCES	21	2	\$82,867	\$224,779	\$87,795	\$88,125	\$5,335
Local, State, and Federal Complian	c 40062 HUMAN RESOURCES	20	2	\$159,170	\$197,672	\$159,502	\$160,042	\$932
Pay Plan Design/Administration	40062 HUMAN RESOURCES	19	2	\$96,029	\$189,902	\$156,088	\$156,640	\$60,704
Staff Support	40021 CITY MANAGER	19	2	\$239,097	\$244,253	\$244,253	\$239,939	\$685
Recruitment	40062 HUMAN RESOURCES	18	2	\$104,491	\$355,311	\$285,905	\$286,823	\$132,427
Valued & Engaged Staff	40095 ICE FACILITY	14	4	\$3,460	\$9,060	\$9,060	\$9,060	\$5,600
Valuing Employees	40062 HUMAN RESOURCES	14	4	\$209,181	\$359,115	\$219,815	\$280,688	\$62,789
	r 40034 BUDGET, DEBT & GRANTS	14	4	\$59,375	\$60,182	\$60,182	\$60,182	
Performance Management	40062 HUMAN RESOURCES	11	4	\$94,135	\$102,191	\$93,095	\$93,413	(\$670)
LEAD	40118 LEAD TRAINING	10	4	\$10,000	\$10,000	\$10,000	\$10,000	•
Short-Term Citywide Personnel	40062 HUMAN RESOURCES	7	4	\$38,615	\$56,224	\$38,595	\$38,697	\$102

Program									
Park City Mobility									
Park City Mobility   40481 TRANSPORTATION OPER   24   1   5789,676   5941,127   \$941,127   \$1,041,134   \$504,070   \$1,041,134   \$1,0	Program	Dept	FY 2023	FY 202	3 Current FY				
Park City Mobility         40481 TRANSPORTATION OPER         24         1         \$7,896,76         \$941,127         \$1,011,134         \$50,4070         \$1,513,134         \$50,4070         \$1,511,134         \$50,4070         \$1,511,134         \$50,4070         \$1,511,134         \$50,4070         \$1,511,134         \$50,4070         \$1,511,134         \$1,611,134					\$1,096,420	\$1,808,689	\$1,364,290	\$1,423,608	\$267,905
Summer Service   40481 TRANSPORTATION OPER   22   1   54,049,030   \$3,867,144   \$3,792,573   \$3,792,626   \$5,451.91   \$5,047.055   \$5,820,831   \$		Innovative Tra	nsportat	ion					
Muter Service   40481 TRANSPORTATION OPER   25   10   50,47,455   5,820,831   5,820,831   5,104,505	Park City Mobility	40481 TRANSPORTATION OPER	24	1	\$789,676	\$941,127	\$941,127	\$1,041,134	\$504,070
Part	Summer Service	40481 TRANSPORTATION OPER	22	1	\$4,094,903	\$3,867,144	\$3,792,573	\$3,792,626	(\$74,519)
Performental Learship   Perf	Winter Service	40481 TRANSPORTATION OPER	22	1			. , ,		
Water Quality					\$10,302,034	\$10,629,102	\$10,554,531	\$10,654,651	\$1,045,694
Distribution and Maintenance         40451 WATER OPERATIONS         26         1         \$3,974,334         \$4,449,378         \$4,449,378         \$636,450           Service Orders         40451 WATER OPERATIONS         26         1         \$620,888         \$396,551         \$396,551         \$3996,551         \$27,221           Carbon Reduction         40104 ENVIRONMENTAL SUSTAINABILITY         23         1         \$570,000         \$50,100<		Environmenta	al Leaersh	nip					
Service Orders         40451 WATER OPERATIONS         26         1         \$620,888         \$396,551         \$396,551         \$27,212           Carbon Reduction         40104 ENVIRONMENTAL SUSTAINABILITY         23         1         \$50,000         \$50,000         \$50,000           Carbon Reduction         40242 SPEC. SPKC. CONTRT/WASTE/RECYCLING MGMT         23         1         \$50,000         \$50,000         \$50,000           Water Billing         40451 WATER OPERATIONS         22         1         \$500,075         \$602,477         \$602,477         \$602,477         \$94,167           Project Management         40451 WATER OPERATIONS         22         1         \$646,962         \$414,316         \$144,316         \$58,88           Water Rights/Water Projects         40031 CITY ATTORNEY         21         \$148,524         \$148,648         \$149,002         \$372           Conservation         40031 CITY ATTORNEY         19         2         \$95,593         \$95,664         \$95,664         \$120,916         \$252,522           Environmental Regulatory/EPA         40031 CITY ATTORNEY         19         2         \$910,000         \$276,447         \$276,447         \$276,447           Environmental Regulatory/EPA         40101 ENVIRONMENTAL SUSTAINABILITY         19         2	Water Quality	40451 WATER OPERATIONS	26	1	\$3,169,321	\$3,425,657	\$3,425,657	\$3,425,657	\$424,521
Carbon Reduction         40104 ENVIRONMENTAL SUSTAINABILITY         23         1         \$472,341         \$50,0341         \$497,341         \$497,341         \$25,000           Carbon Reduction         40242 SPEC. SRVC. CONTRT/WASTE/RECYCLING MGMT         23         1         \$50,000	Distribution and Maintenance	40451 WATER OPERATIONS	26	1	\$3,974,334	\$4,449,378	\$4,449,378	\$4,449,378	\$636,450
Carbon Reduction         40242 SPEC. SRVC. CONTRT/WASTE/RECYCLING MGMT         23         1         \$50,000	Service Orders	40451 WATER OPERATIONS	26	1	\$620,888	\$396,551	\$396,551	\$396,551	\$27,221
Water Billing         40451 WATER OPERATIONS         22         1         \$500,795         \$602,477         \$602,477         \$94,167           Project Management         40451 WATER OPERATIONS         22         1         \$646,962         \$414,316         \$414,316         \$814,316         \$848,588           Water Rights/Water Projects         40031 CITY ATTORNEY         21         1         \$148,524         \$148,648         \$149,002         \$372           Conservation         40451 WATER OPERATIONS         19         2         \$402,572         \$152,672         \$152,672         \$5,912           Environmental Regulatory/EPA         40031 CITY ATTORNEY         19         2         \$95,593         \$95,664         \$95,664         \$120,916         \$22,525           Environmental Regulatory/EPA         40102 ENVIRONMENTAL SUSTAINABILITY         19         2         \$100,000         \$276,447         \$27	Carbon Reduction	40104 ENVIRONMENTAL SUSTAINABILITY	23	1	\$472,341	\$507,341	\$497,341	\$497,341	\$25,000
Project Management   40451 WATER OPERATIONS   22   1   \$646,962   \$414,316	Carbon Reduction	40242 SPEC. SRVC. CONTRT/WASTE/RECYCLING MGMT	23	1	\$50,000	\$50,000	\$50,000	\$50,000	
Water Rights/Water Projects         40031 CITY ATTORNEY         21         1         \$148,524         \$148,648         \$149,020         \$372           Conservation         40451 WATER OPERATIONS         19         2         \$402,572         \$152,672         \$152,672         \$5,912           Environmental Regulatory/EPA         40032 CITY ATTORNEY         19         2         \$95,593         \$95,664         \$95,647         \$276,447         \$276	Water Billing	40451 WATER OPERATIONS	22	1	\$500,795	\$602,477	\$602,477	\$602,477	\$94,167
Conservation   Cons	Project Management	40451 WATER OPERATIONS	22	1	\$646,962	\$414,316	\$414,316	\$414,316	\$8,588
Environmental Regulatory/EPA         40031 CITY ATTORNEY         19         2         \$95,593         \$95,664         \$95,664         \$120,916         \$25,252           Environmental Regulatory/EPA         40102 ENVIRONMENTAL REGULATORY         19         2         \$100,000         \$276,447         \$216,255         \$216,255         \$216,255         \$216,255         \$16,255 <td>Water Rights/Water Projects</td> <td>40031 CITY ATTORNEY</td> <td>21</td> <td>1</td> <td>\$148,524</td> <td>\$148,648</td> <td>\$148,648</td> <td>\$149,020</td> <td>\$372</td>	Water Rights/Water Projects	40031 CITY ATTORNEY	21	1	\$148,524	\$148,648	\$148,648	\$149,020	\$372
Environmental Regulatory/EPA   40102 ENVIRONMENTAL REGULATORY   19   2   \$100,000   \$276,447   \$276,447   \$276,447   \$100   \$1	Conservation	40451 WATER OPERATIONS	19	2	\$402,572	\$152,672	\$152,672	\$152,672	\$5,912
Environmental Regulatory/EPA   40104 ENVIRONMENTAL SUSTAINABILITY   19   2   \$40,386   \$40,386   \$40,386   \$40,386   \$60,00	Environmental Regulatory/EPA	40031 CITY ATTORNEY	19	2	\$95,593	\$95,664	\$95,664	\$120,916	\$25,252
Environmental Regulatory/EPA   40451 WATER OPERATIONS   19   2   \$254,298   (\$16,255)   (\$16,255)   (\$16,255)   (\$10,255)	Environmental Regulatory/EPA	40102 ENVIRONMENTAL REGULATORY	19	2	\$100,000	\$276,447	\$276,447	\$276,447	
Open Space         40100 COMMUNITY ENGAGEMENT         19         2         \$15,977         \$15,977         \$18,951         \$18,951         \$2,974           Open Space         40101 ECONOMY         19         2         \$100,690         \$39,119         \$16,551         (\$84,138)           Urban Trails and Walkability         40101 ECONOMY         16         3         \$215,169         \$215,169         \$38,421         \$38,421         (\$176,748)           Bonanza Flat Operations         40150 TRAILS O&M         16         3         \$100,000         \$320,561         \$536,042         \$562,651         \$417,515           Trails (Backcountry)         40101 ECONOMY         14         4         \$84,492         \$69,998         \$47,430         (\$37,062)           Trails (Backcountry)         40241 SPEC. SRVC. CONTRT/TRAILS MANAGEMENT         14         4         \$84,492         \$69,998         \$47,430         (\$37,062)           Trails (Backcountry)         40241 SPEC. SRVC. CONTRT/TRAILS MANAGEMENT         14         4         \$84,492         \$69,998         \$47,430         (\$37,062)           Trails (Backcountry)         40241 SPEC. SRVC. CONTRT/TRAILS MANAGEMENT         14         4         \$84,492         \$69,998         \$47,430         (\$37,062)	Environmental Regulatory/EPA	40104 ENVIRONMENTAL SUSTAINABILITY	19	2	\$40,386	\$40,386	\$40,386	\$40,386	(\$0)
Open Space         40101 ECONOMY         19         2         \$100,690         \$39,119         \$16,551         \$84,138           Urban Trails and Walkability         40101 ECONOMY         16         3         \$215,169         \$215,169         \$38,421         \$38,421         \$176,748           Bonanza Flat Operations         40150 TRAILS O&M         16         3         \$100,000         \$320,561         \$536,042         \$562,651         \$417,515           Trails (Backcountry)         40101 ECONOMY         14         4         \$84,492         \$84,492         \$69,998         \$47,430         \$370,062           Trails (Backcountry)         40241 SPEC. SRVC. CONTRT/TRAILS MANAGEMENT         14         4         \$84,492         \$84,492         \$69,998         \$47,430         \$370,062           Trails (Backcountry)         40241 SPEC. SRVC. CONTRT/TRAILS MANAGEMENT         14         4         \$84,492         \$84,992         \$69,998         \$47,430         \$370,062           Trails (Backcountry)         40241 SPEC. SRVC. CONTRT/TRAILS MANAGEMENT         14         4         \$15,000         \$15,000         \$15,000         \$15,000         \$15,000         \$15,000         \$388,036         \$37,002         \$37,002         \$37,002         \$37,002         \$37,002	Environmental Regulatory/EPA	40451 WATER OPERATIONS	19	2	\$254,298	(\$16,255)	(\$16,255)	(\$16,255)	(\$0)
Urban Trails and Walkability         40101 ECONOMY         16         3         \$215,169         \$215,169         \$38,421         \$38,421         \$176,748           Bonanza Flat Operations         40150 TRAILS O&M         16         3         \$100,000         \$320,561         \$536,042         \$562,651         \$417,515           Trails (Backcountry)         40101 ECONOMY         14         4         \$84,492         \$84,492         \$69,998         \$47,430         \$37,062           Trails (Backcountry)         40241 SPEC. SRVC. CONTRT/TRAILS MANAGEMENT         14         4         \$15,000         \$15,000         \$15,000         \$15,000         \$15,000         \$15,000         \$10,007,000         \$10,007,000         \$10,007,000         \$10,000	Open Space	40100 COMMUNITY ENGAGEMENT	19	2	\$15,977	\$15,977	\$18,951	\$18,951	\$2,974
Bonanza Flat Operations   40150 TRAILS O&M   16   3   \$100,000   \$320,561   \$536,042   \$562,651   \$417,515     Trails (Backcountry)   40101 ECONOMY   14   4   \$84,492   \$84,492   \$69,998   \$47,430   \$(\$37,062)     Trails (Backcountry)   40241 SPEC. SRVC. CONTRT/TRAILS MANAGEMENT   14   4   \$15,000   \$15,000   \$15,000   \$15,000   \$15,000     Trails (Backcountry)   50241 SPEC. SRVC. CONTRT/TRAILS MANAGEMENT   14   4   \$15,000   \$15,000   \$15,000   \$15,000   \$15,000     Trails (Backcountry)   50241 SPEC. SRVC. CONTRT/TRAILS MANAGEMENT   14   4   \$15,000   \$15,000   \$15,000   \$15,000     Trails (Backcountry)   50241 SPEC. SRVC. CONTRT/TRAILS MANAGEMENT   14   4   \$15,000   \$15,000   \$15,000     Social Equity   5025,111 SPARRY   51,279,11 SPARPY   51,370,022     Social Equity   40062 HUMAN RESOURCES   21   2   \$379,356   \$425,141   \$387,016   \$388,036   \$3,400     Social Equity   40062 HUMAN RESOURCES   21   2   \$154,685   \$154,685   \$154,685     Social Equity   40151 SOCIAL EQUITY   21   2   \$154,685   \$154,685   \$154,685     Social Equity   40244 SPEC. SRVC CONTRT/LEGAL MEDIATION   21   2   \$15,000   \$15,000   \$15,000   \$15,000     Special Service Contracts   40135 SPEC. SRVC. CNTRT./UNSPECIFIED   17   3   \$630,000   \$630,000   \$630,000   \$630,000     Special Services Officer   40221 POLICE   16   3   \$229,669   \$292,219   \$292,219   \$292,219   \$44,912     DARE/Drug Education   40222 DRUG EDUCATION   15   3   \$33,053   \$35,060   \$35,060   \$35,060   \$50,000     Special Services Officer   40221 DRUG EDUCATION   15   3   \$33,053   \$35,060   \$35	Open Space	40101 ECONOMY	19	2	\$100,690	\$100,690	\$39,119	\$16,551	(\$84,138)
Trails (Backcountry)         40101 ECONOMY         14         4         \$84,492         \$84,492         \$69,998         \$47,430         (\$37,062)           Trails (Backcountry)         40241 SPEC. SRVC. CONTRT/TRAILS MANAGEMENT         14         4         \$15,000         \$38,036         \$3,400         \$3,400         \$38,036         \$3,400         \$38,036         \$3,400         \$38,036         \$3,400         \$38,036         \$3,400         \$3,500         \$3,150         \$3,150         \$3,400         \$3,500         \$3,150         \$3,150         \$3,150         \$3,150         \$3,150         \$3,150         \$3,150         \$3,150         \$3,150         \$3,150         \$3,150         \$3,150         \$3,150         \$3,150         \$3,150         \$3,150         \$3,150 </td <td>Urban Trails and Walkability</td> <td>40101 ECONOMY</td> <td>16</td> <td>3</td> <td>\$215,169</td> <td>\$215,169</td> <td>\$38,421</td> <td>\$38,421</td> <td>(\$176,748)</td>	Urban Trails and Walkability	40101 ECONOMY	16	3	\$215,169	\$215,169	\$38,421	\$38,421	(\$176,748)
Trails (Backcountry)         40241 SPEC. SRVC. CONTRT/TRAILS MANAGEMENT         14         4         \$15,000         \$3,400         \$3,400         \$3,150	Bonanza Flat Operations	40150 TRAILS O&M	16	3	\$100,000	\$320,561	\$536,042	\$562,651	\$417,515
Social Equity   Social Equit	Trails (Backcountry)	40101 ECONOMY	14	4	\$84,492	\$84,492	\$69,998	\$47,430	(\$37,062)
Youth & Spanish Services   40551 LIBRARY   21   2   \$379,356   \$425,141   \$387,016   \$388,036   \$3,400	Trails (Backcountry)	40241 SPEC. SRVC. CONTRT/TRAILS MANAGEMENT	14	4	\$15,000	\$15,000	\$15,000	\$15,000	
Youth & Spanish Services       40551 LIBRARY       21       2       \$379,356       \$425,141       \$387,016       \$388,036       \$3,400         Social Equity       40062 HUMAN RESOURCES       21       2       \$3,150       \$					\$11,007,340	\$11,295,171	\$11,250,813	\$11,257,911	\$1,370,022
Social Equity         40062 HUMAN RESOURCES         21         2         \$3,150         \$3,150         \$3,150           Social Equity         40151 SOCIAL EQUITY         21         2         \$154,685         \$154,685         \$154,685           Social Equity         40244 SPEC. SRVC CONTRT/LEGAL MEDIATION         21         2         \$15,000         \$15,000         \$15,000           Special Service Contracts         40135 SPEC. SRVC. CNTRT./UNSPECIFIED         17         3         \$630,000         \$630,000         \$630,000           Mental Health         42183 MENTAL HEALTH         16         3         \$60,000         \$60,000         \$60,000           Youth Services Officer         40221 POLICE         16         3         \$229,669         \$292,219         \$292,219         \$44,912           DARE/Drug Education         40222 DRUG EDUCATION         15         3         \$33,053         \$35,060         \$35,060         \$50,000		Social E	quity						
Social Equity         40151 SOCIAL EQUITY         21         2         \$154,685         \$154,685         \$154,685         \$154,685           Social Equity         40244 SPEC. SRVC CONTRT/LEGAL MEDIATION         21         2         \$15,000         \$15,000         \$15,000         \$15,000           Special Service Contracts         40135 SPEC. SRVC. CNTRT./UNSPECIFIED         17         3         \$630,000         \$630,000         \$630,000           Mental Health         42183 MENTAL HEALTH         16         3         \$60,000         \$60,000         \$60,000           Youth Services Officer         40221 POLICE         16         3         \$229,669         \$292,219         \$292,219         \$44,912           DARE/Drug Education         40222 DRUG EDUCATION         15         3         \$33,053         \$35,060         \$35,060         \$50,000	Youth & Spanish Services	40551 LIBRARY	21	2	\$379,356	\$425,141	\$387,016	\$388,036	\$3,400
Social Equity         40244 SPEC. SRVC CONTRT/LEGAL MEDIATION         21         2         \$15,000         \$15,000         \$15,000         \$15,000           Special Service Contracts         40135 SPEC. SRVC. CNTRT./UNSPECIFIED         17         3         \$630,000         \$630,000         \$630,000         \$630,000         \$630,000         \$60	Social Equity	40062 HUMAN RESOURCES	21	2	\$3,150	\$3,150	\$3,150	\$3,150	
Special Service Contracts         40135 SPEC. SRVC. CNTRT./UNSPECIFIED         17         3         \$630,000         \$630,000         \$630,000         \$630,000         \$630,000         \$60,000	Social Equity	40151 SOCIAL EQUITY	21	2	\$154,685	\$154,685	\$154,685	\$154,685	
Mental Health       42183 MENTAL HEALTH       16       3       \$60,000       \$60,000       \$60,000         Youth Services Officer       40221 POLICE       16       3       \$229,669       \$292,219       \$292,219       \$44,912         DARE/Drug Education       40222 DRUG EDUCATION       15       3       \$33,053       \$35,060       \$35,060       \$35,060       \$(\$0)	Social Equity	40244 SPEC. SRVC CONTRT/LEGAL MEDIATION	21	2	\$15,000	\$15,000	\$15,000	\$15,000	
Youth Services Officer       40221 POLICE       16       3       \$229,669       \$292,219       \$292,219       \$292,219       \$44,912         DARE/Drug Education       40222 DRUG EDUCATION       15       3       \$33,053       \$35,060       \$35,060       \$35,060       \$(\$0)	Special Service Contracts	40135 SPEC. SRVC. CNTRT./UNSPECIFIED	17	3	\$630,000	\$630,000	\$630,000	\$630,000	
DARE/Drug Education 40222 DRUG EDUCATION 15 3 \$33,053 \$35,060 \$35,060 \$35,060 (\$0)	Mental Health	42183 MENTAL HEALTH	16	3	\$60,000	\$60,000	\$60,000	\$60,000	
	Youth Services Officer	40221 POLICE	16	3	\$229,669	\$292,219	\$292,219	\$292,219	\$44,912
Childcare 40092 PC MARC 9 4 \$8,095 \$8,095 \$8,095	DARE/Drug Education	40222 DRUG EDUCATION	15	3	\$33,053	\$35,060	\$35,060	\$35,060	(\$0)
	Childcare	40092 PC MARC	9	4	\$8,095	\$8,095	\$8,095	\$8,095	

		Score	Q's		Dept Req	RT Rec	CM Rec	Variance
Program	Dept	FY 2023	FY 2023	Current FY	FY 2023	FY 2023	FY 2023	FY 2023
				\$1,513,009	\$1,623,351	\$1,585,226	\$1,586,246	\$48,312
	Community Outrea	ach & Enga	agement					
City Recorder	40021 CITY MANAGER	24	1	\$159,719	\$159,758	\$159,758	\$160,373	\$614
Website	40082 TECHNICAL & CUSTOMER SERVICES	23	1	\$182,949	\$189,766	\$183,939	\$197,904	\$13,965
Elections	40021 CITY MANAGER	22	1	\$20,402	\$20,402	\$20,402	\$20,462	\$60
Elections	40023 ELECTIONS	22	1	\$13,000	\$13,000	\$13,000	\$13,000	
Community Outreach and Citizen E	40011 CITY COUNCIL	22	1	\$196,397	\$196,397	\$196,397	\$196,397	
Community Outreach and Citizen E	40021 CITY MANAGER	22	1	\$325,274	\$325,444	\$325,444	\$326,535	\$1,091
Community Outreach and Citizen E	40100 COMMUNITY ENGAGEMENT	22	1	\$435,710	\$533,186	\$405,584	\$395,584	(\$49,802
Community Outreach and Citizen E	40101 ECONOMY	22	1	\$106,037	\$106,037	\$84,318	\$84,318	(\$21,720
Community Outreach and Citizen E	40137 GRANTS/HISTORICAL SOCIETY	22	1	\$25,000	\$25,000	\$25,000	\$25,000	
Community Outreach and Citizen E	40240 SPEC. SRVC. CONTRT/SISTER CITY ADMINISTR	22	1	\$8,500	\$8,500	\$8,500	\$8,500	
Community Outreach and Citizen E	40981 CONTINGENCY/GENERAL	22	1	\$100,000	\$100,000	\$100,000	\$100,000	
Community Outreach and Citizen E	40986 CONTINGENCY/COUNCIL	22	1	\$50,000	\$50,000	\$50,000	\$50,000	
Policy Creation & Implementation	40011 CITY COUNCIL	20	2	\$191,947	\$191,947	\$191,947	\$191,947	
Policy Creation & Implementation	40021 CITY MANAGER	20	2	\$186,253	\$186,422	\$186,422	\$186,884	\$461
Policy Creation & Implementation	40104 ENVIRONMENTAL SUSTAINABILITY	20	2	\$144,100	\$144,100	\$144,100	\$144,100	
Council & Board Support	40021 CITY MANAGER	20	2	\$175,925	\$176,055	\$176,055	\$176,554	\$499
Council & Board Support	40031 CITY ATTORNEY	20	2	\$379,605	\$379,948	\$379,948	\$380,884	\$936
Circulation Services	40551 LIBRARY	19	2	\$324,980	\$331,160	\$331,160	\$332,378	\$2,398
Technical Services	40551 LIBRARY	19	2	\$330,955	\$355,950	\$355,950	\$357,204	\$2,434
Community Support	40221 POLICE	18	2	\$953,838	\$1,095,990	\$1,066,048	\$1,066,348	\$57,241
Emergency Communications	40100 COMMUNITY ENGAGEMENT	18	2	\$190,113	\$198,030	\$207,493	\$207,493	\$9,463
Strategic Planning	40034 BUDGET, DEBT & GRANTS	17	3	\$36,727	\$38,072	\$38,072	\$38,072	
Reciprocal Borrowing	40551 LIBRARY	17	3	\$25,025	\$27,924	\$27,924	\$27,996	\$72
Records Management	40082 TECHNICAL & CUSTOMER SERVICES	17	3	\$59,484	\$59,501	\$59,501	\$59,681	\$180
Adult Services	40551 LIBRARY	17	3	\$296,995	\$353,210	\$315,085	\$315,841	\$9,036
Legislative Liaison	40021 CITY MANAGER	16	3	\$98,089	\$98,180	\$98,180	\$98,422	\$241
Community Engagement	40551 LIBRARY	15	3	\$210,494	\$223,446	\$214,974	\$216,054	\$5,560
Planning Customer Service	40342 PLANNING DEPT.	15	3	\$174,807	\$295,210	\$265,951	\$267,175	\$5,849
GIS	40082 TECHNICAL & CUSTOMER SERVICES	15	4	\$141,123	\$144,594	\$144,594	\$144,924	\$330
Leadership Park City	40021 CITY MANAGER	12	4	\$68,166	\$68,192	\$68,192	\$68,513	\$320
Leadership Park City	40136 LEADERSHIP	12	4	\$120,070	\$120,070	\$120,070	\$120,070	7-20
	<del> </del>			\$5,731,687	\$6,215,494	\$5,964,011	\$5,978,613	\$39,229
	Wide Variety of Exc	eptional R	ecreation					
Recreation Adult Programs	40092 PC MARC	14	4	\$289,165	\$330,711	\$320,348	\$320,348	\$40,274
Recreation Adult Programs	40098 RECREATION PROGRAMS	14	4	\$466,951	\$520,634	\$507,530	\$507,530	\$34,050

Parks, Turf & Athletic Fields         40096 FIELDS         14         4         \$98,146         \$98,146         \$98,146         \$98,146           Parks, Turf & Athletic Fields         40412 PARKS & CEMETERY         14         4         \$681,187         \$724,224         \$696,158         \$696,158         \$14,970           Park Amenities & Infrastructure         40096 FIELDS         14         4         \$23,161									
Parks, Turf & Athletic Fields         40092 PC MARC         14         4         \$57,288         \$50,888         \$50,888         \$50,688         \$6,800           Parks, Turf & Athletic Fields         40096 FIELDS         14         4         \$98,146         <									
Parks, Turf & Athletic Fields         40095 FIELDS         14         4         598,146         598,147         598,147         598,147         598,147         598,147         598,148         598,148         598,148         598,148         598,148         598,148         598,148         598,148         598,148         598,146         596,148         506,148         20         14	Program	Dept	FY 2023	FY 2023	Current FY	FY 2023	FY 2023		FY 2023
Parks, Turf & Athletic Fields         40412 PARKS & CEMETERY         14         4         5681,187         3724,224         5696,158         596,158         596,158         514,970           Park Amenities & Infrastructure         40036 FIELDS         14         4         523,161         523,107         513,497         513,497         513,497         513,497         513,497         513,497         513,497         513,497         513,497         513,497         513,491         513,491         543,595         543,055	Parks, Turf & Athletic Fields	40092 PC MARC	14	4	\$57,288	\$57,288	\$50,488	\$50,488	(\$6,800)
Park Amenities & Infrastructure         40096 FIELDS         14         4         523,161         \$24,122         \$24,122         \$24,2	Parks, Turf & Athletic Fields	40096 FIELDS	14	4	\$98,146	\$98,146	\$98,146	\$98,146	
Park Amenitles & Infrastructure         4012 PARKS & CEMETERY         14         4         \$132,599         \$15,6903         \$134,097         \$134,097         \$134,097         \$134,097         \$134,097         \$134,097         \$14,500         \$66,502         \$66,602         \$66,602         \$66,502         \$69,902         \$70,002         \$60,002         \$60,002         \$60,002         \$60,002         \$60,002         \$60,002         \$60,002         \$60,002         \$60,002         \$60,002	Parks, Turf & Athletic Fields	40412 PARKS & CEMETERY	14	4	\$681,187	\$724,224	\$696,158	\$696,158	\$14,970
Recreation Youth Programs         40092 PC MARC         14         4         \$321,806         \$320,174         \$302,150         \$302,150         \$304,501         \$56,504           Recreation Youth Programs         40098 RECREATION PROGRAMS         14         4         \$413,921         \$327,625         \$541,521         \$511,501         \$500,820         \$669,528         \$567,186         \$99,927           Tennis Operations         40093 TENNIS         13         4         \$388,633         \$405,458         \$405,458         \$405,458         \$405,458         \$605,588         \$560,582         \$500,505         \$493,055         \$493,055         \$493,055         \$493,055         \$493,055         \$493,055         \$493,055         \$405,458         \$60,588         \$606,458	Park Amenities & Infrastructure	40096 FIELDS	14	4	\$23,161	\$23,161	\$23,161	\$23,161	
Recreation Youth Programs         40098 RECREATION PROGRAMS         14         4         \$41,521         \$67,625         \$14,521         \$16,010           Rec Center Operations         40092 PC MARC         13         4         \$538,633         \$69,528         \$657,186         \$599,927           Tennis Operations         40093 TENNIS         13         4         \$338,633         \$69,548         \$40,548         \$16,825           Tennis Operations         40093 TENNIS         13         4         \$493,655         \$493,055 <t< td=""><td>Park Amenities &amp; Infrastructure</td><td>40412 PARKS &amp; CEMETERY</td><td>14</td><td>4</td><td>\$132,599</td><td>\$156,903</td><td>\$134,097</td><td>\$134,097</td><td>\$1,497</td></t<>	Park Amenities & Infrastructure	40412 PARKS & CEMETERY	14	4	\$132,599	\$156,903	\$134,097	\$134,097	\$1,497
Rec Center Operations   40092 PC MARC   13	Recreation Youth Programs	40092 PC MARC	14	4	\$321,806	\$320,174	\$302,150	\$302,150	(\$4,504)
Tennis Operations	Recreation Youth Programs	40098 RECREATION PROGRAMS	14	4	\$413,921	\$427,625	\$414,521	\$414,521	\$600
Tennis Programs	Rec Center Operations	40092 PC MARC	13	4	\$560,320	\$669,528	\$657,186	\$657,186	\$99,927
Ice Rental         40095 ICE FACILITY         12         4         576,302         \$82,940         \$82,940         \$82,940           Golf Management Operations         40571 GOLF PRO SHOP         11         4         \$407,807         \$396,375         \$396,375         \$395,375         \$75,000           Lee Programs         40095 ICE FACILITY         11         4         \$471,760         \$52,828         \$5	Tennis Operations	40093 TENNIS	13	4	\$388,633	\$405,458	\$405,458	\$405,458	\$16,825
Golf Management Operations   40571 GOLF PRO SHOP   11	Tennis Programs	40093 TENNIS	13	4	\$493,655	\$493,055	\$493,055	\$493,055	\$2,400
Ice Programs         40095 ICE FACILITY         11         4         \$493,142         \$543,798         \$543,298         \$573,758           Golf Shop Programs         40571 GOLF PRO SHOP         11         4         \$71,760         \$52,828         \$523,288         \$523,288         \$52,828         \$55,828         \$50,828         \$52,828         \$55,828         \$55,828         \$50,735           Concessions         40093 TENNIS         11         4         \$485,752         \$512,074         \$506,724         \$506,724         \$5,77,852         \$6,70         \$600         \$600         \$600         \$600         \$600         \$600         \$77,852         \$77,852         \$77,852         \$570         \$600	Ice Rental	40095 ICE FACILITY	12	4	\$76,302	\$82,940	\$82,940	\$82,940	
Golf Shop Programs	Golf Management Operations	40571 GOLF PRO SHOP	11	4	\$407,807	\$396,375	\$396,375	\$396,375	\$7,500
Tennis Tournaments	Ice Programs	40095 ICE FACILITY	11	4	\$493,142	\$544,798	\$543,298	\$543,298	\$7,375
Operations         40095 ICE FACILITY         11         4         \$458,765         \$512,074         \$506,724         \$9,01           Concessions         40571 GOLF PRO SHOP         11         4         \$77,852         \$24,073         \$24,073         \$24,073         \$24,073         \$24,073         \$24,073         \$24,073         \$24,073         \$24,073         \$24,073         \$24,073         \$24,073         \$24,073         \$24,073         \$24,022	Golf Shop Programs	40571 GOLF PRO SHOP	11	4	\$71,760	\$52,828	\$52,828	\$52 <i>,</i> 828	(\$0)
Concessions         40571 GOLF PRO SHOP         11         4         \$77,852         \$77,852         \$77,852         \$(\$0)           Pro Shop         40093 TENNIS         11         4         \$63,750         \$86,250         \$86,250         \$86,250         \$22,500           Marketing         40092 PC MARC         11         4         \$24,073	Tennis Tournaments	40093 TENNIS	11	4	\$45,522	\$45,522	\$45,522	\$45,522	
Pro Shop         40093 TENNIS         11         4         \$63,750         \$86,250         \$86,250         \$22,000           Marketing         40092 PC MARC         11         4         \$24,073 <td>Operations</td> <td>40095 ICE FACILITY</td> <td>11</td> <td>4</td> <td>\$458,765</td> <td>\$512,074</td> <td>\$506,724</td> <td>\$506,724</td> <td>\$9,701</td>	Operations	40095 ICE FACILITY	11	4	\$458,765	\$512,074	\$506,724	\$506,724	\$9,701
Marketing         40092 PC MARC         11         4         \$24,073         \$24,012	Concessions	40571 GOLF PRO SHOP	11	4	\$77,852	\$77,852	\$77,852	\$77,852	(\$0)
Retail Operations         40571 GOLF PRO SHOP         11         4 5250,268         \$262,262         \$262,262         \$261,262         \$31,500           Vibrant Arts & Culture           Arts & Culture         Vibrant Arts & Culture           McPolin Farm         40049 ARTS & CULTURE         14         4 \$148,156         \$148,156	Pro Shop	40093 TENNIS	11	4	\$63,750	\$86,250	\$86,250	\$86,250	\$22,500
St,896,072   \$6,311,881   \$6,180,422   \$6,180,422   \$277,814	Marketing	40092 PC MARC	11	4	\$24,073	\$24,073	\$24,073	\$24,073	
Arts & Culture	Retail Operations	40571 GOLF PRO SHOP	11	4	\$250,268	\$262,262	\$262,262	\$262,262	\$31,500
Arts & Culture         40149 ARTS & CULTURE         14         4         \$148,156					\$5,896,072	\$6,311,881	\$6,180,422	\$6,180,422	\$277,814
McPolin Farm   40094 McPolin BARN   13   4   \$56,658   \$56,658   \$56,658   \$56,658   \$000		Vibra	nt Arts & Cultur	е					
Public Art         40101 ECONOMY         12         4         \$45,196         7,000         \$7,0	Arts & Culture	40149 ARTS & CULTURE	14	4	\$148,156	\$148,156	\$148,156	\$148,156	
Public Art         42182 PUBLIC ART         12         4         \$7,000         \$	McPolin Farm	40094 MCPOLIN BARN	13	4	\$56,658	\$56,658	\$56,658	\$56,658	\$0
Second Services   Storm Water Utility   40455 STORM WATER OPER   26   1   \$1,076,354   \$938,694	Public Art	40101 ECONOMY	12	4		\$45,196			
Core & Essential Services           Storm Water Utility         40455 STORM WATER OPER         26         1         \$1,076,354         \$938,694         \$938,694         \$938,694           Prosecution         40031 CITY ATTORNEY         25         1         \$263,328         \$263,287         \$263,287         \$264,157         \$870           Accounting/Audit/Treasury         40072 FINANCE         24         1         \$375,698         \$398,670         \$398,670         \$398,670         \$8,687           Street Lights & Signs         40421 STREET MAINTENANCE         23         1         \$201,556         \$191,417         \$191,417         \$192,173         \$756           Street Lights & Signs         40423 STREET LIGHTS/SIGN         23         1         \$148,800         \$191,800         \$191,800         \$15,000           Budget Preparation, Coordination, 40034 BUDGET, DEBT & GRANTS         23         1         \$257,816         \$260,505         \$260,505         \$260,505           Budget Preparation, Coordination, 40072 FINANCE         23         1         \$12,622         \$13,123         \$13,123         \$13,123         \$265           Debt Management         40034 BUDGET, DEBT & GRANTS         22         1         \$66,765         \$66,765         \$66,765	Public Art	42182 PUBLIC ART	12	4	\$7,000	\$7,000	\$7,000	\$7,000	
Storm Water Utility         40455 STORM WATER OPER         26         1         \$1,076,354         \$938,694         \$938,694         \$938,694           Prosecution         40031 CITY ATTORNEY         25         1         \$263,328         \$263,287         \$264,157         \$870           Accounting/Audit/Treasury         40072 FINANCE         24         1         \$375,698         \$398,670         \$398,670         \$398,670         \$8,687           Street Lights & Signs         40421 STREET MAINTENANCE         23         1         \$201,556         \$191,417         \$191,417         \$192,173         \$756           Street Lights & Signs         40423 STREET LIGHTS/SIGN         23         1         \$148,800         \$191,800         \$191,800         \$15,000           Budget Preparation, Coordination, : 40034 BUDGET, DEBT & GRANTS         23         1         \$257,816         \$260,505         \$260,505         \$260,505           Budget Preparation, Coordination, : 40072 FINANCE         23         1         \$12,622         \$13,123         \$13,123         \$13,123         \$265           Debt Management         40034 BUDGET, DEBT & GRANTS         22         1         \$66,765         \$66,765         \$66,765         \$66,765					\$211,814	\$257,010	\$211,814	\$211,814	\$0
Prosecution       40031 CITY ATTORNEY       25       1       \$263,328       \$263,287       \$263,287       \$264,157       \$870         Accounting/Audit/Treasury       40072 FINANCE       24       1       \$375,698       \$398,670       \$398,670       \$398,670       \$8,687         Street Lights & Signs       40421 STREET MAINTENANCE       23       1       \$201,556       \$191,417       \$191,417       \$192,173       \$756         Street Lights & Signs       40423 STREET LIGHTS/SIGN       23       1       \$148,800       \$191,800       \$191,800       \$191,800       \$15,000         Budget Preparation, Coordination, : 40034 BUDGET, DEBT & GRANTS       23       1       \$257,816       \$260,505       \$260,505       \$260,505         Budget Preparation, Coordination, : 40072 FINANCE       23       1       \$12,622       \$13,123       \$13,123       \$13,123       \$265         Debt Management       40034 BUDGET, DEBT & GRANTS       22       1       \$66,765       \$66,765       \$66,765       \$66,765		Core &	<b>Essential Service</b>	es					
Accounting/Audit/Treasury       40072 FINANCE       24       1       \$375,698       \$398,670       \$398,670       \$398,670       \$8,687         Street Lights & Signs       40421 STREET MAINTENANCE       23       1       \$201,556       \$191,417       \$191,417       \$192,173       \$756         Street Lights & Signs       40423 STREET LIGHTS/SIGN       23       1       \$148,800       \$191,800       \$191,800       \$191,800       \$191,800       \$15,000         Budget Preparation, Coordination, 40034 BUDGET, DEBT & GRANTS       23       1       \$257,816       \$260,505       \$260,505       \$260,505         Budget Preparation, Coordination, 40072 FINANCE       23       1       \$12,622       \$13,123       \$13,123       \$13,123       \$265         Debt Management       40034 BUDGET, DEBT & GRANTS       22       1       \$66,765       \$66,765       \$66,765       \$66,765	Storm Water Utility	40455 STORM WATER OPER	26	1	\$1,076,354	\$938,694	\$938,694	\$938,694	
Street Lights & Signs       40421 STREET MAINTENANCE       23       1       \$201,556       \$191,417       \$191,417       \$192,173       \$756         Street Lights & Signs       40423 STREET LIGHTS/SIGN       23       1       \$148,800       \$191,800       \$191,800       \$191,800       \$15,000         Budget Preparation, Coordination, : 40034 BUDGET, DEBT & GRANTS       23       1       \$257,816       \$260,505       \$260,505       \$260,505         Budget Preparation, Coordination, : 40072 FINANCE       23       1       \$12,622       \$13,123       \$13,123       \$265         Debt Management       40034 BUDGET, DEBT & GRANTS       22       1       \$66,765       \$66,765       \$66,765	Prosecution	40031 CITY ATTORNEY	25	1	\$263,328	\$263,287	\$263,287	\$264,157	\$870
Street Lights & Signs       40423 STREET LIGHTS/SIGN       23       1       \$148,800       \$191,800       \$191,800       \$191,800       \$191,800       \$15,000         Budget Preparation, Coordination, 40034 BUDGET, DEBT & GRANTS       23       1       \$257,816       \$260,505       <	Accounting/Audit/Treasury	40072 FINANCE	24	1	\$375,698	\$398,670	\$398,670	\$398,670	\$8,687
Budget Preparation, Coordination, : 40034 BUDGET, DEBT & GRANTS       23       1       \$257,816       \$260,505       \$260,505       \$260,505         Budget Preparation, Coordination, : 40072 FINANCE       23       1       \$12,622       \$13,123       \$13,123       \$265         Debt Management       40034 BUDGET, DEBT & GRANTS       22       1       \$66,765       \$66,765       \$66,765       \$66,765	Street Lights & Signs	40421 STREET MAINTENANCE	23	1	\$201,556	\$191,417	\$191,417	\$192,173	\$756
Budget Preparation, Coordination, 40072 FINANCE       23       1       \$12,622       \$13,123       \$13,123       \$265         Debt Management       40034 BUDGET, DEBT & GRANTS       22       1       \$66,765       \$66,765       \$66,765       \$66,765	Street Lights & Signs	40423 STREET LIGHTS/SIGN	23	1	\$148,800	\$191,800	\$191,800	\$191,800	\$15,000
Debt Management 40034 BUDGET, DEBT & GRANTS 22 1 \$66,765 \$66,765 \$66,765	Budget Preparation, Coordination	, ; 40034 BUDGET, DEBT & GRANTS	23	1	\$257,816	\$260,505	\$260,505	\$260,505	
	Budget Preparation, Coordination	, i 40072 FINANCE	23	1	\$12,622	\$13,123	\$13,123	\$13,123	\$265
	Debt Management	40034 BUDGET, DEBT & GRANTS	22	1	\$66,765	\$66,765	\$66,765	\$66,765	
	Business Licenses	40072 FINANCE	22	1	\$224,717	\$247,109	\$247,109	\$247,109	\$5,010

		Score	Q's		Dept Req	RT Rec	CM Rec	Variance
Program	Dept	FY 2023	FY 2023	Current FY	FY 2023	FY 2023	FY 2023	FY 2023
Financial Services	40072 FINANCE	21	2	\$382,891	\$439,841	\$439,841	\$439,841	\$13,038
Capital Budgeting	40034 BUDGET, DEBT & GRANTS	21	2	\$94,614	\$94,883	\$94,883	\$94,883	(\$0)
<b>Engineering Project Management</b>	40313 ENGINEERING	21	2	\$600,556	\$671,486	\$648,901	\$626,943	\$13,206
Revenue/Resource Management	40034 BUDGET, DEBT & GRANTS	20	2	\$43,912	\$44,449	\$44,449	\$44,449	
Winter Snow Operations	40421 STREET MAINTENANCE	20	2	\$1,349,659	\$1,291,000	\$1,291,000	\$1,295,668	\$4,668
Winter Snow Operations	40985 CONTINGENCY/SNOW REMOVAL	20	2	\$50,000	\$50,000	\$50,000	\$50,000	
Fleet Management & Maintenance	e 40471 FLEET SERVICES DEPT	20	2	\$2,871,171	\$2,934,519	\$2,932,619	\$2,932,619	(\$1,900)
Clean-up and Storm Drain	40421 STREET MAINTENANCE	20	2	\$285,086	\$273,307	\$273,307	\$274,180	\$873
General Legal Support	40031 CITY ATTORNEY	20	2	\$249,155	\$249,370	\$249,370	\$250,012	\$642
Litigation	40031 CITY ATTORNEY	20	2	\$161,117	\$161,219	\$161,219	\$161,693	\$474
Janitorial Services	40091 BLDG MAINT ADM	20	2	\$582,200	\$697,023	\$697,023	\$697,053	\$33,334
Risk Management	40031 CITY ATTORNEY	19	2	\$69,679	\$69,707	\$69,707	\$69,917	\$210
Risk Management	40132 SELF INS & SEC BOND	19	2	\$1,078,500	\$1,181,176	\$1,181,176	\$1,181,176	
Risk Management	40139 WORKERS COMP	19	2	\$275,000	\$280,952	\$280,952	\$280,952	
Street & Sidewalk Maintenance	40421 STREET MAINTENANCE	19	2	\$650,909	\$640,744	\$640,744	\$642,502	\$9,758
Employment Review	40031 CITY ATTORNEY	19	2	\$78,164	\$78,210	\$78,210	\$78,432	\$222
Parks & Sidewalk Snow Removal	40096 FIELDS	19	2	\$98,475	\$98,475	\$98,475	\$98,475	(\$0)
Parks & Sidewalk Snow Removal	40412 PARKS & CEMETERY	19	2	\$592,115	\$641,548	\$609,096	\$609,096	\$16,977
IT Utilities	40082 TECHNICAL & CUSTOMER SERVICES	18	2	\$127,758	\$127,764	\$127,764	\$127,914	\$150
<b>Building Repairs and Maintenance</b>	40091 BLDG MAINT ADM	18	2	\$611,301	\$756,630	\$693,630	\$756,690	\$142,989
<b>Building Repairs and Maintenance</b>	42190 MARSAC-SWEDE CONDO HOA	18	2	\$13,000	\$13,000	\$13,000	\$13,000	
Contracts/Grants	40031 CITY ATTORNEY	17	3	\$78,296	\$78,342	\$78,342	\$78,564	\$222
Analysis Resource	40034 BUDGET, DEBT & GRANTS	17	3	\$55,201	\$56,277	\$56,277	\$56,277	(\$0)
Grant Administration	40034 BUDGET, DEBT & GRANTS	16	3	\$13,871	\$13,871	\$13,871	\$13,871	(\$0)
Support/Help Desk	40082 TECHNICAL & CUSTOMER SERVICES	16	3	\$519,902	\$582,709	\$559,998	\$673,091	\$140,658
Utilities	40091 BLDG MAINT ADM	15	3	\$182,805	\$182,865	\$182,865	\$182,880	\$15
Swede Alley Parking Structure	40424 SWEDE ALLEY PARKING STRUCT.	14	4	\$45,600	\$45,600	\$45,600	\$45,600	
Golf Maintenance	40564 GOLF MAINTENANCE	14	4	\$769,933	\$721,026	\$721,026	\$721,026	\$16,500
Cemetery	40092 PC MARC	13	4	\$21,657	\$23,657	\$23,657	\$23,657	\$2,000
Cemetery	40412 PARKS & CEMETERY	13	4	\$97,720	\$97,720	\$97,720	\$97,720	\$0
Trash Clean-Up	40096 FIELDS	12	4	\$27,272	\$27,272	\$27,272	\$27,272	\$0
Trash Clean-Up	40412 PARKS & CEMETERY	12	4	\$135,546	\$139,850	\$137,044	\$137,044	\$1,497
				\$14,840,718	\$15,335,860	\$15,190,406	\$15,355,491	\$426,119

#### **CAPITAL PROJECTS SUMMARY**

**CP0001 Plannng/Capital Analysis** 

	Priority	Manager	Available Balance	YTD Expense	Encumbrances	Council Goal
CP0001	Recommended	Briggs	53,177			Engaged & Effective Government & Citizenry

Description Comments

Not rec due to other funding.

**Future Funding** Adjust Total Adjust Total Adjust Total Adjust Total Adjust Total Adjust Total FY 2022 FY 2022 FY 2023 FY 2023 FY 2024 FY 2024 FY 2025 FY 2025 FY 2026 FY 2026 FY 2027 FY 2027

031400 CIP FUND \* IMP FEE-OPEN SPACE

031401 CIP FUND \* IMP FEE-PUBLIC SAFETY

031402 CIP FUND \* IMP FEE-STREETS

031460 CIP Fund \* IMPACT FEES

031475 CIP FUND \* TRANSFER FROM GENERAL FUND

TOTAL 15,000 15,000

15,000

15,000

**CP0002 Information System Enhancement/Upgrades** 

	Priority	Manager	Available Balance	YTD Expense	Encumbrances	Council Goal
CP0002	Recommended	Robertson	2,578			Engaged & Effective Government & Citizenry

Description Comments

Future Funding	Adjust	Total										
	FY 2022	FY 2022	FY 2023	FY 2023	FY 2024	FY 2024	FY 2025	FY 2025	FY 2026	FY 2026	FY 2027	FY 2027
031467 CIP Fund * OTHER MISCELLANEOUS 031475 CIP FUND * TRANSFER FROM GENERAL FUND			120,000	120,000	120,000	120,000						

038453 EQUIP RPLCMNT FUND \* COMPUTER REPAIR

051481 Water Fund \* WATER SERVICE FEES

057471 TRANSIT FUND \* RESORT TAX - TRANS

TOTAL 110 110 120,000 120,000 120,000 120,000

110

110

#### **CP0003 Old Town Stairs**

	Priority	Manager	Available Balance	YTD Expense	Encumbrances	Council Goal
CP0003	Recommended	Twombly	570,593	13,660		Inclusive & Healthy Community

Description Comments

**Future Funding** Adjust Adjust Adjust Adjust Adjust Adjust Total Total Total Total Total Total FY 2022 FY 2022 FY 2023 FY 2023 FY 2024 FY 2024 FY 2025 FY 2025 FY 2026 FY 2026 FY 2027 FY 2027 031475 CIP FUND \* TRANSFER FROM GENERAL FUND 21,276 033477 LOWER PARK RDA \* TRANSFER FROM DEBT 150,000 150,000 300,000 300,000 SERVICE 034468 MAIN ST RDA \* CONT TO RDA DEBT 034477 MAIN ST RDA \* TRANSFER FROM DEBT SERVICE TOTAL 300,000 300,000 171,276 150,000

#### **CP0005 City Park Improvements**

	Priority	Manager	Available Balance	YTD Expense	Encumbrances	Council Goal
CP0005	Recommended	Fisher	875,507	26,218		Preserving & Enhancing the Natural Environment

Description Comments

Future Funding	Adjust	Total										
	FY 2022	FY 2022	FY 2023	FY 2023	FY 2024	FY 2024	FY 2025	FY 2025	FY 2026	FY 2026	FY 2027	FY 2027
031400 CIP FUND * IMP FEE-OPEN SPACE	-9,765	-9,765		-50,000								
031402 CIP FUND * IMP FEE-STREETS												
031451 CIP Fund * BOND PROCEEDS												
031460 CIP Fund * IMPACT FEES												
031466 CIP Fund * OTHER CONTRIBUTIONS												
031469 CIP FUND * RAP TAX												
031477 CIP FUND * TRANSFER FROM DEBT SERVICE												
031478 CIP Fund * TRANSFER FROM CIP												
031485 CIP FUND * SALES TAX DEBT SERVICE - 2005B												
033450 Lower Park RDA * BEGINNING BALANCE												
033468 LOWER PARK RDA * CONT TO RDA DEBT		100,000		100,000		100,000						

Future Funding	Adjust FY 2022	Total FY 2022	Adjust FY 2023	Total FY 2023	Adjust FY 2024	Total FY 2024	Adjust FY 2025	Total FY 2025	Adjust FY 2026	Total FY 2026	Adjust FY 2027	Total FY 2027
033477 LOWER PARK RDA * TRANSFER FROM DEBT SERVICE 035477 MBA * TRANSFER FROM DEBT SERVICE												
TOTAL	-9,765	90,235		50,000		100,000						

## **CP0006 Pavement Management Implementation**

	Priority	Manager	Available Balance	YTD Expense	Encumbrances	Council Goal
CP0006	Recommended	Dayley	882,114	688,858		Thriving Mountain Town

Description Comments

Future Funding	Adjust FY 2022	Total FY 2022	Adjust FY 2023	Total FY 2023	Adjust FY 2024	Total FY 2024	Adjust FY 2025	Total FY 2025	Adjust FY 2026	Total FY 2026	Adjust FY 2027	Total FY 2027
031452 CIP Fund * CLASS "C" ROAD		410,000		410,000		410,000		410,000		410,000	410,000	410,000
031454 CIP Fund * DONATIONS												
031475 CIP FUND * TRANSFER FROM GENERAL FUND		630,000		630,000		630,000		630,000		700,000	800,000	800,000
034450 Main St RDA * BEGINNING BALANCE						1						
TOTAL		1,040,000		1,040,000		1,040,000		1,040,000		1,110,000	1,210,000	1,210,000

#### **CP0007 Tunnel Maintenance**

	Priority	Manager	Available Balance	YTD Expense	Encumbrances	Council Goal
CP0007	Recommended	McAffee	2,239,816	837,757		Preserving & Enhancing the Natural Environment

Description Comments

Future Funding	Adjust	Total	Adjust	Total	Adjust	Total	Adjust	Total	Adjust	Total	Adjust	Total
	FY 2022	FY 2022	FY 2023	FY 2023	FY 2024	FY 2024	FY 2025	FY 2025	FY 2026	FY 2026	FY 2027	FY 2027
051451 Water Fund * BOND PROCEEDS												
051481 Water Fund * WATER SERVICE FEES	-3,389,402	-3,114,652	2,500,000	2,781,619		292,884		304,599		319,829	332,622	332,622
051543 WATER FUND * 2020 WATER REVENUE BONDS	3,389,402	3,389,402										
TOTAL		274,750	2,500,000	2,781,619		292,884		304,599		319,829	332,622	332,622

**CP0009 Transit Rolling Stock Replacement** 

	Priority	Manager	Available Balar	nce YT	D Expense	Encu	mbrances				Council Goal			
CP0009	Recommended	Fjelsted	12,212,802		7,244	1,8	844,748	Thriving	Mountain To	wn				
			Des	cription								Comme	nts	
	Future Funding			Total	Adjust	Total	Adjust	Total	Adjust	Total	Adjust	Total	Adjust	Total
			FY 2022	FY 2022	FY 2023	FY 2023	FY 2024	FY 2024	FY 2025	FY 2025	FY 2026	FY 2026	FY 2027	FY 2027
057450 Tra	ansit Fund $*$ BEGINNIN	ig Balance												
057458 Tra	057458 Transit Fund * FEDERAL GRANTS			14,918,10 9										
057479 Tra	57479 Transit Fund * TRANSIT SALES TAX			1,919,755										
057482 Tra	057482 Transit Fund * REGIONAL TRANSIT REVENUE													
TOTAL	OTAL			16,837,86										

**CP0010 Water Department Service Equipment** 

	Priority	Manager A	Available Bala	nce Y	D Expense	Encur	mbrances				Council Go	al		
CP0010	Recommended	McAffee	47,227		67,062	4	3,357	Preservin	g & Enhanci	ng the Natu	ral Environm	nent		
			De	scription								Commer	nts	
	Future Fund	ding	Adjust	Total	Adjust	Total	Adjust	Total	Adjust	Total	Adjust	Total	Adjust	Total
			FY 2022	FY 2022	FY 2023	FY 2023	FY 2024	FY 2024	FY 2025	FY 2025	FY 2026	FY 2026	FY 2027	FY 2027
051451 Wa	ter Fund * BOND PROC	CEEDS												
051481 Wa	iter Fund * WATER SER		80,000	120,000	200,000	50,000	133,200	50,000	136,528	50,000	139,989	146,000	146,000	
051543 WA	ater fund * 2020 wa													
TOTAL				80,000	120,000	200,000	50,000	133,200	50,000	136,528	50,000	139,989	146,000	146,000

**CP0013 Affordable Housing Program** 

	Priority	Manager	Available Balance	YTD Expense	Encumbrances	Council Goal
CP0013	Recommended	Glidden	-156,089	52,500		Inclusive & Healthy Community

Description Comments

Future Funding	Adjust	Total	Adiust	Total	Adiust	Total	Adiust	Total	Adjust	Total	Adjust	Total	ĺ
	FY 2022	FY 2022	- 3		- 3		- 3		,		,		
			2023										ı

031457 CIP Fund \* FEDERAL CDBG GRANT

031462 CIP Fund \* INTEREST EARNINGS

031467 CIP Fund \* OTHER MISCELLANEOUS

031473 CIP Fund \* SALE OF ASSETS

031478 CIP Fund \* TRANSFER FROM CIP

031486 CIP FUND \* FEE IN LIEU

031539 CIP FUND \* 2019 SALES TAX BONDS

11,196,029 11,196,029

033450 Lower Park RDA \* BEGINNING BALANCE

033467 Lower Park RDA \* OTHER MISCELLANEOUS

033468 LOWER PARK RDA \* CONT TO RDA DEBT

033473 Lower Park RDA \* SALE OF ASSETS

033477 LOWER PARK RDA \* TRANSFER FROM DEBT

SERVICE

035465 MBA \* LOAN PROCEEDS

036450 PC HOUSING AUTH \* BEGINNING BALANCE

TOTAL 11,196,029 11,196,029

**CP0017 ADA Implementation** 

	Priority	Manager	Available Balance	YTD Expense	Encumbrances	Council Goal
CP0017	Recommended	Robertson 1	85 523			Engaged & Effective Government & Citizenry

Description Comments

Future Funding	Adjust FY 2022	Total FY 2022	Adjust FY 2023	Total FY 2023	Adjust FY 2024	Total FY 2024	Adjust FY 2025	Total FY 2025	Adjust FY 2026	Total FY 2026	Adjust FY 2027	Total FY 2027
031467 CIP Fund * OTHER MISCELLANEOUS	-1,955	-1,955										
031475 CIP FUND * TRANSFER FROM GENERAL FUND	-78,568	-78,568	-5,000		-5,000							
TOTAL	-80,523	-80,523	-5,000		-5,000							

## **CP0019 Library Development & Donations**

	Priority	Manager	Available Bala	nce YT	D Expense	Encu	mbrances				Council Go	oal		
CP0019	Recommended	Juarez	-5,657		13,582		28	Inclusive	& Healthy 0	Community				
			Des	cription								Comme	nts	
	Future Fund	ding	Adjust	Total	Adjust	Total	Adjust	Total	Adjust	Total	Adjust	Total	Adjust	Total
			FY 2022	FY 2022	FY 2023	FY 2023	FY 2024	FY 2024	FY 2025	FY 2025	FY 2026	FY 2026	FY 2027	FY 2027
031458 CII	P Fund * FEDERAL GRAI	NTS												
031463 CII	P FUND * LIBRARY UNS	SERV												
031464 CII	P FUND * LIBRARY FUN	DRAISERS												
031466 CII	Fund * OTHER CONTR	RIBUTIONS												
031474 CII	P Fund * STATE CONTR	IBUTION	11,518	11,518										

11,518

#### CP0020 City-wide Signs Phase I

TOTAL

	Priority	Manager	Available Bala	nce YT	D Expense	Encu	mbrances				Council Go	oal		
CP0020	Recommended	Weidenhamer	59,601		8,068			Thriving	Mountain To	own				
			Des	cription								Comme	nts	
	Future Fund	ding	Adjust FY 2022	Total FY 2022	Adjust FY 2023	Total FY 2023	Adjust FY 2024	Total FY 2024	Adjust FY 2025	Total FY 2025	Adjust FY 2026	Total FY 2026	Adjust FY 2027	Total FY 2027
033468 LOV 034468 MA	PFUND * TRANSFER FF WER PARK RDA * CON' IN ST RDA * CONT TO Insit Fund * TRANSIT S	t to rda debt Rda debt		40,513										
TOTAL				40,513										

**CP0025 Bus Shelters Design and Capital Improve** 

	Priority	Manager	Available Balance	YTD Expense	Encumbrances	Council Goal
CP0025	Recommended	Collins	167,053			Thriving Mountain Town

	Des	cription								Comme	nts	
Future Funding	Adjust FY 2022	Total FY 2022	Adjust FY 2023	Total FY 2023	Adjust FY 2024	Total FY 2024	Adjust FY 2025	Total FY 2025	Adjust FY 2026	Total FY 2026	Adjust FY 2027	Total FY 2027
031451 CIP Fund * BOND PROCEEDS 031482 CIP FUND * REGIONAL TRANSIT REVENUE 057450 Transit Fund * BEGINNING BALANCE 057455 TRANSIT FUND * DOT	1	1										
057458 Transit Fund * FEDERAL GRANTS 057475 TRANSIT FUND * TRANSFER FROM GENERAL FUND					625,959	625,959	705,987	705,987				
057479 Transit Fund * TRANSIT SALES TAX 057482 Transit Fund * REGIONAL TRANSIT REVENUE	-1,052	17,053 -1,052			625,959	625,959	705,987	705,987				
057483 TRANSIT FUND * THIRD QUARTER COUNTY TAX TOTAL	-48,948 -49,999	101,052 117,054			1,251,918	1,251,918	1,411,974	1,411,974				

**CP0028 5 Year CIP Funding** 

	Priority	Manager	Available Balance	YTD Expense	Encumbrances	Council Goal
CP0028	Recommended	Briggs	5,073,395			Engaged & Effective Government & Citizenry

Description Comments

Future Funding	Adjust	Total										
	FY 2022	FY 2022	FY 2023	FY 2023	FY 2024	FY 2024	FY 2025	FY 2025	FY 2026	FY 2026	FY 2027	FY 2027

031450 CIP Fund \* BEGINNING BALANCE

031467 CIP Fund \* OTHER MISCELLANEOUS

031473 CIP Fund \* SALE OF ASSETS

031475 CIP FUND \* TRANSFER FROM GENERAL FUND

033451 Lower Park RDA \* BOND PROCEEDS

033468 LOWER PARK RDA \* CONT TO RDA DEBT

Future Funding	Adjust	Total										
	FY 2022	FY 2022	FY 2023	FY 2023	FY 2024	FY 2024	FY 2025	FY 2025	FY 2026	FY 2026	FY 2027	FY 2027

034468 MAIN ST RDA \* CONT TO RDA DEBT

034477 MAIN ST RDA \* TRANSFER FROM DEBT SERVICE

038453 EQUIP RPLCMNT FUND \* COMPUTER REPAIR

051481 Water Fund \* WATER SERVICE FEES

057467 Transit Fund \* OTHER MISCELLANEOUS

057471 TRANSIT FUND \* RESORT TAX - TRANS

057479 Transit Fund \* TRANSIT SALES TAX

TOTAL

**CP0036 Traffic Calming** 

	Priority	Manager	Available Balance	YTD Expense	Encumbrances	Council Goal
CP0036	Recommended	Robertson, J.	83,148	31,503		Thriving Mountain Town

**Future Funding** Adjust Adjust Adjust Adjust Adjust Adjust Total Total Total Total Total Total FY 2022 FY 2022 FY 2023 FY 2023 FY 2024 FY 2024 FY 2025 FY 2025 FY 2026 FY 2026 FY 2027 FY 2027

150,000

10,000

Comments

031450 CIP Fund \* BEGINNING BALANCE

031473 CIP Fund \* SALE OF ASSETS

031475 CIP FUND \* TRANSFER FROM GENERAL FUND

033468 LOWER PARK RDA \* CONT TO RDA DEBT

033470 Lower Park RDA \* RENTAL INCOME

TOTAL 20,000 140,000 150,000 10,000

140,000

20,000

Description

**CP0040 Water Dept Infrastructure Improvement** 

	Priority	Manager	Available Balance	YTD Expense	Encumbrances	Council Goal
CP0040	Recommended	McAffee	863,780	542,677		Preserving & Enhancing the Natural Environment

Description Comments

Future Funding	Adjust	Total										
	FY 2022	FY 2022	FY 2023	FY 2023	FY 2024	FY 2024	FY 2025	FY 2025	FY 2026	FY 2026	FY 2027	FY 2027

051451 Water Fund \* BOND PROCEEDS

Future Funding	Adjust	Total	Adjust	Total	Adjust	Total	Adjust	Total	Adjust	Total	Adjust	Total
	FY 2022	FY 2022	FY 2023	FY 2023	FY 2024	FY 2024	FY 2025	FY 2025	FY 2026	FY 2026	FY 2027	FY 2027
051481 Water Fund * WATER SERVICE FEES		2,395,250	-3,954,863	-500,000	-3,496,538			1,776,879		1,183,223	2,000,000	2,000,000
051525 WATER FUND * 2012B WATER REVENUE & REFUNDING BONDS	1,641	1,641										
051526 WATER FUND * 2014 WATER REVENUE BONDS												
051527 WATER FUND * 2015 WATER REVENUE BOND												
051543 WATER FUND * 2020 WATER REVENUE BONDS												
051544 WATER FUND * 2021 WATER REVENUE BONDS			3,954,863	3,954,863	3,496,538	3,496,538						
TOTAL	1,641	2,396,891		3,454,863		3,496,538		1,776,879		1,183,223	2,000,000	2,000,000

# **CP0041 Trails Master Plan Implementation**

SERVICE TOTAL

	Priority	Manager	Available Bala	nce YT	D Expense	Encu	umbrances Council Goal Preserving & Enhancing the Natural Environment								
CP0041	Recommended	Twombly	48,775		23,683			Preservir	ng & Enhanc	ing the Natu	ıral Environr	nent			
			Des	cription								Comments			
	Future Fun	ding	Adjust	Total	Adjust	Total	Adjust	Total	Adjust	Total	Adjust	Total	Adjust	Total	
			FY 2022	FY 2022	FY 2023	FY 2023	FY 2024	FY 2024	FY 2025	FY 2025	FY 2026	FY 2026	FY 2027	FY 2027	
031451 CIF	P FUND * IMP FEE-OPE P Fund * BOND PROCEI P Fund * OTHER MISCE	EDS	72,691	92,691		20,000		20,000							
	P FUND * RAP TAX P Fund * STATE CONTR	IBUTION	520,911	520,911											
031487 CIF 033450 Lov 033467 Lov	031475 CIP FUND * TRANSFER FROM GENERAL FUND 031487 CIP FUND * RESTAURANT TAX 033450 Lower Park RDA * BEGINNING BALANCE 033467 Lower Park RDA * OTHER MISCELLANEOUS 033477 LOWER PARK RDA * TRANSFER FROM DEBT			295,000		50,000		50,000							

70,000

70,000

593,602 908,602

**CP0046 Golf Course Improvements** 

055469 GOLF FUND \* RAP TAX

TOTAL

055487 GOLF FUND \* RESTAURANT TAX

	Priority	Manager	Available Bala	alance YTD Expense Encumbrances Council Goal										
CP0046	Recommended	Fonnesbeck	5,910					Thriving	Mountain To	own				
			Comments											
	Future Fund	ing	Adjust	Total	Adjust	Total	Adjust	Total	Adjust	Total	Adjust	Total	Adjust	Total
			FY 2022	FY 2022	FY 2023	FY 2023	FY 2024	FY 2024	FY 2025	FY 2025	FY 2026	FY 2026	FY 2027	FY 2027
055459 Go	If Fund * FEDERAL GRAN If Fund * GOLF FEES If Fund * OTHER MISCEL	12,000		12,000		12,000		12,000						

**CP0074 Equipment Replacement - Rolling Stock** 

	Priority	Manager	Available Bala	vailable Balance YTD Expense Encumbrances							Council Goal			
CP0074	Recommended	Dayley	1,064,995		968,519	1,1	10,795	Engaged	& Effective	Government	& Citizenry			
			Des	cription								Commer	nts	
	Future Fun	ding	Adjust	Total	Adjust	Total	Adjust	Total	Adjust	Total	Adjust	Total	Adjust	Total
			FY 2022	FY 2022	FY 2023	FY 2023	FY 2024	FY 2024	FY 2025	FY 2025	FY 2026	FY 2026	FY 2027	FY 2027
	UIP RPLCMNT FUND *	TRANSFER FROM		1,250,000	50,000	1,350,000	50,000	1,500,000	100,000	1,550,000	150,000	1,650,000	1,650,000	1,650,000
GENERAL F	UND - EQUIPMENT													
	ORM WATER FUND $*$ S	STORM WATER SERV	ICE											
FEE														
TOTAL				1,250,000	50,000	1,350,000	50,000	1,500,000	100,000	1,550,000	150,000	1,650,000	1,650,000	1,650,000

**CP0075 Equipment Replacement - Computer** 

	Priority	Manager	Available Balance	YTD Expense	Encumbrances	Council Goal
CP0075	Recommended	Robertson	134,492	647,279	63,652	Engaged & Effective Government & Citizenry

Description Comments

Future Funding	Adjust FY 2022	Total FY 2022	Adjust FY 2023	Total FY 2023	Adjust FY 2024	Total FY 2024	Adjust FY 2025	Total FY 2025	Adjust FY 2026	Total FY 2026	Adjust FY 2027	Total FY 2027
038476 EQUIP RPLCMNT FUND * TRANSFER FROM GENERAL FUND - EQUIPMENT		320,600	25,000	471,062	25,000	345,600	25,000	25,000	25,000	25,000		
051481 Water Fund * WATER SERVICE FEES 052530 STORM WATER FUND * STORM WATER SERVICE FEE		21,232	117,000	138,232	117,000	138,232	117,000	117,000	117,000	117,000		
055459 Golf Fund * GOLF FEES		2,560		2,560		2,560						
057479 Transit Fund * TRANSIT SALES TAX		16,172		16,172		16,172						
TOTAL		360,564	142,000	628,026	142,000	502,564	142,000	142,000	142,000	142,000		

**CP0081 OTIS Water Pipeline Replacement** 

	Priority	Manager	Available Balance	YTD Expense	Encumbrances	Council Goal
CP0081	Recommended	McAffee	300,000			Preserving & Enhancing the Natural Environment

Description Comments

Future Funding	Adjust	Total										
	FY 2022	FY 2022	FY 2023	FY 2023	FY 2024	FY 2024	FY 2025	FY 2025	FY 2026	FY 2026	FY 2027	FY 2027

051481 Water Fund \* WATER SERVICE FEES

051525 WATER FUND \* 2012B WATER REVENUE &

REFUNDING BONDS

051526 WATER FUND \* 2014 WATER REVENUE BONDS

051527 WATER FUND \* 2015 WATER REVENUE BOND

TOTAL

#### CP0089 Public Art

	Priority	Manager	Available Balance	YTD Expense	Encumbrances	Council Goal
CP0089	Recommended	Everitt	289,768	5,000		Inclusive & Healthy Community

Description Comments

Future Funding	Adjust	Total										
	FY 2022	FY 2022	FY 2023	FY 2023	FY 2024	FY 2024	FY 2025	FY 2025	FY 2026	FY 2026	FY 2027	FY 2027

40,000

40,000

50,000

031450 CIP Fund \* BEGINNING BALANCE

031475 CIP FUND \* TRANSFER FROM GENERAL FUND

031487 CIP FUND \* RESTAURANT TAX

033450 Lower Park RDA \* BEGINNING BALANCE

TOTAL 50,000 40,000 40,000

## **CP0090 Friends of the Farm**

	Priority	Manager	Available Balance	YTD Expense	Encumbrances	Council Goal
CP0090	Recommended	Stockdale	21,895			Inclusive & Healthy Community

Description

Future Funding	Adjust	Total										
	FY 2022	FY 2022	FY 2023	FY 2023	FY 2024	FY 2024	FY 2025	FY 2025	FY 2026	FY 2026	FY 2027	FY 2027

031466 CIP Fund \* OTHER CONTRIBUTIONS 031487 CIP FUND \* RESTAURANT TAX

TOTAL

**CP0091 Golf Maintenance Equipment Replacement** 

	Priority	Manager	Available Bala	vailable Balance YTD Expense		Encu	mbrances				Council Go	oal		
CP0091	Recommended		Thriving Mountain Town											
			Des								Comme	nts		
	Future Fund	ding	Adjust FY 2022	Total FY 2022	Adjust FY 2023	Total FY 2023	Adjust FY 2024	Total FY 2024	Adjust FY 2025	Total FY 2025	Adjust FY 2026	Total FY 2026	Adjust FY 2027	Total FY 2027
055469 GO	If Fund * GOLF FEES )LF FUND * RAP TAX )LF FUND * RESTAURAN	NT TAX		98,000		98,000		98,000		98,000				
TOTAL			98,000		98,000		98,000		98,000					

**CP0092 Open Space Improvements** 

	Priority	Manager A	vailable Balance YTD Expense					Council Goal						
CP0092	Recommended	Deters	99,779 257,532			1,200	Preservin	g & Enhanc	ing the Natu	ıral Environr	nent			
			Des	cription								Comme	nts	
	Future Fund	ding	Adjust	Total	Adjust	Total	Adjust	Total	Adjust	Total	Adjust	Total	Adjust	Total
			FY 2022	FY 2022	FY 2023	FY 2023	FY 2024	FY 2024	FY 2025	FY 2025	FY 2026	FY 2026	FY 2027	FY 2027
031450 CIF	P Fund * BEGINNING B	ALANCE												
	Fund * DONATIONS													
	Fund * OTHER CONTE			300,000		300,000		300,000						
	Fund * STATE CONTR		100.000	100.000	05.000	05.000	100.000	100.000						
	FUND * TRANSFER FR	OM GENERAL FUND	100,000	100,000	· · · · · · · · · · · · · · · · · · ·	85,000		100,000						
TOTAL			100,000	400,000	85,000	385,000	100,000	400,000						

**CP0100 Neighborhood Parks** 

	Priority	Manager	Available Balance	YTD Expense	Encumbrances	Council Goal
CP0100	Recommended	Twombly	259,767	2,315		Preserving & Enhancing the Natural Environment

Description Comments

**Future Funding** Adjust Adjust Adjust Adjust Adjust Adjust Total Total Total Total Total Total FY 2022 FY 2022 FY 2023 FY 2023 FY 2024 FY 2024 FY 2025 FY 2025 FY 2026 FY 2026 FY 2027 FY 2027

031400 CIP FUND \* IMP FEE-OPEN SPACE

031451 CIP Fund \* BOND PROCEEDS

031454 CIP Fund \* DONATIONS

031466 CIP Fund \* OTHER CONTRIBUTIONS

031469 CIP FUND \* RAP TAX

031475 CIP FUND \* TRANSFER FROM GENERAL FUND

75,000 75,000

031477 CIP FUND \* TRANSFER FROM DEBT SERVICE

TOTAL 75,000 75,000

**CP0108 Flagstaff Transit Transfer Fees** 

	Priority	Manager	Available Balance	YTD Expense	Encumbrances	Council Goal
CP0108	Recommended	Knotts	2,007,468	7,538		Thriving Mountain Town

Description Comments

Future Funding	Adjust FY 2022	Total FY 2022	Adjust FY 2023	Total FY 2023	Adjust FY 2024	Total FY 2024	Adjust FY 2025	Total FY 2025	Adjust FY 2026	Total FY 2026	Adjust FY 2027	Total FY 2027
057466 Transit Fund * OTHER CONTRIBUTIONS	1,943,586	1,943,586										

057466 Transit Fund

XXXXXX Unspecified

TOTAL 1,943,586 1,943,586 **CP0118 Transit GIS/AVL System** 

	Priority	Manager	Available Balance	YTD Expense	Encumbrances	Council Goal	
CP0118	Recommended	Collins	-17,465			Thriving Mountain Town	
			Description	n		Commer	nts

Future Funding Adjust Total FY 2022 FY 2022 FY 2023 FY 2023 FY 2024 FY 2024 FY 2025 FY 2025 FY 2026 FY 2027 FY 2027

057458 Transit Fund \* FEDERAL GRANTS

517,465 517,465

Description

057466 Transit Fund \* OTHER CONTRIBUTIONS

057479 Transit Fund \* TRANSIT SALES TAX

057482 Transit Fund \* REGIONAL TRANSIT REVENUE

TOTAL 517,465 517,465

#### CP0128 Quinn's Ice/Fields Phase II

	Priority	Manager	Available Balance	YTD Expense	Encumbrances	Council Goal
CP0128	Recommended	Twombly	36,805			Preserving & Enhancing the Natural Environment

Comments

Future Funding	Adjust	Total										
	FV 2022	FY 2022	FV 2023	FV 2023	FV 2024	FV 2024	FV 2025	FV 2025	FV 2026	FV 2026	FV 2027	FV 2027

031400 CIP FUND \* IMP FEE-OPEN SPACE

031462 CIP Fund \* INTEREST EARNINGS

031467 CIP Fund \* OTHER MISCELLANEOUS

031473 CIP Fund \* SALE OF ASSETS

031475 CIP FUND \* TRANSFER FROM GENERAL FUND

031484 CIP FUND \* SALES TAX DEBT SERVICE - 2005A

031490 CIP FUND \* COUNTY/SPECIAL DISTRICT

CONTRIBUTION

TOTAL

**CP0137 Transit Expansion** 

		Priority	Manager	Available Balance	YTD Expense	Encumbrances	Council Goal
CP01	137	Recommended	Fjelsted	-22,506			Thriving Mountain Town

Description Comments

Comments

Future Funding	Adjust FY 2022	Total FY 2022	Adjust FY 2023	Total FY 2023	Adjust FY 2024	Total FY 2024	Adjust FY 2025	Total FY 2025	Adjust FY 2026	Total FY 2026	Adjust FY 2027	Total FY 2027
057458 Transit Fund * FEDERAL GRANTS 057479 Transit Fund * TRANSIT SALES TAX	18,005 4,502	18,005 4,502										
057482 Transit Fund * REGIONAL TRANSIT REVENUE TOTAL	22,507	22,507										

CP0142 Racquet Club Program Equipment Replaceme

	Priority	Manager	Available Balance	YTD Expense	Encumbrances		Council Goal
CP0142	Recommended	Fisher	231,660	50,724		Thriving Mountain Town	
			Description	n			Comments

Future Funding	Adjust FY 2022	Total FY 2022	Adjust FY 2023	Total FY 2023	Adjust FY 2024	Total FY 2024	Adjust FY 2025	Total FY 2025	Adjust FY 2026	Total FY 2026	Adjust FY 2027	Total FY 2027
031454 CIP Fund * DONATIONS												
031469 CIP FUND * RAP TAX												
031470 CIP FUND * RENTAL INCOME												
ON ARE CED FLIND * TRANSFER FROM CENTRAL FLIND	150 000	245 000		CE 000		CE 000						

 031475 CIP FUND \* TRANSFER FROM GENERAL FUND
 150,000
 215,000
 65,000
 65,000

 TOTAL
 150,000
 215,000
 65,000
 65,000

Description

**CP0146 Asset Management/Replacement Program** 

Future Funding	Adjust FY 2022	Total FY 2022	Adjust FY 2023	Total FY 2023	Adjust FY 2024	Total FY 2024	Adjust FY 2025	Total FY 2025	Adjust FY 2026	Total FY 2026	Adjust FY 2027	Total FY 2027
031462 CIP Fund * INTEREST EARNINGS 031467 CIP Fund * OTHER MISCELLANEOUS												
031475 CIP FUND * TRANSFER FROM GENERAL FUND		552,709		704,760		1,105,418		750,000	50,000	750,000	750,000	750,000
TOTAL		552,709		704,760		1,105,418		750,000	50,000	750,000	750,000	750,000

**CP0150 Ice Facility Capital Replacement** 

	Priority	Manager	Available Balance	YTD Expense	Encumbrances	Council Goal
CP0150	Recommended	Angevine	761,738	226,863		Thriving Mountain Town

Description Comments

Future Funding	Adjust FY 2022	Total FY 2022	Adjust FY 2023	Total FY 2023	Adjust FY 2024	Total FY 2024	Adjust FY 2025	Total FY 2025	Adjust FY 2026	Total FY 2026	Adjust FY 2027	Total FY 2027
031469 CIP FUND * RAP TAX 031475 CIP FUND * TRANSFER FROM GENERAL FUND 031490 CIP FUND * COUNTY/SPECIAL DISTRICT CONTRIBUTION	80,870 -291,000 66,000	80,870 50,000 407,000	275,000 66,000	341,000 132,000	-66,000 66,000	132,000	-66,000 66,000	132,000	-66,000 66,000	132,000		
TOTAL	-144,130	537,870	341,000	473,000		132,000		132,000		132,000		

**CP0152 Parking Equipment Replacement** 

	Priority	Manager	Available Balance	YTD Expense	Encumbrances	Council Goal
CP0152	Recommended	Wasden	49,441	26,961		Thriving Mountain Town

Description Comments

Future Funding	Adjust	Total										
3	FY 2022	FY 2022	FY 2023	FY 2023	FY 2024	FY 2024	FY 2025	FY 2025	FY 2026	FY 2026	FY 2027	FY 2027
031489 CIP FUND * GARAGE REVENUE												
031499 CIP FUND * ADDITIONAL RESORT SALES TAX												

057479 Transit Fund \* TRANSIT SALES TAX 057489 TRANSIT FUND \* GARAGE REVENUE

058489 PARKING FUND \* GARAGE REVENUE 70,000 70,000 70,000 70,000 70,000 70,000 70,000

Future Funding	Adjust	Total										
	FY 2022	FY 2022	FY 2023	FY 2023	FY 2024	FY 2024	FY 2025	FY 2025	FY 2026	FY 2026	FY 2027	FY 2027
TOTAL	70,000	70,000	70.000	70,000	70,000	70.000	70.000	70.000				

CP0157 OTIS Phase III(a)

	Priority	Manager	Available Balance	YTD Expense	Encumbrances	Council Goal
CP0157	Recommended	Robertson, J.	3,667,717	84,764		Engaged & Effective Government & Citizenry

Description Comments

Comments

Future Funding	Adjust	Total										
	FY 2022	FY 2022	FY 2023	FY 2023	FY 2024	FY 2024	FY 2025	FY 2025	FY 2026	FY 2026	FY 2027	FY 2027

031451 CIP Fund \* BOND PROCEEDS

031499 CIP FUND \* ADDITIONAL RESORT SALES TAX

150,000

Description

031528 CIP FUND \* 2015 SALES TAX BONDS

TOTAL 150,000

#### CP0163 Quinn's Fields Phase III

	Priority	Manager	Available Balance	YTD Expense	Encumbrances	Council Goal
CP0163	Recommended	Twombly				Inclusive & Healthy Community

Future Funding	Adiust	Total	Adiust	Total	Adiust	Total	Adjust	Total	Adiust	Total	Adiust	Total
rature randing	- 3	FY 2022	- 3		- 3		,		- 3		- 3	

600,000

600,000

031400 CIP FUND \* IMP FEE-OPEN SPACE

031466 CIP Fund \* OTHER CONTRIBUTIONS

XXXXXX Unspecified

TOTAL 600,000 600,000

**CP0167 Skate Park Repairs** 

	Priority	Manager	Available Balance	YTD Expense	Encumbrances	Council Goal
CP0167	Recommended	Fisher	9,749	10,000		Preserving & Enhancing the Natural Environment

Description Comments

Comments

Future Funding	Adjust FY 2022	Total FY 2022	Adjust FY 2023	Total FY 2023	Adjust FY 2024	Total FY 2024	Adjust FY 2025	Total FY 2025	Adjust FY 2026	Total FY 2026	Adjust FY 2027	Total FY 2027
033450 Lower Park RDA * BEGINNING BALANCE		5,000		5,000		5,000		30,000				
TOTAL		5,000		5,000		5,000		30,000				

**CP0171 Upgrade OH Door Rollers** 

	Priority	Manager	Available Balance	YTD Expense	Encumbrances	Council Goal
CP0171	Recommended	Dayley	39,267			Thriving Mountain Town

Description

Future Funding	Adjust FY 2022	_	Total FY 2023	_	_	,	Total FY 2026	,	

057479 Transit Fund \* TRANSIT SALES TAX 6,000
TOTAL 6,000

**CP0177 China Bridge Improvements & Equipment** 

		Priority	Manager	Available Balance	YTD Expense	Encumbrances		Council Goal	
CP	0177	Recommended	Wasden	-10,950			Thriving Mountain Town		
				Docarintia				Comments	
				Description	)[]			Comments	4

Future Funding	Adjust FY 2022	Total FY 2022	Adjust FY 2023	Total FY 2023	Adjust FY 2024	Total FY 2024	Adjust FY 2025	Total FY 2025	Adjust FY 2026	Total FY 2026	Adjust FY 2027	Total FY 2027
031475 CIP FUND * TRANSFER FROM GENERAL FUND	10,950	10,950										
TOTAL	10,950	10,950										

# CP0178 Rockport Water, Pipeline, and Storage

	Priority	Manager	Available Balance	YTD Expense	Encumbrances	Council Goal
CP0178	Recommended	McAffee	-2,622,096	991,973		Preserving & Enhancing the Natural Environment

Description Comments

Future Funding	Adjust	Total	Adjust	Total	Adjust	Total	Adjust	Total	Adjust	Total	Adjust	Total
	FY 2022	FY 2022	FY 2023	FY 2023	FY 2024	FY 2024	FY 2025	FY 2025	FY 2026	FY 2026	FY 2027	FY 2027
051480 Water Fund * WATER IMPACT FEES	42,840	42,840										
051481 Water Fund * WATER SERVICE FEES	2,579,256	4,037,956	-184,130	1,274,570	-140,680	1,357,520	-187,763	1,203,543	-183,913	1,276,958	1,275,201	1,275,201
051526 WATER FUND * 2014 WATER REVENUE BONDS												
051543 WATER FUND * 2020 WATER REVENUE BONDS												
TOTAL	2 622 096	4 080 796	-184 130	1 274 570	-140 680	1 357 520	-187 763	1 203 543	-183 913	1 276 958	1 275 201	1 275 201

# **CP0191 Walkability Maintenance**

	Priority	Manager	Available Balance	YTD Expense	Encumbrances	Council Goal
CP0191	Recommended	Dayley	22,096	62,526		Preserving & Enhancing the Natural Environment

Description Comments

Future Funding	Adjust	Total										
	FY 2022	FY 2022	FY 2023	FY 2023	FY 2024	FY 2024	FY 2025	FY 2025	FY 2026	FY 2026	FY 2027	FY 2027
031475 CIP FUND * TRANSFER FROM GENERAL FUND	31,325	103,150		71,825		78,825		78,825		82,500	82,500	82,500
TOTAL	31,325	103,150		71,825		78,825		78,825		82,500	82,500	82,500

**CP0203 China Bridge Event Parking** 

		Priority	Manager	Available Balance	YTD Expense	Encumbrances	Council Goal
C	P0203	Recommended	Wasden	2,462,014			Thriving Mountain Town

		Comments										
Future Funding	Adjust FY 2022	Total FY 2022	Adjust FY 2023	Total FY 2023	Adjust FY 2024	Total FY 2024	Adjust FY 2025	Total FY 2025	Adjust FY 2026	Total FY 2026	Adjust FY 2027	Total FY 2027
031489 CIP FUND * GARAGE REVENUE 057489 TRANSIT FUND * GARAGE REVENUE 058489 PARKING FUND * GARAGE REVENUE XXXXXX Unspecified		340,000	-215,000	125,000	-215,000	125,000	125,000	125,000	125,000	125,000	125,000	125,000

340,000 -215,000 125,000 -215,000 125,000

125,000

125,000 125,000

## **CP0217 Emergency Management Program**

	Priority	Manager	Available Balance	YTD Expense	Encumbrances	Council Goal							
CP0217	Recommended	Daniels	-15,475	16,136	Engaged & Effective Government & Citizenry								
			Description		Comments								

Future Funding	Adjust	Total										
	FY 2022	FY 2022	FY 2023	FY 2023	FY 2024	FY 2024	FY 2025	FY 2025	FY 2026	FY 2026	FY 2027	FY 2027
031458 CIP Fund * FEDERAL GRANTS												
031475 CIP FUND * TRANSFER FROM GENERAL FUND				15,000		15,000		15,000				
031478 CIP Fund * TRANSFER FROM CIP												
038476 EQUIP RPLCMNT FUND * TRANSFER FROM												
GENERAL FUND - EQUIPMENT												
TOTAL				15,000		15,000		15,000				

**CP0244 Transit Contribution to County** 

	Priority	Manager	Available Balance	YTD Expense	Encumbrances	Council Goal
CP0244	Recommended	Fjelsted	-472,668			Thriving Mountain Town

Description											nts	
Future Funding	Adjust	Total										
	FY 2022	FY 2022	FY 2023	FY 2023	FY 2024	FY 2024	FY 2025	FY 2025	FY 2026	FY 2026	FY 2027	FY 2027

TOTAL 1,072,668 2,072,668

1,072,668 2,072,668

**CP0256 Storm Water Improvements** 

057479 Transit Fund \* TRANSIT SALES TAX

	Priority	Manager	Available Balance	YTD Expense	Encumbrances	Council Goal
CP0256	Recommended	McAffee	749,506	30,440		Preserving & Enhancing the Natural Environment

			Comme	113								
Future Funding	Adjust FY 2022	Total FY 2022	Adjust FY 2023	Total FY 2023	Adjust FY 2024	Total FY 2024	Adjust FY 2025	Total FY 2025	Adjust FY 2026	Total FY 2026	Adjust FY 2027	Total FY 2027
031475 CIP FUND * TRANSFER FROM GENERAL FUND 031499 CIP FUND * ADDITIONAL RESORT SALES TAX 031528 CIP FUND * 2015 SALES TAX BONDS 052530 STORM WATER FUND * STORM WATER SERVICE FEE	7,546 -50,301 -3	7,546 -50,301 -3 300,000		300,000		300,000		315,000		330,750		347,288
TOTAL	-42,758	257,242		300,000		300,000		315,000		330,750	347,288	347,288

<u>CP0266 Prospector Drain - Regulatory Project</u>

	Priority	Manager	Available Balance	YTD Expense	Encumbrances	Council Goal					
CP0266	Recommended	Robertson, J.	-6,975	Preserving & Enhancing the Natural Environment							

Description	Comments
Describtion	COMMENTS

Future Funding	Adjust FY 2022	Total FY 2022	Adjust FY 2023	Total FY 2023	Adjust FY 2024	Total FY 2024	Adjust FY 2025	Total FY 2025	Adjust FY 2026	Total FY 2026	Adjust FY 2027	Total FY 2027
031473 CIP Fund * SALE OF ASSETS 031475 CIP FUND * TRANSFER FROM GENERAL FUND	856,712 -3,463			856,712 150,000		150,000						
051481 Water Fund * WATER SERVICE FEES TOTAL		853,249		1,006,712		150,000						

**CP0267 Soil Repository** 

	Priority	Manager	Available Balance	YTD Expense	Encumbrances	Council Goal
CP0267	Recommended	Robertson, J.	4,013,136	23,448	31,519	Preserving & Enhancing the Natural Environment

Description Comments

Future Funding	Adjust	Total										
	FY 2022	FY 2022	FY 2023	FY 2023	FY 2024	FY 2024	FY 2025	FY 2025	FY 2026	FY 2026	FY 2027	FY 2027

031450 CIP Fund \* BEGINNING BALANCE

031473 CIP Fund \* SALE OF ASSETS

031475 CIP FUND \* TRANSFER FROM GENERAL FUND

057450 Transit Fund \* BEGINNING BALANCE

TOTAL

**CP0270 Downtown Enhancements Phase II** 

	Priority	Manager	Available Balance	YTD Expense	Encumbrances	Council Goal
CP0270	Recommended	Weidenhamer	-343,299	710		Thriving Mountain Town

Description Comments

Future Funding	Adjust FY 2022	Total FY 2022	Adjust FY 2023	Total FY 2023	Adjust FY 2024	Adjust FY 2025	Total FY 2025	Adjust FY 2026	Total FY 2026	Adjust FY 2027	Total FY 2027
031474 CIP Fund * STATE CONTRIBUTION											

031491 CIP FUND \* TR FR SALES TAX DSF-2014 SALES

TAX BONDS

031499 CIP FUND \* ADDITIONAL RESORT SALES TAX 327,104 327,104 327,104 327,104 327,104

	Future Funding	Adjust FY 2022	Total FY 2022	Adjust FY 2023	Total FY 2023	Adjust FY 2024	Total FY 2024	Adjust FY 2025	Total FY 2025	Adjust FY 2026	Total FY 2026	Adjust FY 2027	Total FY 2027
03	1528 CIP FUND * 2015 SALES TAX BONDS 1532 CIP FUND * 2017 SALES TAX BONDS XXXX Unspecified	293,706	293,706										
TO	TAL	293,706	620,810		327,104		327,104		327,104		327,104		

CP0276 Water Quality Study

	Priority	Manager	Available Bala	nce Y1	D Expense	Encui	Encumbrances					Council Goal					
CP0276	Recommended	McAffee	-11,359		315,628	Preserving & Enhancing the Natural Environment											
	Description												Comments				
	Future Fun	ding	Adjust	Total	Adjust	Total	Adjust	Total	Adjust	Total	Adjust	Total	Adjust	Total			
			FY 2022	FY 2022	FY 2023	FY 2023	FY 2024	FY 2024	FY 2025	FY 2025	FY 2026	FY 2026	FY 2027	FY 2027			
051481 Wa	iter Fund * WATER SEF	11,359	361,359		350,000		300,000		250,000		250,000	260,000	260,000				
	ATER FUND * 2012B W																
REFUNDIN																	
	ATER FUND * 2020 WA	TER REVENUE BONDS						,									
TOTAL		11,359	361,359		350,000		300,000		250,000		250,000	260,000	260,000				

CPU2// ROCKPORT Capital Facilities Replacement																	
	Priority	Manager	Available Bala	nce Y	TD Expense	Encui	Encumbrances					Council Goal					
CP0277	Recommended	McAffee	63,728		17,676		Preserving & Enhancing the Natural Environment										
Description																	
Description												Comme	nis				
Future Funding			Adjust	Total	Adjust	Total	Adjust	Total	Adjust	Total	Adjust	Total	Adjust	Total			
			FY 2022	FY 2022	FY 2023	FY 2023	FY 2024	FY 2024	FY 2025	FY 2025	FY 2026	FY 2026	FY 2027	FY 2027			
051480 Wa	ater Fund * WATER IMP	ACT FEES															
051481 Wa	ater Fund * WATER SER	VICE FEES															
TOTAL																	

**CP0280 Aquatics Equipment Replacement** 

	Priority	Manager	Available Balance	YTD Expense	Encumbrances	Council Goal
CP0280	Recommended	Fisher	-9,076	10,918		Preserving & Enhancing the Natural Environment

Description Comments

Future Funding	Adjust FY 2022	Total FY 2022	Adjust FY 2023	Total FY 2023	Adjust FY 2024	Total FY 2024	Adjust FY 2025	Total FY 2025	Adjust FY 2026	Total FY 2026	Adjust FY 2027	Total FY 2027
031475 CIP FUND * TRANSFER FROM GENERAL FUND	400,000	425,000		25,000		25,000						
TOTAL	400,000	425,000		25,000		25,000						

**CP0289 Ironhorse Transit Facility Asset Managem** 

	Priority	Manager	Available Balance	YTD Expense	Encumbrances	Council Goal
CP0289	Recommended	Collins	180,000			Thriving Mountain Town

Description Comments

Future Funding	Adjust	Total	Adjust	Total	Adjust	Total	Adjust	Total	Adjust	Total	Adjust	Total
	FY 2022	FY 2022	FY 2023	FY 2023	FY 2024	FY 2024	FY 2025	FY 2025	FY 2026	FY 2026	FY 2027	FY 2027
051467 Water Fund * OTHER MISCELLANEOUS												
057479 Transit Fund * TRANSIT SALES TAX	-137,647	-137,647										
057482 Transit Fund * REGIONAL TRANSIT REVENUE	-42,353	-42,353										
TOTAL	-180.000	-180.000										

**CP0292 Cemetery Improvements** 

	Priority	Manager	Available Balance	YTD Expense	Encumbrances	Council Goal
CP0292	Recommended	Fisher	-30,936	48,359		Inclusive & Healthy Community
			Description	on		Comments

Future Funding	Adjust FY 2022	Total FY 2022	Adjust FY 2023	Total FY 2023	Adjust FY 2024	Total FY 2024	Adjust FY 2025	Total FY 2025	Adjust FY 2026	Total FY 2026	Adjust FY 2027	Total FY 2027
031475 CIP FUND * TRANSFER FROM GENERAL FUND	123,000	170,014										
TOTAL	123,000	170,014										

**CP0297 Parking Wayfinding** 

	Priority	Manager	Available Balance	YTD Expense	Encumbrances	Council Goal
CP0297	Recommended	Wasden				Thriving Mountain Town
			Description	on		Comments

Future Funding	Adjust FY 2022	Total FY 2022	Adjust FY 2023	Total FY 2023	Adjust FY 2024	Total FY 2024	Adjust FY 2025	Total FY 2025	Adjust FY 2026	Total FY 2026	Adjust FY 2027	Total FY 2027
057489 TRANSIT FUND * GARAGE REVENUE												
058489 PARKING FUND * GARAGE REVENUE			10,000	10,000	10,000	10,000	10,000	10,000	10,000	10,000	10,000	10,000
TOTAL			10,000	10,000	10,000	10,000	10,000	10,000	10,000	10,000	10,000	10,000

## **CP0301 Scada and Telemetry System Replacement**

	Priority	Manager	Available Balance	YTD Expense	Encumbrances	Council Goal
CP0301	Recommended	McAffee	10,000			Preserving & Enhancing the Natural Environment

	Description											
Future Funding	Adjust	Total	Adjust	Total	Adjust	Total	Adjust	Total	Adjust	Total	Adjust	Total
	FV 2022	FV 2022	FV 2023	FV 2023	FV 2024	FV 2024	FV 2025	FV 2025	FV 2026	FV 2026	FV 2027	FV 2027

	 					0_3				,	
051481 Water Fund * WATER SERVICE FEES		60,999	60,999	200,000	200,000	206,000	206,000	212,180	212,180	218,545	218,545
051544 WATER FUND * 2021 WATER REVENUE BONDS		939,001	939,001								
TOTAL		1,000,000	1,000,000	200,000	200,000	206,000	206,000	212,180	212,180	218,545	218,545

**CP0303 Empire Tank Replacement** 

	Priority	Manager	Available Balance	YTD Expense	Encumbrances	Council Goal
CP0303	Recommended	McAffee	-1.807.165			Preserving & Enhancing the Natural Environment

Description Comments

 Future Funding
 Adjust
 Total
 PY 2025
 FY 2026
 FY 2026
 FY 2027
 FY 2027

34,611

34,611

051481 Water Fund \* WATER SERVICE FEES

051525 WATER FUND \* 2012B WATER REVENUE &

REFUNDING BONDS

051526 WATER FUND \* 2014 WATER REVENUE BONDS 1,772,554 1,772,554

TOTAL 1,807,165 1,807,165

### **CP0304 Quinn's Water Treatment Plant Asset Repl**

	Priority	Manager	Available Balance	YTD Expense	Encumbrances	Council Goal
CP0304	Recommended	McAffee	712,015	199,909		Preserving & Enhancing the Natural Environment

Description Comments

	Future Funding	Adjust FY 2022	Total FY 2022	Adjust FY 2023	Total FY 2023	Adjust FY 2024	Total FY 2024	Adjust FY 2025	Total FY 2025	Adjust FY 2026	Total FY 2026	Adjust FY 2027	Total FY 2027
0	051480 Water Fund * WATER IMPACT FEES 051481 Water Fund * WATER SERVICE FEES 051543 WATER FUND * 2020 WATER REVENUE BONDS		220,500		231,525		238,471		245,625		252,994	263,114	263,114
Ī	OTAL		220,500		231,525		238,471		245,625		252,994	263,114	263,114

#### **CP0309 Woodside Phase I**

	Priority	Manager	Available Balance	YTD Expense	Encumbrances	Council Goal
CP0309	Recommended	Glidden	-1,861,359	2,212		Inclusive & Healthy Community

	Des	cription							Comments				
Future Funding	Adjust	Total	Adjust	Total	Adjust	Total	Adjust	Total	Adjust	Total	Adjust	Total	
	FY 2022	FY 2022	FY 2023	FY 2023	FY 2024	FY 2024	FY 2025	FY 2025	FY 2026	FY 2026	FY 2027	FY 2027	
031473 CIP Fund * SALE OF ASSETS 031532 CIP FUND * 2017 SALES TAX BONDS 031539 CIP FUND * 2019 SALES TAX BONDS 031540 CIP FUND * SALE OF ASSETS 2017 STR 033468 LOWER PARK RDA * CONT TO RDA DEBT	10,000	10,000											

10,000

**CP0311 Senior Community Center** 

	Priority	Manager	Available Bala	nce Y	TD Expense	Encu	mbrances				Council Go	oal		
CP0311	Recommended	Weidenhamer	991,390					Inclusive	& Healthy C	Community				
			Des	cription								Comme	nts	
	Future Fund	ding	Adjust FY 2022	Total FY 2022	Adjust FY 2023	Total FY 2023	Adjust FY 2024	Total FY 2024	Adjust FY 2025	Total FY 2025	Adjust FY 2026	Total FY 2026	Adjust FY 2027	Total FY 2027
	P FUND * TRANSFER FF WER PARK RDA * CON		)											
OTAL														

**CP0312 Fleet Management Software** 

<u>C1 03 1</u>	z rieei Muni	agemem se	Jiiwaie											
	Priority	Manager	Available Bala	nce Y1	D Expense	Encu	mbrances				Council Go	oal		
CP0312	Recommended	Dayley	307,964		12,876			Engaged	& Effective	Government	t & Citizenry			
			De	scription								Comme	nts	
	Future Fund	ling	Adjust FY 2022	Total FY 2022	Adjust FY 2023	Total FY 2023	Adjust FY 2024	Total FY 2024	Adjust FY 2025	Total FY 2025	Adjust FY 2026	Total FY 2026	Adjust FY 2027	Total FY 2027

031475 CIP FUND \* TRANSFER FROM GENERAL FUND 051481 Water Fund \* WATER SERVICE FEES

	Future Funding	Adjust FY 2022	Total FY 2022	Adjust FY 2023	Total FY 2023	Adjust FY 2024	Total FY 2024	Adjust FY 2025	Total FY 2025	Adjust FY 2026	Total FY 2026	Adjust FY 2027	Total FY 2027
057	458 Transit Fund * FEDERAL GRANTS												
057	479 Transit Fund * TRANSIT SALES TAX												
TOT	<sup>-</sup> AL												

**CP0313 Transportation Plans and Studies** 

	Priority	Manager	Available Balance	YTD Expense	Encumbrances	Council Goal
CP0313	Recommended	Collins	362,337	55,530		Thriving Mountain Town

Description Comments

Future Funding	Adjust	Total										
	FY 2022	FY 2022	FY 2023	FY 2023	FY 2024	FY 2024	FY 2025	FY 2025	FY 2026	FY 2026	FY 2027	FY 2027

057458 Transit Fund \* FEDERAL GRANTS

057479 Transit Fund \* TRANSIT SALES TAX

057482 Transit Fund \* REGIONAL TRANSIT REVENUE

TOTAL

### **CP0316 Transit Facility Capital Renewal Account**

	Priority	Manager	Available Balance	YTD Expense	Encumbrances	Council Goal
CP0316	Recommended	Collins	2,125,745	55,722		Thriving Mountain Town

Description Comments

Future Funding	Adjust	Total										
	FY 2022	FY 2022	FY 2023	FY 2023	FY 2024	FY 2024	FY 2025	FY 2025	FY 2026	FY 2026	FY 2027	FY 2027
057479 Transit Fund * TRANSIT SALES TAX		230,000		230,000		230,000		230,000		230,000	230,000	230,000
TOTAL		230,000		230,000		230,000		230,000		230,000	230,000	230,000

### CP0318 Bonanza Park/RMP Substation Mitigation

	Priority	Manager	Available Balance	YTD Expense	Encumbrances	Council Goal
CP0318	Recommended	Everitt	1,012,753	-54,185		Inclusive & Healthy Community

	Description											
Future Funding	Adjust FY 2022	Total FY 2022	Adjust FY 2023	Total FY 2023	Adjust FY 2024	Total FY 2024	Adjust FY 2025	Total FY 2025	Adjust FY 2026	Total FY 2026	Adjust FY 2027	Total FY 2027
031475 CIP FUND * TRANSFER FROM GENERAL FUND 031532 CIP FUND * 2017 SALES TAX BONDS 031533 CIP FUND * TRANSIENT ROOM TAX TOTAL												

# **CP0323 Dog Park Improvements**

	Priority	Manager	Available Balar	nce Y1	D Expense	Encur	mbrances				Council Go	al		
CP0323	Recommended	Fisher	20,000					Inclusive	& Healthy C	Community				
			Des	cription								Comme	nts	
	Future Fun	ding	Adjust	Total	Adjust	Total	Adjust	Total	Adjust	Total	Adjust	Total	Adjust	Total
			FY 2022	FY 2022	FY 2023	FY 2023	FY 2024	FY 2024	FY 2025	FY 2025	FY 2026	FY 2026	FY 2027	FY 2027
031400 CIF	FUND * IMP FEE-OPE	EN SPACE	15,000	20,000		5,000		5,000						
TOTAL			15,000	20,000		5,000		5,000						

#### **CP0324 Recreation Software**

CPU32	<u>4 Recreation</u>	<u>1 Soffware</u>												
	Priority	Manager	Available Bala	nce Y	TD Expense	Encu	mbrances				Council Go	oal		
CP0324	Recommended	Fisher	12,000					Thriving	Mountain To	own				
			Des	scription								Comme	nts	
	Future Fund	ding	Adjust	Total	Adjust	Total	Adjust	Total	Adjust	Total	Adjust	Total	Adjust	Total
			FY 2022	FY 2022	FY 2023	FY 2023	FY 2024	FY 2024	FY 2025	FY 2025	FY 2026	FY 2026	FY 2027	FY 2027
031475 CI	P FUND * TRANSFER FR	OM GENERAL FUND	)											
TOTAL														

**CP0325 Network & Security Enhancements** 

	Priority	Manager	Available Balance	YTD Expense	Encumbrances	Council Goal
CP0325	Recommended	Robertson	33,187			Engaged & Effective Government & Citizenry

Description Comments

Future Funding	Adjust	Total										
	FY 2022	FY 2022	FY 2023	FY 2023	FY 2024	FY 2024	FY 2025	FY 2025	FY 2026	FY 2026	FY 2027	FY 2027
031475 CIP FUND * TRANSFER FROM GENERAL FUND												
031487 CIP FUND * RESTAURANT TAX												
051450 Water Fund * BEGINNING BALANCE			85,000	85,000	85,000	85,000						
051467 Water Fund * OTHER MISCELLANEOUS												
TOTAL			85,000	85,000	85,000	85,000						

**CP0326 Website Remodel** 

	Priority	Manager	Available Balance	YTD Expense	Encumbrances		Council Goal
CP0326	Recommended	Robertson	12,378			Engaged & Effective Govern	nment & Citizenry
			Description	on			Comments
			2000p	••			Commond

Future Funding	Adjust	Total										
	FY 2022	FY 2022	FY 2023	FY 2023	FY 2024	FY 2024	FY 2025	FY 2025	FY 2026	FY 2026	FY 2027	FY 2027
031475 CIP FUND * TRANSFER FROM GENERAL FUND												
ΤΟΤΔΙ												

CP0329 Main Street Infrastructure Asset Managem

	Priority	Manager	Available Balance	YTD Expense	Encumbrances		Council Goal
CP0329	Recommended	Dayley	116,471	4,577		Thriving Mountain Town	
			Description	on			Comments

Future Funding	Adjust	Total										
	FY 2022	FY 2022	FY 2023	FY 2023	FY 2024	FY 2024	FY 2025	FY 2025	FY 2026	FY 2026	FY 2027	FY 2027
031499 CIP FUND * ADDITIONAL RESORT SALES TAX		100,000		100,000		599,310		100,000		100,000	100,000	100,000
TOTAL		100,000		100,000		599,310		100,000		100,000	100,000	100,000

**CP0332 Library Technology Equipment Replacement** 

	Priority	Manager	Available Balance	YTD Expense	Encumbrances	Council Goal
CP0332	Recommended	Robertson	17,222			Engaged & Effective Government & Citizenry

Description Comments

Future Funding	Adjust	Total										
	FY 2022	FY 2022	FY 2023	FY 2023	FY 2024	FY 2024	FY 2025	FY 2025	FY 2026	FY 2026	FY 2027	FY 2027
031475 CIP FUND * TRANSFER FROM GENERAL FUND				123,104		24,387						
XXXXXX Unspecified												
TOTAL				123,104		24,387						

**CP0333 Engineering Survey Monument Re-establish** 

	Priority	Manager	Available Balance	YTD Expense	Encumbrances	Council Goal
CP0333	Recommended	Robertson, J.	35,000			Engaged & Effective Government & Citizenry

Description Comments

Future Funding	Adjust	Total										
J.	FY 2022	FY 2022	FY 2023	FY 2023	FY 2024	FY 2024	FY 2025	FY 2025	FY 2026	FY 2026	FY 2027	FY 2027
031475 CIP FUND * TRANSFER FROM GENERAL FUND												

**CP0334 Repair of Historic Wall/Foundation** 

TOTAL

	Priority	Manager	Available Balance	YTD Expense	Encumbrances	Council Goal
CP0334	Recommended	Robertson, J.	113,254			Thriving Mountain Town

	Future Funding	Adjust FY 2022	Total FY 2022	Adjust FY 2023	Total FY 2023	Adjust FY 2024	Total FY 2024	Adjust FY 2025	Total FY 2025	Adjust FY 2026	Total FY 2026	Adjust FY 2027	Total FY 2027
_	31475 CIP FUND * TRANSFER FROM GENERAL FUND OTAL												

Comments

Description

**CP0340 Fleet Shop Equipment Replacement** 

	Priority	Manager	Available Balance	YTD Expense	Encumbrances	Council Goal
CP0340	Recommended	Dayley	33,928	4,130		Engaged & Effective Government & Citizenry

			Comme	nts								
Future Funding	Adjust	Total										
	FY 2022	FY 2022	FY 2023	FY 2023	FY 2024	FY 2024	FY 2025	FY 2025	FY 2026	FY 2026	FY 2027	FY 2027
038476 EQUIP RPLCMNT FUND * TRANSFER FROM		15,000		15,000		15,000		15,000		15,000	15,000	15,000
GENERAL FUND - EQUIPMENT		-				-				-		-
XXXXXX Unspecified												
TOTAL		15,000		15,000		15,000		15,000		15,000	15,000	15,000

**CP0341 Regional Innterconnect** 

CPU341 Regional Innierconnect																
	Priority	Manager	Available Balar	nce Y1	D Expense	Encur	mbrances				Council Goal					
CP0341	Recommended McAffee 176,963 Preserving & Enhancing the											nent				
	Description															
	Future Fund	Total FY 2022	Adjust FY 2023	Total FY 2023	Adjust FY 2024	Total FY 2024	Adjust FY 2025	Total FY 2025	Adjust FY 2026	Total FY 2026	Adjust FY 2027	Total FY 2027				

051451 Water Fund \* BOND PROCEEDS

051466 Water Fund \* OTHER CONTRIBUTIONS

051543 WATER FUND \* 2020 WATER REVENUE BONDS

TOTAL

**CP0342 Meter Replacement** 

	Priority	Manager	Available Balance	YTD Expense	Encumbrances	Council Goal
CP0342	Recommended	McAffee	157,454	101,141		Preserving & Enhancing the Natural Environment

			Comme	nts								
Future Funding	Adjust	Total										
	FY 2022	FY 2022	FY 2023	FY 2023	FY 2024	FY 2024	FY 2025	FY 2025	FY 2026	FY 2026	FY 2027	FY 2027

156,000 156,000 051481 Water Fund \* WATER SERVICE FEES 150,000 150,000 150,000 50,000 150,000 051543 WATER FUND \* 2020 WATER REVENUE BONDS 156,000 150,000 150,000 150,000 50,000 150,000 156,000

<u>CP0344 PRV Improvements for Fire Flow Storage</u>

	Priority	Manager	Available Balance	YTD Expense	Encumbrances	Council Goal
CP0344	Recommended	McAffee				Preserving & Enhancing the Natural Environment

Description Comments

Future Funding	Adjust	Total										
	FY 2022	FY 2022	FY 2023	FY 2023	FY 2024	FY 2024	FY 2025	FY 2025	FY 2026	FY 2026	FY 2027	FY 2027
051451 Water Fund * BOND PROCEEDS												

051543 WATER FUND \* 2020 WATER REVENUE BONDS

805,000 TOTAL 805,000

**CP0347 Queen Esther Drive** 

	Priority	Manager	Available Balance	YTD Expense	Encumbrances	Council Goal
CP0347	Recommended	McAffee				Preserving & Enhancing the Natural Environment

Description Comments

Future Funding	Adjust	Total										
	FY 2022	FY 2022	FY 2023	FY 2023	FY 2024	FY 2024	FY 2025	FY 2025	FY 2026	FY 2026	FY 2027	FY 2027

051451 Water Fund \* BOND PROCEEDS

669,143

	Future Funding	Adjust FY 2022	Total FY 2022	Adjust FY 2023	Total FY 2023	Adjust FY 2024	Total FY 2024	Adjust FY 2025	Total FY 2025	Adjust FY 2026	Total FY 2026	Adjust FY 2027	Total FY 2027
(	051543 WATER FUND * 2020 WATER REVENUE BONDS												
ì	TOTAL TOTAL		669,143										

**CP0351 Artificial Turf Replacement Quinn's** 

<u>CI 000</u>	I Alliiciai i	on Kepiace		11113										
	Priority	Manager	Available Bala	nce Y1	D Expense	Encu	mbrances				Council Go	oal		
CP0351	Recommended	Dayley	-715,000			7	15,000	Thriving	Mountain To	own				
			Des	cription								Comme	nts	
	Future Fund	ding	Adjust	Total	Adjust	Total	Adjust	Total	Adjust	Total	Adjust	Total	Adjust	Total
			FY 2022	FY 2022	FY 2023	FY 2023	FY 2024	FY 2024	FY 2025	FY 2025	FY 2026	FY 2026	FY 2027	FY 2027
031469 CIF	FUND * RAP TAX		715,000	715,000										
	FUND * TRANSFER FF	ROM GENERAL FUND	,		1									
TOTAL			90,000	715,000										

CP0352 Parks Irrigation System Efficiency Imp

	Priority	Manager	Available Bala	nce Y	TD Expense	Encu	mbrances				Council Go	oal		
CP0352	Recommended	Dayley	76,412		2,305			Preservin	g & Enhanc	ing the Natu	ral Environn	nent		
			Des	scription								Commer	nts	
	Future Fun	ding	Adjust	Total	Adjust	Total	Adjust	Total	Adjust	Total	Adjust	Total	Adjust	Total
			FY 2022	FY 2022	FY 2023	FY 2023	FY 2024	FY 2024	FY 2025	FY 2025	FY 2026	FY 2026	FY 2027	FY 2027
031475 CIF	P FUND * TRANSFER F	ROM GENERAL FUND		30,000	)	30,000	_	30,000		30,000		30,000	30,000	30,000
TOTAL				30,000		30,000		30,000		30,000		30,000	30,000	30,000

**CP0353 Remote snow storage site improvements** 

	Priority	Manager	Available Balance	YTD Expense	Encumbrances	Council Goal
CP0353	Recommended	Dayley	74,898			Thriving Mountain Town

Future Funding	Adjust	Total FY 2022	Adjust	Total FY 2023	Adjust	Total FY 2024	Adjust	Total FY 2025	Adjust	Total FY 2026	Adjust	Total FY 2027
031475 CIP FUND * TRANSFER FROM GENERAL FUND TOTAL	11 2022	TT ZOZZ	11 2025	11 2025	11 202 1	11 202 1	11 2023	11 2025	112020	11 2020	112027	112027

Comments

Comments

Description

Description

**CP0354 Streets and Water Maintenance Building** 

	Priority	Manager	Available Balance	YTD Expense	Encumbrances	Council Goal
CP0354	Recommended	McAffee	100,269			Engaged & Effective Government & Citizenry

**Future Funding** Adjust Total Adjust Total Adjust Total Adjust Total Adjust Total Adjust Total FY 2022 FY 2022 FY 2023 FY 2023 FY 2024 FY 2024 FY 2025 FY 2025 FY 2026 FY 2026 FY 2027 FY 2027 031475 CIP FUND \* TRANSFER FROM GENERAL FUND

051467 Water Fund \* OTHER MISCELLANEOUS

052530 STORM WATER FUND \* STORM WATER SERVICE

FEE

057450 Transit Fund \* BEGINNING BALANCE

XXXXXX Unspecified

TOTAL

**CP0358 Homestake Housing** 

	Priority	Manager	Available Balance	YTD Expense	Encumbrances	Council Goal
CP0358	Recommended	Glidden	-8 160	37 000		Inclusive & Healthy Community

Comments Description

Future Fundina	Adiust	Total	Adjust	Total	Adjust	Total	Adiust	Total	Adiust	Total	Adiust	Total
	,		,		,		- 3		- 3		- 3	
	FY 2022	FY 2022	FY 2023	FY 2023	FY 2024	FY 2024	FY 2025	FY 2025	FY 2026	FY 2026	FY 2027	FY 2027

031473 CIP Fund \* SALE OF ASSETS

031475 CIP FUND \* TRANSFER FROM GENERAL FUND

031499 CIP FUND \* ADDITIONAL RESORT SALES TAX

**Future Funding** Adjust Total Adjust Total Adjust Total Adjust Total Adjust Total Adjust Total FY 2022 FY 2022 FY 2023 FY 2023 FY 2024 FY 2024 FY 2025 FY 2025 FY 2026 FY 2026 FY 2027 FY 2027 031539 CIP FUND \* 2019 SALES TAX BONDS 3,000,000 3,000,000

033451 Lower Park RDA \* BOND PROCEEDS

033529 LOWER PARK RDA \* LPA RDA ANTICIPATED DEBT

TOTAL 3,000,000 3,000,000

**CP0361 Land Acquisition/Banking Program** 

	Priority	Manager	Available Balance	YTD Expense	Encumbrances	Council Goal
CP0361	Recommended	Glidden	-1			Inclusive & Healthy Community

Description Comments

**Future Funding** Adjust Total Adjust Total Adjust Total Adjust Total Adjust Total Adjust Total FY 2022 FY 2022 FY 2023 FY 2023 FY 2024 FY 2024 FY 2025 FY 2025 FY 2026 FY 2026 FY 2027 FY 2027

031473 CIP Fund \* SALE OF ASSETS

031475 CIP FUND \* TRANSFER FROM GENERAL FUND

031499 CIP FUND \* ADDITIONAL RESORT SALES TAX 775,000 1,049,845 031539 CIP FUND \* 2019 SALES TAX BONDS 2,000,000 2,000,000

033450 Lower Park RDA \* BEGINNING BALANCE

XXXXXX Unspecified

TOTAL 2,775,000 3,049,845

CP0362 Woodside Phase II

	Priority	Manager	Available Balance	YTD Expense	Encumbrances	Council Goal
CP0362	Recommended	Glidden	5,000,000	7,694		Inclusive & Healthy Community

Description Comments

**Future Funding** Adjust Total Adjust Total Adjust Adjust Total Adjust Adjust Total Total Total FY 2022 FY 2023 FY FY 2024 FY 2022 FY 2024 FY 2025 FY 2025 FY 2026 FY 2026 FY 2027 FY 2027 2023

031473 CIP Fund \* SALE OF ASSETS

031475 CIP FUND \* TRANSFER FROM GENERAL FUND

031539 CIP FUND \* 2019 SALES TAX BONDS -15,900,000 -7,800,000 -1,300,000

Future Funding	Adjust	Total	Adjust	Total	Adjust	Total	Adjust	Total	Adjust	Total	Adjust	Total
	FY 2022	FY 2022	FY 2023	FY	FY 2024	FY 2024	FY 2025	FY 2025	FY 2026	FY 2026	FY 2027	FY 2027
				2023								
031540 CIP FUND * SALE OF ASSETS 2017 STR												
033451 Lower Park RDA * BOND PROCEEDS												
033529 LOWER PARK RDA * LPA RDA ANTICIPATED DEBT												
TOTAL	-15,900,000	-7,800,000	-1,300,000									

## **CP0364 Master Plan for Recreation Amenities**

	Priority	Manager	Available Balaı	nce YT	D Expense	Encu	mbrances				Council Go	oal		
CP0364	Recommended	Fisher	4,697		302			Thriving	Mountain To	own				
			Des	cription								Comme	nts	
	Future Fund	ding	Adjust	Total	Adjust	Total	Adjust	Total	Adjust	Total	Adjust	Total	Adjust	Total
			FY 2022	FY 2022	FY 2023	FY 2023	FY 2024	FY 2024	FY 2025	FY 2025	FY 2026	FY 2026	FY 2027	FY 2027
031400 CIF	P FUND * IMP FEE-OPE	N SPACE	100,000	100,000										
031475 CIF	P FUND * TRANSFER FR	ROM GENERAL FUND	)											
TOTAL			100,000	100,000										

## CP0371 C1 - Quinns WTP to Boothill - Phase 1

	Priority	Manager	Available Balance	YTD Expense	Encumbrances	Council Goal
CP0371	Recommended	McAffee	-981,767	760,890		Preserving & Enhancing the Natural Environment

Description Comments

	Future Funding	Adjust FY 2022	Total FY 2022	Adjust FY 2023	Total FY 2023	Adjust FY 2024	Total FY 2024	Adjust FY 2025	Total FY 2025	Adjust FY 2026	Total FY 2026	Adjust FY 2027	Total FY 2027
(	051481 Water Fund * WATER SERVICE FEES		1,110,000										
(	051543 WATER FUND * 2020 WATER REVENUE BONDS	273,276	273,276										
(	051544 WATER FUND * 2021 WATER REVENUE BONDS	1,002,474	1,002,474										
ì	ΤΟΤΔΙ	1 275 750	2 385 750										

## **CP0372 Regionalization Fee**

	Priority	Manager	Available Balar	ole Balance YTD Expense Encumbrances Cour										
CP0372	Recommended	McAffee	200,000		200,000			Preservir	ig & Enhanc	ing the Natu	ıral Environn	nent		
			Des	cription								Commer	nts	
	Future Fund	ding	Adjust FY 2022	Total FY 2022	Adjust FY 2023	Total FY 2023	Adjust FY 2024	Total FY 2024	Adjust FY 2025	Total FY 2025	Adjust FY 2026	Total FY 2026	Adjust FY 2027	Total FY 2027
051481 Water Fund * WATER SERVICE FEES 051543 WATER FUND * 2020 WATER REVENUE BONDS			)S	200,000		200,000		200,000		200,000		200,000	200,000	200,000

200,000

200,000

200,000

200,000 200,000 200,000

### **CP0375 LED Streets Lights Phase I**

	Priority	Manager	Available Balanc	e YT	D Expense	Encui	mbrances				Council Go	al		
CP0375	Recommended	Dayley	-15,882			2	2,799	Preservir	ıg & Enhanci	ing the Natu	ral Environn	nent		
			Descr	ription								Comments		
	Future Fun	Adjust FY 2022 F	Total Y 2022	Adjust FY 2023	Total FY 2023	Adjust FY 2024	Total FY 2024	Adjust FY 2025	Total FY 2025	Adjust FY 2026	Total FY 2026	Adjust FY 2027	Total FY 2027	
031450 CIF	P Fund * BEGINNING B		50,000											
ΤΟΤΔΙ				50 000										

## **CP0378 Legal Software for Electronic Document M**

	Priority	Manager	Available Balance	YTD Expense	Encumbrances		Council Goal
CP0378	Recommended	Robertson				Engaged & Effective Govern	nment & Citizenry
			Description	n			Comments

Future Funding	Adjust	Total										
	FY 2022	FY 2022	FY 2023	FY 2023	FY 2024	FY 2024	FY 2025	FY 2025	FY 2026	FY 2026	FY 2027	FY 2027

031475 CIP FUND \* TRANSFER FROM GENERAL FUND

35,000

200,000

XXXXXX Unspecified

TOTAL

	Future Funding	Adjust	Total										
		FY 2022	FY 2022	FY 2023	FY 2023	FY 2024	FY 2024	FY 2025	FY 2025	FY 2026	FY 2026	FY 2027	FY 2027
TOTAL			35,000										

**CP0382 Transit Onboard Security Cameras** 

	Priority	Manager	Available Balance	YTD Expense	Encumbrances	Council Goal
CP0382	Recommended	Collins	98,684			Engaged & Effective Government & Citizenry

	De:	scription								Comme	nts	
F			A 11 .		A 11		A 11 .	<b>T</b> . 1				
Future Funding	Adjust	Total	Adjust	Total	Adjust	Total	Adjust	Total	Adjust	Total	Adjust	Total
	FY 2022	FY 2022	FY 2023	FY 2023	FY 2024	FY 2024	FY 2025	FY 2025	FY 2026	FY 2026	FY 2027	FY 2027
057458 Transit Fund * FEDERAL GRANTS												
057479 Transit Fund * TRANSIT SALES TAX	-48,684	-48,684										
TOTAL	-48,684	-48,684										

**CP0383 Transit Onboard Wi-Fi** 

	Priority	Manager	Available Balar	nce YT	ce YTD Expense Encumbrances Council Goal									
CP0383	Recommended	Collins	44,000					Engaged	& Effective	Government	& Citizenry			
			Des	cription								Comme	nts	
	Future Fund	ding	Adjust	Total	Adjust	Total	Adjust	Total	Adjust	Total	Adjust	Total	Adjust	Total
			FY 2022	FY 2022	FY 2023	FY 2023	FY 2024	FY 2024	FY 2025	FY 2025	FY 2026	FY 2026	FY 2027	FY 2027
057458 Tra	ansit Fund * FEDERAL (	GRANTS												
057479 Tra	ansit Fund $*$ TRANSIT S	SALES TAX	-44,000	-44,000										
TOTAL			-44 000	-44 000										

**CP0385 Park Avenue Reconstruction** 

	Priority	Manager	Available Balance	YTD Expense	Encumbrances	Council Goal
CP0385	Recommended	Robertson, J.	4,382,406	53,992		Thriving Mountain Town

Future Funding	Adjust FY 2022	Total FY 2022	Adjust FY 2023	Total FY 2023	Adjust FY 2024	Total FY 2024	Adjust FY 2025	Adjust FY 2026	,	Total FY 2027
031451 CIP Fund * BOND PROCEEDS										

031475 CIP FUND \* TRANSFER FROM GENERAL FUND 031499 CIP FUND \* ADDITIONAL RESORT SALES TAX 057483 TRANSIT FUND \* THIRD QUARTER COUNTY TAX

747,100 -1,503,420 746,580

TOTAL 747,100 -1,503,420 746,580

CP0386 Recreation Building in City Park

	Priority	Manager	Available Balance	YTD Expense	Encumbrances	Council Goal
CP0386	Recommended	Fisher	241,383			Thriving Mountain Town

Description Comments

Future Funding	Adjust	Total										
	FY 2022	FY 2022	FY 2023	FY 2023	FY 2024	FY 2024	FY 2025	FY 2025	FY 2026	FY 2026	FY 2027	FY 2027

031400 CIP FUND \* IMP FEE-OPEN SPACE

031401 CIP FUND \* IMP FEE-PUBLIC SAFETY

031475 CIP FUND \* TRANSFER FROM GENERAL FUND

033475 LOWER PARK RDA \* TRANSFER FROM GENERAL

**FUND** 

033529 LOWER PARK RDA \* LPA RDA ANTICIPATED DEBT 4,200,000

Description

TOTAL 4,200,000

**CP0388 Parking Deck Coating Replacement** 

	Priority	Manager	Available Balance	YTD Expense	Encumbrances	Council Goal
CP0388	Recommended	Wasden	32,721			Thriving Mountain Town

Description Comments

Comments

Future Funding	Adjust FY 2022	Total FY 2022	Adjust FY 2023	Total FY 2023	Adjust FY 2024	Total FY 2024	Adjust FY 2025	Total FY 2025	Adjust FY 2026	Total FY 2026	Adjust FY 2027	Total FY 2027
057479 Transit Fund * TRANSIT SALES TAX	-87,721	-32,721	-55,000									
058489 PARKING FUND * GARAGE REVENUE	87,721	87,721	55,000	55,000								
TOTAL		55,000		55,000								

## **CP0389 MIW Treatment**

	Priority	Manager	Available Balance	YTD Expense	Encumbrances	Council Goal
CP0389	Recommended	McAffee	17,277,244	23,162,525	-689	Preserving & Enhancing the Natural Environment

Description Comments

Future Funding	Adjust	Total	Adjust	Total	Adjust	Total	Adjust	Total	Adjust	Total	Adjust	Total
	FY 2022	FY 2022	FY 2023	FY 2023	FY 2024	FY 2024	FY 2025	FY 2025	FY 2026	FY 2026	FY 2027	FY 2027
051481 Water Fund * WATER SERVICE FEES	-65,157,767	-36,957,767	-10,600,000		250,000	250,000	260,000	260,000	270,400	270,400	281,216	281,216
051543 WATER FUND * 2020 WATER REVENUE BONDS	28,605,029	28,605,029										
051544 WATER FUND * 2021 WATER REVENUE BONDS	36,552,738	36,552,738	20,094,153	20,094,153								
TOTAL		28,200,000	9,494,153	20,094,153	250,000	250,000	260,000	260,000	270,400	270,400	281,216	281,216

## **CP0390 QJWTP Treatment Upgrades**

	Priority	Manager	Available Balance	YTD Expense	Encumbrances	Council Goal
CP0390	Recommended	McAffee	624,005	106,920		Preserving & Enhancing the Natural Environment

Description Comments

Future Funding	Adjust	Total										
	FY 2022	FY 2022	FY 2023	FY 2023	FY 2024	FY 2024	FY 2025	FY 2025	FY 2026	FY 2026	FY 2027	FY 2027

051481 Water Fund \* WATER SERVICE FEES

051543 WATER FUND \* 2020 WATER REVENUE BONDS

051544 WATER FUND \* 2021 WATER REVENUE BONDS

TOTAL

**CP0392 Distribution Zoning Meters** 

	Priority	Manager	Available Balance	YTD Expense	Encumbrances	Council Goal
CP0392	Recommended	McAffee	-13,055	4,697		Preserving & Enhancing the Natural Environment

CI 0332	Recommended	MONITOC	13,033		1,037			i icaci viii	g & Elillaria	ing the Nata	rai Environii	icric		
						Commer	nts							
	Future Fundin	ng	Adjust FY 2022	Total FY 2022	Adjust FY 2023	Total FY 2023	Adjust FY 2024	Total FY 2024	Adjust FY 2025	Total FY 2025	Adjust FY 2026	Total FY 2026	Adjust FY 2027	Total FY 2027
051531 W	Vater Fund * WATER SERVI VATER FUND * ENERGY SEF Unspecified		13,055	13,055										
TOTAL			13,055	13,055										

**CP0393 Energy Projects** 

	Priority	Manager	Available Balance	YTD Expense	Encumbrances	Council Goal
CP0393	Recommended	McAffee	460,203	48,870		Preserving & Enhancing the Natural Environment

Comments

Description

						,						
Future Funding	Adjust	Total										
	FY 2022	FY 2022	FY 2023	FY 2023	FY 2024	FY 2024	FY 2025	FY 2025	FY 2026	FY 2026	FY 2027	FY 2027
051481 Water Fund * WATER SERVICE FEES 051531 WATER FUND * ENERGY SERVICE FEE		200,000		200,000		200,000		200,000		200,000	208,000	208,000
051543 WATER FUND * 2020 WATER REVENUE BONDS		200,000		200,000		200,000		200,000		200,000	200,000	200,000
XXXXXX Unspecified												
TOTAL		200,000		200,000		200,000		200,000		200,000	208,000	208,000

## CP0396 Park Ave SD

	Priority	Manager	Available Balance	YTD Expense	Encumbrances	Council Goal	
CP0396	Recommended	McAffee				Preserving & Enhancing the Natural Environment	
			Description	n		Cor	mments

Future Funding	Adjust FY 2022	Total FY 2022	Adjust FY 2023	Total FY 2023	Adjust FY 2024	Total FY 2024	Adjust FY 2025	Total FY 2025	Adjust FY 2026	Total FY 2026	Adjust FY 2027	Total FY 2027
031499 CIP FUND * ADDITIONAL RESORT SALES TAX 052530 STORM WATER FUND * STORM WATER SERVICE FEE		750,000										
XXXXXX Unspecified		750,000										

**CP0397 Vehicle and Equipment Replacement** 

	Priority	Manager AV	aliable Bala	ince YI	D Expense	Encui	mbrances				Council Go	oai		
CP0397	Recommended	McAffee	210,000					Engaged	& Effective	Government	& Citizenry			
			De	scription								Comme	nts	
														,
	Future Fun	ding	Adjust	Total	Adjust	Total	Adjust	Total	Adjust	Total	Adjust	Total	Adjust	Total
			FY 2022	FY 2022	FY 2023	FY 2023	FY 2024	FY 2024	FY 2025	FY 2025	FY 2026	FY 2026	FY 2027	FY 2027

031499 CIP FUND \* ADDITIONAL RESORT SALES TAX -160,000 052530 STORM WATER FUND \* STORM WATER SERVICE 70,000 70,000 160,000 160,000 72,100 74,263 76,491 76,491 FEE XXXXXX Unspecified

TOTAL 70,000 70,000 160,000 72,100 74,263

### CP0401 Downtown Projects Plazas

CI UTU	T DOWINGWI	i i iojecis i	<u>IUZU3</u>											
	Priority	Manager	Available Bala	nce Y1	D Expense	Encu	mbrances				Council Go	al		
CP0401	Recommended	Twombly	60,605					Thriving	Mountain To	own				
			Des	scription								Comme	nts	
	Future Fund	ding	Adjust FY 2022	Total FY 2022	Adjust FY 2023	Total FY 2023	Adjust FY 2024	Total FY 2024	Adjust FY 2025	Total FY 2025	Adjust FY 2026	Total FY 2026	Adjust FY 2027	Total FY 2027
	P FUND * ADDITIONAL P FUND * 2017 SALES T			60,605										
ΤΩΤΔΙ	60 605													

### **CP0402 Additional Downtown Projects**

	Priority	Manager	Available Balance	YTD Expense	Encumbrances	Council Goal
CP0402	Recommended	Twombly				Thriving Mountain Town

Description	C
LIGCCINTION	COMMENTS

Future Funding	Adjust	Total	Adjust	Total	Adjust	Total	Adjust	Total	Adjust	Total	Adjust	Total
	FY 2022	FY 2022	FY 2023	FY 2023	FY 2024	FY 2024	FY 2025	FY 2025	FY 2026	FY 2026	FY 2027	FY 2027
031499 CIP FUND * ADDITIONAL RESORT SALES TAX	99 CIP FUND * ADDITIONAL RESORT SALES TAX 500,000			1,200,000								
TOTAL		500,000		1,200,000								

### **CP0405 Golf Building**

	Priority	Manager	Available Balance	YTD Expense	Encumbrances	Council Goal
CP0405	Recommended	McAffee	714,616			Engaged & Effective Government & Citizenry

Description Comments

Future Funding	Adjust	Total										
	FY 2022	FY 2022	FY 2023	FY 2023	FY 2024	FY 2024	FY 2025	FY 2025	FY 2026	FY 2026	FY 2027	FY 2027

033529 LOWER PARK RDA \* LPA RDA ANTICIPATED DEBT

051481 Water Fund \* WATER SERVICE FEES

-714,616 -714,616

057479 Transit Fund \* TRANSIT SALES TAX

TOTAL -714,616 -714,616

### **CP0406 Central Park**

	Priority	Manager	Available Balance	YTD Expense	Encumbrances	Council Goal
CP0406	Recommended	Glidden	-784			Inclusive & Healthy Community
		Comments				

Future Funding	Adjust	Total										
	FY 2022	FY 2022	FY 2023	FY 2023	FY 2024	FY 2024	FY 2025	FY 2025	FY 2026	FY 2026	FY 2027	FY 2027
031473 CIP Fund * SALE OF ASSETS	10,000	10,000										
031532 CIP FUND * 2017 SALES TAX BONDS	-20,455	-20,455										
033529 LOWER PARK RDA * LPA RDA ANTICIPATED DEBT	784	784										
TOTAL	-9,671	-9,671										

## CP0411 SR 248/US 40 Park and Ride Lot

	Priority	Manager	Available Balance	YTD Expense	Encumbrances	Council Goal
CP0411	Recommended	Collins	1,786,648	140,994		Thriving Mountain Town

Description Comments

Future Funding	Adjust	Total	Adjust	Total	Adjust	Total	Adjust	Total	Adjust	Total	Adjust	Total
	FY 2022	FY 2022	FY 2023	FY 2023	FY 2024	FY 2024	FY 2025	FY 2025	FY 2026	FY 2026	FY 2027	FY 2027
031482 CIP FUND * REGIONAL TRANSIT REVENUE												
057458 Transit Fund * FEDERAL GRANTS	3,850,932	3,850,932			-2,000,000							
057471 TRANSIT FUND * RESORT TAX - TRANS												
057479 Transit Fund * TRANSIT SALES TAX	662,733	662,733		300,000	360,000	360,000						
057482 Transit Fund * REGIONAL TRANSIT REVENUE	0	0										
057483 TRANSIT FUND * THIRD QUARTER COUNTY TAX					-400,000							
TOTAL	4,513,665	4,513,665		300,000	-2,040,000	360,000						

### **CP0412 PC MARC Tennis Court Resurface**

<u> </u>		10111110 000	TIT KOJOTIG	<u> </u>										
	Priority	Manager	Available Bala	nce YT	D Expense	Encu	mbrances				Council Go	oal		
CP0412	Recommended	Fisher	39,135		3,365			Thriving	Mountain To	own				
	Description											Comme	nts	
	Future Fund	ding	Adjust FY 2022	Total FY 2022	Adjust FY 2023	Total FY 2023	Adjust FY 2024	Total FY 2024	Adjust FY 2025	Total FY 2025	Adjust FY 2026	Total FY 2026	Adjust FY 2027	Total FY 2027
031451 CII	Fund * BOND PROCE	EDS												
031475 CII	FUND * TRANSFER FF	ROM GENERAL FUND		30,000										
TOTAL			100,000	130,000		30,000								

**CP0415 Mobile Control** 

	Priority	Manager	Available Balance	YTD Expense	Encumbrances	Council Goal
CP0415	Recommended	Robertson	20,588	9,312		Engaged & Effective Government & Citizenry

Description Comments

**Future Funding** Adjust Total Adjust Total Adjust Total Adjust Total Adjust Total Adjust Total FY 2022 FY 2022 FY 2023 FY 2023 FY 2024 FY 2024 FY 2025 FY 2025 FY 2026 FY 2026 FY 2027 FY 2027

031475 CIP FUND \* TRANSFER FROM GENERAL FUND

051481 Water Fund \* WATER SERVICE FEES

052530 STORM WATER FUND \* STORM WATER SERVICE

FEE

055459 Golf Fund \* GOLF FEES

057479 Transit Fund \* TRANSIT SALES TAX

XXXXXX Unspecified

TOTAL

**CP0416 Windows 10 Client Licenses** 

	Priority	Manager	Available Balance	YTD Expense	Encumbrances	Council Goal
CP0410	5 Recommended	Robertson	13,480			Engaged & Effective Government & Citizenry

Description Comments

**Future Funding** Adjust Total Adjust Total Adjust Total Adjust Total Adjust Total Adjust Total FY 2022 FY 2022 FY 2023 FY 2023 FY 2024 FY 2024 FY 2025 FY 2025 FY 2026 FY 2026 FY 2027 FY 2027

031475 CIP FUND \* TRANSFER FROM GENERAL FUND

051481 Water Fund \* WATER SERVICE FEES

052530 STORM WATER FUND \* STORM WATER SERVICE

FEE

055459 Golf Fund \* GOLF FEES

057479 Transit Fund \* TRANSIT SALES TAX

XXXXXX Unspecified

TOTAL

#### **CP0418 JSSD Interconnection Improvements**

	Priority	Manager	Available Bal	ance \	/TD Expense	Encur	mbrances				Council Go	al		
P0418	Recommended	McAffee	146,686					Preservin	g & Enhanci	ing the Natu	ıral Environn	nent		
			De	scription								Commer	nts	
	Future Fund	ding	Adjust FY 2022	Total FY 2022	Adjust FY 2023	Total FY 2023	Adjust FY 2024	Total FY 2024	Adjust FY 2025	Total FY 2025	Adjust FY 2026	Total FY 2026	Adjust FY 2027	Total FY 2027
	ater Fund * WATER SER ATER FUND * 2020 WAT		os				90,000	90,000	180,000	180,000		180,000	180,000	180,00
OTAL	051543 WATER FUND * 2020 WATER REVENUE BONDS													
							90,000	90,000	180,000	180,000	180,000	180,000	180,000	180,00
							90,000	90,000	180,000	180,000	180,000	180,000	180,000	180,00
	9 VMS Signs						90,000	90,000	180,000	180,000	180,000	180,000	180,000	180,00
	9 VMS Signs Priority	Manager	Available Bal	ance \	/TD Expense	Encur	90,000 mbrances	90,000	180,000		Council Go		180,000	180,000
CP041			Available Bal 81,152	ance \	/TD Expense	Encur			180,000 Mountain To				180,000	180,00
CP041	Priority	Manager	81,152	ance \	/TD Expense	Encur								180,00
	Priority	Manager	81,152		/TD Expense	Encur						pal		180,000

057479 Transit Fund \* TRANSIT SALES TAX -21,152 -21,152

057482 Transit Fund \* REGIONAL TRANSIT REVENUE 057483 TRANSIT FUND \* THIRD QUARTER COUNTY TAX

TOTAL -21,152 -21,152

#### CP0420 Enhanced Bus Stops at Fresh Market and P

	Priority	Manager	Available Bala	nce Y	TD Expense	Encu	mbrances				Council Go	al		
CP0420	Recommended	Collins	522,110		83,020	1	5,695	Thriving	Mountain To	own				
	Description											Comme	nts	
	Future Fund	ding	Total FY 2022	Adjust FY 2023	Total FY 2023	Adjust FY 2024	Total FY 2024	Adjust FY 2025	Total FY 2025	Adjust FY 2026	Total FY 2026	Adjust FY 2027	Total FY 2027	
031451 CIP	Fund * BOND PROCEE	EDS	250,000	250,000										

Future Funding	Adjust	Total	Adjust	Total	Adjust	Total	Adjust	Total	Adjust	Total	Adjust	Total
	FY 2022	FY 2022	FY 2023	FY 2023	FY 2024	FY 2024	FY 2025	FY 2025	FY 2026	FY 2026	FY 2027	FY 2027
031482 CIP FUND * REGIONAL TRANSIT REVENUE												
057451 Transit Fund * BOND PROCEEDS	-500,000	-500,000										
057458 Transit Fund * FEDERAL GRANTS	1,606,131	1,606,131										
057479 Transit Fund * TRANSIT SALES TAX												
057482 Transit Fund * REGIONAL TRANSIT REVENUE	51,673	51,673										
057483 TRANSIT FUND * THIRD QUARTER COUNTY TAX	298,327	298,327										
TOTAL	1,706,131	1,706,131										

**CP0422 Electrical Generator Upgrades** 

TOTAL

<del></del>		<del></del>	<u> </u>												
	Priority	Manager	Available Bala	nce Y	TD Expense	Encu	mbrances				Council Go	al			
CP0422	Recommended	Robertson						Engaged	& Effective	Government	& Citizenry				
				Description Comments											
				Comme	nts										
	Future Fun	Total	Adjust	Total	Adjust	Total	Adjust	Total	Adjust	Total					
		FY 2023	FY 2024	FY 2024	FY 2025	FY 2025	FY 2026	FY 2026	FY 2027	FY 2027					
038453 EQ	UIP RPLCMNT FUND *	COMPUTER REPAIR					64,000	64,000	34,000	34,000					

64,000

64,000

34,000

34,000

**CP0426 Electric Bus Charger at Kimball Junction** 

	Priority	Manager	Available Bala	nce Y	TD Expense	Encu	mbrances				Council Go	oal		
CP0426	Recommended	Fjelsted	-269,014					Engaged	& Effective	Governmen	t & Citizenry	,		
	Description												nts	
	Future Fund	ding	Adjust FY 2022	Total FY 2022	Adjust FY 2023	Total FY 2023	Adjust FY 2024	Total FY 2024	Adjust FY 2025	Total FY 2025	Adjust FY 2026	Total FY 2026	Adjust FY 2027	Total FY 2027
	ansit Fund * FEDERAL G ansit Fund * TRANSIT S	_	215,211	215,211										
057482 Tra	ansit Fund * REGIONAL	TRANSIT REVENUE	53,803	53,803	}									
TOTAL			269,014	269,014	ł I									

**CP0428 Electric Bus Charging Station at Old Tow** 

	Priority	Manager	Available Balar	nce Y	TD Expense	Encur	mbrances				Council Go	oal		
CP0428	Recommended	Knotts	-317,394		3,552			Thriving	Mountain To	wn				
						-								
			Des	cription			Comments							
	Francisco Francisco	J! a.	عدد:ام ۸	Takal	۸ ما: مـــــــــــــــــــــــــــــــــ	Tatal	A alt a.t	Takal	۸ ما:، ، مد	Takal	۸ ما: مــــــــــــــــــــــــــــــــــ	Tatal	۸ ما: مـد	Tatal

Future Funding	Adjust FY 2022	Total FY 2022	Adjust FY 2023	Total FY 2023	Adjust FY 2024	Total FY 2024	Adjust FY 2025	Total FY 2025	Adjust FY 2026	Total FY 2026	Adjust FY 2027	Total FY 2027
057458 Transit Fund * FEDERAL GRANTS	116,883	116,883										
057479 Transit Fund * TRANSIT SALES TAX	171,495	171,495										
057482 Transit Fund * REGIONAL TRANSIT REVENUE	29,015	29,015										
TOTAL	317,393	317,393										

### **CP0429 Arts and Culture District**

	Priority	Manager	Available Balar	nce Y	TD Expense	Encu	mbrances				Council Go	al		
CP0429	Recommended	Everitt	6,203,663		139,987			Inclusive	& Healthy C	ommunity				
			Des	cription		Comments								
	Future Fun	ding	Adjust	Total	Adjust	Total	Adjust	Total	Adjust	Total	Adjust	Total	Adjust	Total

	FY 2022	FY 2022	FY 2023	FY 2023	FY 2024	FY 2024	FY 2025	FY 2025	FY 2026	FY 2026	F١
031532 CIP FUND * 2017 SALES TAX BONDS											
031533 CIP FUND * TRANSIENT ROOM TAX	326,233	326,233	450,000	450,000							
031536 CIP FUND * SALE OF PROPERTY	-6,529,896	-6,529,896									

### **CP0430 Treasure Hill & Armstrong**

	Priority	Manager	Available Balance	YTD Expense	Encumbrances	Council Goal
CP0430	Recommended	Briggs	1.431.855	66,063		Inclusive & Healthy Community

Description	Comments
-------------	----------

**Future Funding** Adjust Total Adjust Total Adjust Adjust Adjust Adjust Total Total Total Total FY 2027 FY 2022 FY 2022 FY 2023 FY 2023 FY 2024 FY 2024 FY 2025 FY 2025 FY 2026 FY 2026 FY 2027 -1,000,000 -1,000,000

031473 CIP Fund \* SALE OF ASSETS

031475 CIP FUND \* TRANSFER FROM GENERAL FUND

031532 CIP FUND \* 2017 SALES TAX BONDS

031538 CIP FUND \* 2019 GO BONDS

031539 CIP FUND \* 2019 SALES TAX BONDS 288,192 288,192

031542 CIP FUND \* 2020 GO BONDS

XXXXXX Unspecified

-711,808 -711,808 TOTAL

#### CP0432 Office 2016 Licenses

	Priority	Manager	Available Bala	nce Y	ΓD Expense	Encu	mbrances				Council Go	al		
CP0432	Recommended	Robertson	223,196		14,400			Engaged	& Effective	Government	& Citizenry			
			Des	scription								Comme	nts	
	Future Fun	ding	Adjust	Total	Adjust	Total	Adjust	Total	Adjust	Total	Adjust	Total	Adjust	Total
			FY 2022	FY 2022	FY 2023	FY 2023	FY 2024	FY 2024	FY 2025	FY 2025	FY 2026	FY 2026	FY 2027	FY 2027
-	INNS FUND * ADMINIS FUND * TRANSFER F		1	116,488										

051467 Water Fund \* OTHER MISCELLANEOUS 057479 Transit Fund \* TRANSIT SALES TAX

XXXXXX Unspecified

TOTAL 116,488

#### **CP0435 GIS Satellite Imagery Multi-Spectral**

	Priority	Manager	Available Balance	YTD Expense	Encumbrances	Council Goal				
CP0435	Recommended	Robertson	6,000			eserving & Enhancing the Natural Environment				
		Cor	mments							

Future Funding	Adjust FY 2022	Total FY 2022	Adjust FY 2023	Total FY 2023	Adjust FY 2024	Total FY 2024	Adjust FY 2025	Total FY 2025	Adjust FY 2026	Total FY 2026	Adjust FY 2027	Total FY 2027
031475 CIP FUND * TRANSFER FROM GENERAL FUND XXXXXX Unspecified												
TOTAL												

**CP0438 Remodel for Transit Driver Housing** 

01 0 10	o kemeaci i	oi ii aiisii E	7117 CT 11005	<u>9</u>										
	Priority	Manager	Available Balan	ce YT	D Expense	Encu	mbrances				Council Go	al		
CP0438	Recommended	Fjelsted	359,451		-25,556			Thriving	Mountain To	own				
			Dose	winting								Camana	n+o	
			Desc	cription								Comme	nts	
	Futuro Fun	dina	Adiust	Total	Adjust	Total	Adjust	Total	Adjust	Total	Adjust	Total	Adjust	Total
	Future Fun	aing	Adjust FY 2022	FY 2022	FY 2023	FY 2023	FY 2024	FY 2024	FY 2025	FY 2025	FY 2026		FY 2027	FY 2027
057479 Tra	ansit Fund * TRANSIT S	SALES TAX	-359,451	-359,451										
TOTAL	OTAL			-359,451										

## CP0439 Bonanza Drive Multi-Modal and Street Imp

	Priority	Manager	Available Balar	nce YT	D Expense	Encu	mbrances				Council Go	al		
CP0439	Recommended	Collins	329,000					Thriving	Mountain To	own				
			Des	cription								Comme	nts	
	Future Fund	ding	Adjust FY 2022	Total FY 2022	Adjust FY 2023	Total FY 2023	Adjust FY 2024	Total FY 2024	Adjust FY 2025	Total FY 2025	Adjust FY 2026	Total FY 2026	Adjust FY 2027	Total FY 2027
057471 TR 057482 Tra	P FUND * REGIONAL TF ANSIT FUND * RESORT Insit Fund * REGIONAL ANSIT FUND * THIRD (	TAX - TRANS TRANSIT REVENUE		-29,000 300,000 271,000										

## **CP0440 Bike Share Improvements**

CP0440 Recommended Knotts 144,939 Thriving Mountain Town		Priority	Manager	Available Balance	YTD Expense	Encumbrances	Council Goal
<b>3</b>	CP0440	Recommended	Knotts	144,939			Thriving Mountain Town

Description	Commonto
Description	Comments

Future Funding	Adjust	Total	Adjust	Total	Adjust	Total	Adjust	Total	Adjust	Total	Adjust	Total
	FY 2022	FY 2022	FY 2023	FY 2023	FY 2024	FY 2024	FY 2025	FY 2025	FY 2026	FY 2026	FY 2027	FY 2027
057455 TRANSIT FUND * DOT	-100,000	-100,000										
057471 TRANSIT FUND * RESORT TAX - TRANS	-25,000	-25,000										
057479 Transit Fund * TRANSIT SALES TAX												
057482 Transit Fund * REGIONAL TRANSIT REVENUE	40,061	40,061										
057483 TRANSIT FUND * THIRD QUARTER COUNTY TAX		60,000										
TOTAL	-84,939	-24,939										

## **CP0441 Transportation Demand Management Program**

	Priority	Manager	Available Balance	YID Expense	Encumbrances	Council Goal
CP0441	Recommended	Collins	115,746	18,244		Thriving Mountain Town

Description Comments

Future Funding	Adjust FY 2022	Total FY 2022	Adjust FY 2023	Total FY 2023	Adjust FY 2024	Total FY 2024	Adjust FY 2025	Total FY 2025	Adjust FY 2026	Total FY 2026	Adjust FY 2027	Total FY 2027
057450 Transit Fund * BEGINNING BALANCE	-6,499	-6,499										
057475 TRANSIT FUND * TRANSFER FROM GENERAL FUND 057479 Transit Fund * TRANSIT SALES TAX	-9,470	-9,470										
057482 Transit Fund * REGIONAL TRANSIT REVENUE	-43,277	-43,277										
057483 TRANSIT FUND * THIRD QUARTER COUNTY TAX		70,000		70,000		70,000	-70,000		-70,000			
TOTAL	-59,246	10,754		70,000		70,000	-70,000		-70,000			

## **CP0442 MIW Offsite Improvements**

	Priority	Manager	Available Balance	YTD Expense	Encumbrances	C	Council Goal	ı
CP0442	Recommended	McAffee	9,494,153			Preserving & Enhancing the Natura	ıral Environment	
			Docarintia				Commonts	

Future Funding	Adjust FY 2022	Total FY 2022	Adjust FY 2023	Total FY 2023	Adjust FY 2024	Total FY 2024	Adjust FY 2025	Total FY 2025	Adjust FY 2026	Total FY 2026	Adjust FY 2027	Total FY 2027
051481 Water Fund * WATER SERVICE FEES	-9,494,153	-9,494,153										
TOTAL	-9,494,153	-9,494,153										

#### **CP0443 West Neck Tank**

OI OTT	10 11 C SI 11 C C I	<u> </u>												
	Priority	Manager	Available Bala	nce Y1	TD Expense	Encu	mbrances				Council Go	oal		
CP0443	Recommended	McAffee	1,398,914					Preservir	ng & Enhanc	ing the Nati	ıral Environr	nent		
			Des	scription								Comme	nts	
	Future Fund	ding	Adjust FY 2022	Total FY 2022	Adjust FY 2023	Total FY 2023	Adjust FY 2024	Total FY 2024	Adjust FY 2025	Total FY 2025	Adjust FY 2026	Total FY 2026	Adjust FY 2027	Total FY 2027
051481 Wa	ater Fund * WATER IMP ater Fund * WATER SER ATER FUND * 2020 WAT	VICE FEES		1,250,000		1,250,000								
TOTAL				1,250,000		1,250,000								

#### CP0444 SR 248 New Tunnel

CI UT	<del>17 3K 270 NC</del>	W TOTTICE												
	Priority	Manager	Available Balar	nce Y	TD Expense	Encu	mbrances				Council Go	oal		
CP0444	Recommended	Collins	1,475,339		9,817			Preservir	ng & Enhanc	ing the Natu	ıral Environn	nent		
			Des	cription								Comme	nts	
	Future Fun	ding	Adjust	Total	Adjust	Total	Adjust	Total	Adjust	Total	Adjust	Total	Adjust	Total
			FY 2022	FY 2022	FY 2023	FY 2023	FY 2024	FY 2024	FY 2025	FY 2025	FY 2026	FY 2026	FY 2027	FY 2027
031482 CI	P FUND * REGIONAL T	RANSIT REVENUE	-1,475,339	-1,475,339										
057483 TR	ANSIT FUND * THIRD	QUARTER COUNTY TAX	Χ											
TOTAL			-1,475,339	-1,475,339										

## CP0445 Add Uphill Marsac Gate Above Chambers Av

	Priority	Manager	Available Bala	nce Y	D Expense	Encu	mbrances				Council Go	al		
CP0445	Recommended	Robertson, J.	50,000					Engaged	& Effective	Government	& Citizenry			
			Des	cription								Comme	nts	
	Future Fun	ding	Adjust	Total	Adjust	Total	Adjust	Total	Adjust	Total	Adjust	Total	Adjust	Total
			FY 2022	FY 2022	FY 2023	FY 2023	FY 2024	FY 2024	FY 2025	FY 2025	FY 2026	FY 2026	FY 2027	FY 2027
031475 CII	P FUND * TRANSFER FF	ROM GENERAL FUND	)	50,000										
TOTAL				50,000										

### CP0446 Loader

	Priority	Manager	Available Balar	nce Y	TD Expense	Encui	mbrances				Council Go	al		
CP0446	Recommended	Dayley	300,000					Engaged	& Effective	Governmen	t & Citizenry			
			Des	cription								Comme	nts	
	Future Fun	ding	Adjust FY 2022	Total FY 2022	Adjust FY 2023	Total FY 2023	Adjust FY 2024	Total FY 2024	Adjust FY 2025	Total FY 2025	Adjust FY 2026	Total FY 2026	Adjust FY 2027	Total FY 202
031475 CIF	P FUND * TRANSFER F	ROM GENERAL FUND		-300,000										
TOTAL			-300,000	-300,000										

#### **CP0447 EV Chargers**

<u>CPU44</u>	1/ EV Charge	<u>ers</u>												
	Priority	Manager	Available Balar	nce Y1	D Expense	Encu	mbrances				Council Go	oal		
CP0447	Recommended	Cartin	368,240		3,227			Preservin	ng & Enhanc	ing the Natu	ıral Environn	nent		
			Des	cription								Comme	nts	
	Future Fun	dina	Adjust	Total	Adjust	Total	Adjust	Total	Adjust	Total	Adjust	Total	Adjust	Total
	ratare ran	anig	FY 2022	FY 2022	FY 2023	FY 2023	FY 2024	FY 2024	FY 2025	FY 2025	FY 2026	FY 2026	FY 2027	FY 2027
	P Fund * OTHER CONT													
031475 CII	P FUND * TRANSFER FI	Rom General Funi	)											
TOTAL														

CP0450 Prospector Square/Rail Trail 2019

	Priority	Manager	Available Balan	ice Y	ΓD Expense	Encu	mbrances				Council Go	al		
CP0450	Recommended	Twombly	31,000					Preservir	ng & Enhanc	ing the Natu	ıral Environn	nent		
			Desc	cription								Comme	nts	
					_									
	Future Fund	ding	Adjust	Total	Adjust	Total	Adjust	Total	Adjust	Total	Adjust	Total	Adjust	Total
			FY 2022	FY 2022	FY 2023	FY 2023	FY 2024	FY 2024	FY 2025	FY 2025	FY 2026	FY 2026	FY 2027	FY 2027
031487 CIP	FUND * RESTAURANT	TAX												

CP0451 Round Valley Trail 2019

TOTAL

<u> </u>	i koona van	ic, nan ze	<u> </u>											
	Priority	Manager	Available Bala	nce Y	ΓD Expense	Encu	mbrances				Council Go	oal		
CP0451	Recommended	Twombly	10,000					Preservir	ng & Enhanc	ing the Natu	ıral Environn	nent		
			Des	cription								Comme	nts	
	Future Fund	ing	Adjust	Total	Adjust	Total	Adjust	Total	Adjust	Total	Adjust	Total	Adjust	Total
			FY 2022	FY 2022	FY 2023	FY 2023	FY 2024	FY 2024	FY 2025	FY 2025	FY 2026	FY 2026	FY 2027	FY 2027
031487 CIF	FUND * RESTAURANT	TAX												
ΤΟΤΔΙ														

CP0453 Old Town Access and Circulation Plan

CI UTS	old lowii	Access an	a Circulai	<u> </u>	<u> 4111</u>									
	Priority	Manager	Available Bala	nce Y	TD Expense	Encu	mbrances				Council Go	oal		
CP0453	Recommended	Collins	30,000					Thriving	Mountain To	own				
			De	scription								Comme	nts	
	Future Fun	ding	Adjust	Total	Adjust	Total	Adjust	Total	Adjust	Total	Adjust	Total	Adjust	Total
			FY 2022	FY 2022	FY 2023	FY 2023	FY 2024	FY 2024	FY 2025	FY 2025	FY 2026	FY 2026	FY 2027	FY 2027
033450 Lo	NOT Dark DDA * REGINI	NING BALANCE												

033450 Lower Park RDA \* BEGINNING BALANCE 034450 Main St RDA \* BEGINNING BALANCE

Future Funding	Adjust FY 2022	Total FY 2022	Adjust FY 2023	Total FY 2023	Adjust FY 2024	Total FY 2024	Adjust FY 2025	Total FY 2025	Adjust FY 2026	Total FY 2026	Adjust FY 2027	Total FY 2027
057450 Transit Fund * BEGINNING BALANCE												
057479 Transit Fund * TRANSIT SALES TAX												
TOTAL		30,000										

CP0454 Prospector Sq. Rail Trail Connector

	Priority	Manager	Available Bala	nce Y	TD Expense	Encu	mbrances				Council Go	oal		
CP0454	Recommended	Robertson, J.	-900		900			Thriving	Mountain To	own				
			Des	scription								Comme	nts	
	Future Fund	Adjust FY 2022	Total FY 2022	Adjust FY 2023	Total FY 2023	Adjust FY 2024	Total FY 2024	Adjust FY 2025	Total FY 2025	Adjust FY 2026	Total FY 2026	Adjust FY 2027	Total FY 2027	
031451 CIP Fund * BOND PROCEEDS 031499 CIP FUND * ADDITIONAL RESORT SALES TAX 40,000 40,000														

40,000

40,000

CP0455 Olympic Park Pathway Connector

<u> </u>	o Ciyinpic i	and i anni	a, comine	<u> </u>										
	Priority	Manager	Available Bala	nce Y1	D Expense	Encur	mbrances				Council Go	al		
CP0455	Recommended	Robertson, J.						Thriving	Mountain To	own				
			Dog	erintian								Camma	nto	
			Des	cription								Commer	its	
	Future Fun	ding	Adjust	Total	Adjust	Total	Adjust	Total	Adjust	Total	Adjust	Total	Adjust	Total
	Future Funding		FY 2022	FY 2022	FY 2023	FY 2023	FY 2024	FY 2024	FY 2025	FY 2025	FY 2026	FY 2026	FY 2027	FY 2027
031451 CIF	P Fund * BOND PROCE	EDS												
031499 CIF	P FUND * ADDITIONAL	RESORT SALES TAX	<b>(</b>		113,000	113,000								_
TOTAL					113,000	113,000						ı		

#### **CP0456 PC Heights Pathway**

	Priority	Manager	Available Balance	YTD Expense	Encumbrances	Council Goal
CP0456	Recommended	Robertson, J.				Thriving Mountain Town

	Des	cription								Comme	nts	
						1						
Future Funding	Adjust	Total	Adjust	Total	Adjust	Total	Adjust	Total	Adjust	Total	Adjust	Total
	FY 2022	FY 2022	FY 2023	FY 2023	FY 2024	FY 2024	FY 2025	FY 2025	FY 2026	FY 2026	FY 2027	FY 2027
031451 CIP Fund * BOND PROCEEDS												
031499 CIP FUND * ADDITIONAL RESORT SALES TAX			65,000	65,000								
TOTAL			65,000	65,000								

**CP0457 City AED Replacement and Maintenance** 

	Priority	Manager	Available Balance	YTD Expense	Encumbrances		Council Go	oal	
CP0457	Recommended	McComb				Inclusive & Healthy Commu	inity		
			Comments						

Future Funding	Adjust	Total										
	FY 2022	FY 2022	FY 2023	FY 2023	FY 2024	FY 2024	FY 2025	FY 2025	FY 2026	FY 2026	FY 2027	FY 2027
031475 CIP FUND * TRANSFER FROM GENERAL FUND												
031478 CIP Fund * TRANSFER FROM CIP												
038476 EQUIP RPLCMNT FUND * TRANSFER FROM	15,000	15,000	15,000	15,000	15,000	15,000	15,000	15,000	15,000	15,000	15,000	15,000
GENERAL FUND - EQUIPMENT												
TOTAL	15,000	15,000	15,000	15,000	15,000	15,000	15,000	15,000	15,000	15,000	15,000	15,000

CP0460 Bus lift

	Priority	Manager	Available Balance	YTD Expense	Encumbrances	Council Goal						
CP0460	Recommended	Dayley	50,000	Preserving & Enhancing the Natural Environment								
			Comments									

Future Funding	Adjust	Total										
	FY 2022	FY 2022	FY 2023	FY 2023	FY 2024	FY 2024	FY 2025	FY 2025	FY 2026	FY 2026	FY 2027	FY 2027

052530 STORM WATER FUND \* STORM WATER SERVICE

FEE

057479 Transit Fund \* TRANSIT SALES TAX 59,000 59,000

Future Funding	Adjust FY 2022	Total FY 2022	Adjust FY 2023	Total FY 2023	Adjust FY 2024	Total FY 2024	Adjust FY 2025	Total FY 2025	Adjust FY 2026	Total FY 2026	Adjust FY 2027	Total FY 2027
057489 TRANSIT FUND * GARAGE REVENUE												
058489 PARKING FUND * GARAGE REVENUE												
TOTAL	59,000	59,000										

**CP0465 SR-248 Corridor and Safety Improvement** 

	Priority	Manager A	vailable Bala	nce Y	TD Expense	Encu	mbrances				Council Go	oal		
CP0465	Recommended	Collins			·			Preservir	ng & Enhanci	ng the Natu	ıral Environr	nent		
			Des	scription								Comme	nts	
	Future Fund	ding	Total FY 2022	Adjust FY 2023	Total FY 2023	Adjust FY 2024	Total FY 2024	Adjust FY 2025	Total FY 2025	Adjust FY 2026	Total FY 2026	Adjust FY 2027	Total FY 2027	
031482 CIF 031490 CIF	FY 2022 FY 2022  31458 CIP Fund * FEDERAL GRANTS  31482 CIP FUND * REGIONAL TRANSIT REVENUE  31490 CIP FUND * COUNTY/SPECIAL DISTRICT  ONTRIBUTION					1,000,000								
057482 Tra	ANSIT FUND * DOT nnsit Fund * REGIONAL ANSIT FUND * THIRD (		5,348,554	5,348,554										

6,348,554 6,348,554

## **CP0466 Scheduling Software**

TOTAL

CI UTU	0400 Seriedoling Soriware													
	Priority	Manager	Available Balar	nce YT	D Expense	Encu	mbrances				Council Go	oal		
CP0466	Recommended	Collins	1,500					Thriving	Mountain To	own				
			Des	cription								Comme	nts	
	Future Fund	Adjust FY 2022	Total FY 2022	Adjust FY 2023	Total FY 2023	Adjust FY 2024	Total FY 2024	Adjust FY 2025	Total FY 2025	Adjust FY 2026	Total FY 2026	Adjust FY 2027	Total FY 2027	
057471 TR	ANSIT FUND * RESORT	TAX - TRANS	-1,500	-1,500										
057479 Tra	ansit Fund * TRANSIT S	SALES TAX	70,000	70,000										
TOTAL			68,500	68,500										

CP0469 Deer Valley Drive Bicycle and Pedestrian

	Priority	Manager	Available Bala	nce Y1	D Expense	Encui	mbrances				Council Go	oal		
CP0469	Recommended	Collins	197,821					Thriving	Mountain To	own				
			Des	cription								Comme	nts	
	Future Fund	ling	Adjust FY 2022	Total FY 2022	Adjust FY 2023	Total FY 2023	Adjust FY 2024	Total FY 2024	Adjust FY 2025	Total FY 2025	Adjust FY 2026	Total FY 2026	Adjust FY 2027	Total FY 2027
031482 CIP 031490 CIP CONTRIBUT 057458 Trai 057479 Trai 057482 Trai	Fund * Bond Procee Fund * Regional Tr Fund * County/Spec Fion nsit Fund * Federal G nsit Fund * Transit Foun nsit Fund * Regional Ansit Fund * Third Q	2,179 K	2,179		300,000									
TOTAL			2,179	2,179		300,000								

**CP0475 Wildfire Risk Mitigation and Mapping** 

	Priority	Manager	Available Bala	nce YT	D Expense	Encu	mbrances				Council Goal			
CP0475	Recommended	McComb	Thriving Mountain Town											
Description									Comments					
Future Funding			Adjust	Total	Adjust	Total	Adjust	Total	Adjust	Total	Adjust	Total	Adjust	Total
			FY 2022	FY 2022	FY 2023	FY 2023	FY 2024	FY 2024	FY 2025	FY 2025	FY 2026	FY 2026	FY 2027	FY 2027
031475 CIP FUND * TRANSFER FROM GENERAL FUND			250,000	250,000										
XXXXXX Ur	nspecified													
TOTAL			250,000	250,000										

# CP0478 Pathways along Silver King, Three Kings and Thaynes

	Priority	Manager	Available B	Available Balance YTD Expense Encumbrances Council Goal										
CP0478	Recommended	Robertson, J.						Thriving	Mountain To	own				
				Description								Comme	nts	
	Future Fun	ding	Adjus FY 202		Adjust FY 2023	Total FY 2023	Adjust FY 2024	Total FY 2024	Adjust FY 2025	Total FY 2025	Adjust FY 2026	Total FY 2026	Adjust FY 2027	Total FY 2027
031475 CIP 057458 Tra	PFund * State Contr PFUND * TRANSFER F Insit Fund * FEDERAL ( Insit Fund * TRANSIT (	ROM GENERAL FUND GRANTS	)							960,000				
TOTAL										960,000				

# **CP0483 LED Upgrade Quinn's Fields**

	Priority	Manager	Available Bala	nce Y1	D Expense	Encu	mbrances	nces Council Goal							
CP0483	Not Recommended	Fisher	-233,101		333,101			Preservir	g & Enhanc	ing the Natu	ıral Environn	nent			
			Des	cription								Comme	nts		
	Future Fund	ding	Adjust	Total	Adjust	Total	Adjust	Total	Adjust	Total	Adjust	Total	Adjust	Total	
		FY 2022	FY 2022	FY 2023	FY 2023	FY 2024	FY 2024	FY 2025	FY 2025	FY 2026	FY 2026	FY 2027	FY 2027		
031475 CI	P FUND * TRANSFER FF	ROM GENERAL FUND	-266,899	233,101											
XXXXXX U	nspecified														
TOTAL			-266,899	233,101											

# **CP0524 MARC Lifeguard Shack**

	Priority	Manager	Available Balance	YTD Expense	Encumbrances	Council Goal
CP0524	Recommended	Shaw				Inclusive & Healthy Community
		Comments				

Future Funding	Adjust FY 2022	Total FY 2022	Adjust FY 2023	Total FY 2023	Adjust FY 2024	Total FY 2024	Adjust FY 2025	Total FY 2025	Adjust FY 2026	Total FY 2026	Adjust FY 2027	Total FY 2027
031469 CIP FUND * RAP TAX	5,000	5,000										
TOTAL	5,000	5,000										

# **CP0525 MARC Cement Pad/Patio**

	Priority	Manager	Available Balance	YTD Expense	Encumbrances	Council Goal
CP0525	Recommended	Shaw	-30,000	30,000		Inclusive & Healthy Community

Description Comments

Future Funding	Adjust FY 2022	Total FY 2022	Adjust FY 2023	Total FY 2023	Adjust FY 2024	Total FY 2024	Adjust FY 2025	Total FY 2025	Adjust FY 2026	Total FY 2026	Adjust FY 2027	Total FY 2027
031469 CIP FUND * RAP TAX	30,000	,										
TOTAL	30,000	30,000										

## **CP0526 MARC Leisure Pool Water Feature**

	Priority	Manager	Available Balance	YTD Expense	Encumbrances	Council Goal
CP0526	Recommended	Shaw	30,452	22,548		Inclusive & Healthy Community
			Daganinsia			Comments

Ì	Future Funding	Adjust	Total										
		FY 2022	FY 2022	FY 2023	FY 2023	FY 2024	FY 2024	FY 2025	FY 2025	FY 2026	FY 2026	FY 2027	FY 2027
(	031475 CIP FUND * TRANSFER FROM GENERAL FUND												

TOTAL

# **CP0527 HOMESTAKE ROADWAY IMP & MULTI-USE TRAIL**

	Priority	Manager	Available Balance	YTD Expense	Encumbrances	Council Goal		
CP0527	Recommended	Robertson, J.	-37,209	37,209		Thriving Mountain Town	Thriving Mountain Town	
			Description	on		Comments		

Future Funding	Adjust	Total	Adjust	Total	Adjust	Total	Adjust	Total	Adjust	Total	Adjust	Total
	FY 2022	FY 2022	FY 2023	FY 2023	FY 2024	FY 2024	FY 2025	FY 2025	FY 2026	FY 2026	FY 2027	FY 2027
031451 CIP Fund * BOND PROCEEDS	-345,905		-783,836									
031499 CIP FUND * ADDITIONAL RESORT SALES TAX												
031532 CIP FUND * 2017 SALES TAX BONDS		132,218		1,052,523								
031533 CIP FUND * TRANSIENT ROOM TAX	345,905	345,905	783,836	783,836								
TOTAL		478,123		1,836,359								

# **CP0528 MUNCHKIN EXTN/MULTI TRAIL & WOODBINE IMP**

		Priority	Manager	Avail	lable Bala	nce Y	TD Expense	Encu	mbrances				Council Go	al		
CF	P0528	Recommended	Robertson, J.							Thriving	Mountain To	own				
					Des	cription								Comme	nts	
		Future Fun	ding		Adjust	Total	Adjust	Total	Adjust	Total	Adjust	Total	Adjust	Total	Adjust	Total
					FY 2022	FY 2022	FY 2023	FY 2023	FY 2024	FY 2024	FY 2025	FY 2025	FY 2026	FY 2026	FY 2027	FY 2027
03	31451 CIP	Fund * BOND PROCE	EDS				-238,232	50	-620,953							
03	31475 CIP	FUND * TRANSFER F	ROM GENERAL FUND	)						131,616						
03	31499 CIP	FUND * ADDITIONAL	RESORT SALES TAX													
03	31528 CIP	FUND * 2015 SALES	TAX BONDS					108,842		122,807						
03	31532 CIP	FUND * 2017 SALES	TAX BONDS							636,325						

238,232 238,232

620,953

1,511,701

620,953

# CP0530 Splash Pad

TOTAL

031533 CIP FUND \* TRANSIENT ROOM TAX

	Priority	Manager	Available Bala	nce YT	YTD Expense Encumbrances Council Goal												
CP0530	Recommended	Shaw	275,000					Inclusive	& Healthy C	Community							
			Comments														
	Future Fun	ding	Adjust	Total	Adjust	Total	Adjust	Total	Adjust	Total	Adjust	Total	Adjust	Total			
			FY 2022	FY 2022	FY 2023	FY 2023	FY 2024	FY 2024	FY 2025	FY 2025	FY 2026	FY 2026	FY 2027	FY 2027			

031400 CIP FUND \* IMP FEE-OPEN SPACE

275,000 275,000

031460 CIP Fund \* IMPACT FEES

	Future Funding	Adjust	Total										
		FY 2022	FY 2022	FY 2023	FY 2023	FY 2024	FY 2024	FY 2025	FY 2025	FY 2026	FY 2026	FY 2027	FY 2027
TOTA		275,000	275,000										

**CP0531 Prospector Park Improvements** 

CPUSS	i riospecio	<u>i raik imp</u>	<u>rovements</u>	<u> </u>										
	Priority	Manager	Available Bala	nce YT	D Expense	Encu	mbrances				Council Go	oal		
CP0531	Recommended	Shaw	-7,231		172,231			Inclusive	& Healthy (	Community				
			Des	cription								Comme	nts	
	Future Fund	ding	Adjust	Total	Adjust	Total	Adjust	Total	Adjust	Total	Adjust	Total	Adjust	Total
			FY 2022	FY 2022	FY 2023	FY 2023	FY 2024	FY 2024	FY 2025	FY 2025	FY 2026	FY 2026	FY 2027	FY 2027
031400 CIF	FUND * IMP FEE-OPE	N SPACE	165,000	165,000										
031469 CIF	FUND * RAP TAX		308,327	308,327										

473,327 473,327

# **CP0535 Santy Chairs Replacement**

TOTAL

	Priority	Manager	Available Bala	nce Y	TD Expense	Encur	mbrances				Council Go	al		
CP0535	Recommended	Twombly						Engaged	& Effective	Governmen	t & Citizenry			
			Des	scription								Comme	nts	
	Future Fun	ding	Adjust	Total	Adjust	Total	Adjust	Total	Adjust	Total	Adjust	Total	Adjust	Total
		FY 2022	FY 2022	FY 2023	FY 2023	FY 2024	FY 2024	FY 2025	FY 2025	FY 2026	FY 2026	FY 2027	FY 2027	
031454 CIP	Fund * DONATIONS													
031466 CIP	Fund * OTHER CONT			-10,500	16,500	-10,500	16,500							
	FUND * TRANSFER F	)		33,500	33,500	33,500	33,500							
	wer park RDA * TRA	NSFER FROM DEBT												
SERVICE TOTAL					23,000	50,000	23,000	50,000						
TOTAL	·				23,000	50,000	25,000	50,000						

# **CP0536 Arts and Culture Exterior Bus Stops**

	Priority	Manager	Available Balan	ice Y	TD Expense	Encu	mbrances				Council Go	pal		
CP0536	Recommended	Collins	660,000					Engaged	& Effective	Governmen	t & Citizenry			
Description Com													nts	
	Future Fund	ding	Adjust FY 2022	Total FY 2022	Adjust FY 2023	Total FY 2023	Adjust FY 2024	Total FY 2024	Adjust FY 2025	Total FY 2025	Adjust FY 2026	Total FY 2026	Adjust FY 2027	Total FY 2027
057458 Tra 057475 TR 057479 Tra	Ansit Fund * Dot ansit Fund * Federal G Ansit Fund * Transf ansit Fund * Transit S ansit Fund * Regional	ER FROM GENERAL FALES TAX					1,300,000	1,300,000						

420,000 420,000

## CP0538 Deer Valley Drive Complete Streets and Transit Access Project

-330,000 -330,000

-330,000 -330,000

057483 TRANSIT FUND \* THIRD QUARTER COUNTY TAX

	Priority	Manager	Available Bala	nce Y	TD Expense	Encu	mbrances				Council G	oal		
CP0538	Recommended	Collins						Inclusive	& Healthy C	Community				
			De	scription								Comme	nts	
	Future Fund	ding	Adjust FY 2022	Total FY 2022	Adjust FY 2023	Total FY 2023	Adjust FY 2024	Total FY 2024	Adjust FY 2025	Total FY 2025	Adjust FY 2026	Total FY 2026	Adjust FY 2027	Total FY 2027
031475 CIF 031482 CIF 057455 TR 057479 Tra 057482 Tra	P Fund * STATE CONTR P FUND * TRANSFER FF P FUND * REGIONAL TF ANSIT FUND * DOT ansit Fund * TRANSIT S ansit Fund * REGIONAL	ROM GENERAL FUND RANSIT REVENUE BALES TAX							2 000 000	3 000 000				
XXXXXX Ur	ispecifiea									3,000,000				

# CP0539 Empire Ave, Park Ave, SR224 Intersection and Street Improvements

	Priority	Manager	Available Balance	YTD Expense	Encumbrances	Council Goal
CP0539	Recommended	Collins				Figure 8 Effective Government & Citizenry

	Description													
Future Funding	Adjust	Total	Adjust	Total	Adjust	Total	Adjust	Total	Adjust	Total	Adjust	Total		
rature runding	FY 2022	FY 2022	FY 2023	FY 2023	FY 2024	FY 2024	FY 2025	FY 2025	FY 2026	FY 2026	FY 2027	FY 2027		
031474 CIP Fund * STATE CONTRIBUTION 031475 CIP FUND * TRANSFER FROM GENERAL FUND 031482 CIP FUND * REGIONAL TRANSIT REVENUE 057455 TRANSIT FUND * DOT 057458 Transit Fund * FEDERAL GRANTS 057479 Transit Fund * TRANSIT SALES TAX XXXXXX Unspecified					300,000	300 000	2,500,000	2 500 000						
TOTAL					300,000		2,500,000							

## **CP0540 SNOW CREEK CROSSING - SR 248 TUNNEL IMP**

Available Balance YTD Expense

Manager

	1 Horrey	manager		abic Baiai		D Expense	Lileai						, u.		
CP0540	Recommended	Robertson, J.	-	-22,669		22,669			Thriving	Mountain To	wn				
				Desc	cription								Comme	nts	
	Future Fun	ding		Adjust	Total	Adjust	Total	Adjust	Total	Adjust	Total	Adjust	Total	Adjust	Total
			F	Y 2022	FY 2022	FY 2023	FY 2023	FY 2024	FY 2024	FY 2025	FY 2025	FY 2026	FY 2026	FY 2027	FY 2027
031474 CIP 031482 CIP 031499 CIP	Fund * Bond Proce Fund * State Conti Fund * Regional T FUND * Additional	RIBUTION RANSIT REVENUE . RESORT SALES TAX		268,107	268,107	4,320,365	4,320,365								
	nsit Fund * BEGINNIN ANSIT FUND * DOT	ig Balance							3,564,619 3,500,000	1,064,619	1,064,619				
	nsit Fund * TRANSIT :							-,,	.,,	522,669	522,669				
	ANSIT FUND * THIRD		AX							1,000,000	1,000,000				
TOTAL				268,107	268,107	4,320,365	4,320,365	7,064,619	7,064,619	2,587,288	2,587,288				

Encumbrances

Council Goal

# CP0541 SR248/ Bonanza Pedestrian Crossing Improvements

	Priority	Manager	Available Bala	nce YT	D Expense	Encu	mbrances				Council Go	al		
CP0541	Recommended	Collins						Inclusive	& Healthy C	Community				
			Des	cription								Comme	nts	
								1						
	Future Fun	ding	Adjust	Total	Adjust	Total	Adjust	Total	Adjust	Total	Adjust	Total	Adjust	Total
			FY 2022	FY 2022	FY 2023	FY 2023	FY 2024	FY 2024	FY 2025	FY 2025	FY 2026	FY 2026	FY 2027	FY 2027
031474 CIP	Fund * STATE CONT	RIBUTION												
031475 CIP	FUND * TRANSFER F	ROM GENERAL FUND												
	ANSIT FUND * DOT										800,000	800,000		
	nsit Fund * TRANSIT S													
	nsit Fund * REGIONAL	TRANSIT REVENUE												
XXXXXX Un	specified								300,000	300,000	4,800,000	4,800,000		

300,000 300,000 5,600,000 5,600,000

## CP0543 Bonanza and Prospector Pedestrian Crossing Bridge or Tunnel

	Priority	Manager	Available Bala	nce YT	D Expense	Encu	mbrances				Council Go	al		
CP0543	Recommended	Collins						Thriving	Mountain To	wn				
			Des	cription								Comme	nts	
	Future Fur	nding	Adjust	Total	Adjust	Total	Adjust	Total	Adjust	Total	Adjust	Total	Adjust	Total
			FY 2022	FY 2022	FY 2023	FY 2023	FY 2024	FY 2024	FY 2025	FY 2025	FY 2026	FY 2026	FY 2027	FY 2027
	Fund * STATE CONT													
		ROM GENERAL FUND									000 000	000 000		
	ANSIT FUND * DOT nsit Fund * TRANSIT	SALES TAY									800,000	800,000		
	ansit Fund * REGIONA													
		QUARTER COUNTY TA	X											
XXXXXX Ur									300,000	300,000	4,200,000	4,200,000		
TOTAL									300,000	300,000	5,000,000	5,000,000		

# CP0544 Bonanza/Iron Horse/Rail Trail Intersection Pedestrian Improvements

	Priority	Manager	Available Balance	YTD Expense	Encumbrances	Council Goal
CP0544	Recommended	Collins				Inclusive & Healthy Community

	Des	cription								Commer	nts	
Future Funding	Adjust	Total	Adjust	Total	Adjust	Total	Adjust	Total	Adjust	Total	Adjust	Total
	FY 2022	FY 2022	FY 2023	FY 2023	FY 2024	FY 2024	FY 2025	FY 2025	FY 2026	FY 2026	FY 2027	FY 2027
031474 CIP Fund * STATE CONTRIBUTION 031475 CIP FUND * TRANSFER FROM GENERAL FUND 057455 TRANSIT FUND * DOT												
057479 Transit Fund * TRANSIT SALES TAX												
057482 Transit Fund * REGIONAL TRANSIT REVENUE												
057483 TRANSIT FUND * THIRD QUARTER COUNTY TAX												
XXXXXX Unspecified							300,000	300,000	4,000,000	4,000,000		
TOTAL							300,000	300,000	4,000,000	4,000,000		

**CP0545 Mobility as a Service Curb Side Improvements** 

	FIIOTILY	iviariagei	Available bala	lice i	D Expense	Efficu	ilibrances				Courier GC	Jai		
CP0545	Recommended	Collins		Engaged & Effective Government & Citizenry										
	Description											Comme	nts	
	Future Fun	ding	Adjust FY 2022	Total FY 2022	Adjust FY 2023	Total FY 2023	Adjust FY 2024	Total FY 2024	Adjust FY 2025	Total FY 2025	Adjust FY 2026	Total FY 2026	Adjust FY 2027	Total FY 2027
031475 CIF 033450 Lov	P Fund * STATE CONTE P FUND * TRANSFER FI Ver Park RDA * BEGINI In St RDA * BEGINNIN	Rom general fund Ning Balance	)								-750,000	300,000		
057479 Tra XXXXXX Un TOTAL	nsit Fund * TRANSIT S specified	SALES TAX									750,000	750,000 1,050,000		

# **CP0546 Old Town Complete Street Improvements**

	Priority	Manager	Available Balance	YTD Expense	Encumbrances	Council Goal
CP0546	Recommended	Collins				Engaged & Effective Government & Citizenry

Description	Comments

Future Funding	Adjust FY 2022	Total FY 2022	Adjust FY 2023	Total FY 2023	Adjust FY 2024	Total FY 2024	Adjust FY 2025	Total FY 2025	Adjust FY 2026	Total FY 2026	Adjust FY 2027	Total FY 2027
031482 CIP FUND * REGIONAL TRANSIT REVENUE 033450 Lower Park RDA * BEGINNING BALANCE 034450 Main St RDA * BEGINNING BALANCE 057450 Transit Fund * BEGINNING BALANCE 057479 Transit Fund * TRANSIT SALES TAX			-200,000		-200,000	200,000	-200,000	200,000				
057482 Transit Fund * REGIONAL TRANSIT REVENUE 057483 TRANSIT FUND * THIRD QUARTER COUNTY TAX XXXXXX Unspecified			300,000	300,000	200,000	200,000	200,000	200,000				
TOTAL			100,000	300,000		400,000		400,000				

# **CP0547 Iron Horse Complete Street Improvements**

	Priority	Manager	Available Balance	YTD Expense	Encumbrances		Council Goal
CP0547	Recommended	Collins				Engaged & Effective Govern	nment & Citizenry
			Descriptio	on			Comments

Future Funding	Adjust	Total	Adjust	Total	Adjust	Total	Adjust	Total	Adjust	Total	Adjust	Total
ğ.	FY 2022	FY 2022	FY 2023	FY 2023	FY 2024	FY 2024	FY 2025	FY 2025	FY 2026	FY 2026	FY 2027	FY 2027
031474 CIP Fund * STATE CONTRIBUTION												
031475 CIP FUND * TRANSFER FROM GENERAL FUND												
057455 TRANSIT FUND * DOT							1,540,000	1,540,000				
057479 Transit Fund * TRANSIT SALES TAX							. ,	• •				
200000711					200 000	200 000	660 000	660 000				

XXXXXX Unspecified 300,000 300,000 660,000 660,000 TOTAL 300,000 300,000 2,200,000 2,200,000

## **CP0549 Electric Bus Charging Infrastructure**

	Priority	Manager	Available Balance	YTD Expense	Encumbrances	Council Goal
CP0549	Recommended	Collins	2.592.000			Thriving Mountain Town

Future Funding	Adjust	Total	Adjust	Total	Adjust	Total	Adjust	Total	Adjust	Total	Adjust	Total
	FY 2022	FY 2022	FY 2023	FY 2023	FY 2024	FY 2024	FY 2025	FY 2025	FY 2026	FY 2026	FY 2027	FY 2027
057458 Transit Fund * FEDERAL GRANTS	-1,080,000	-1,080,000										
057479 Transit Fund * TRANSIT SALES TAX	-216,000	-216,000										
TOTAL	-1,296,000	-1,296,000										

Description

**CP0550 Active Transportation Master Plan** 

	Priority	Manager	Available Balance	YTD Expense	Encumbrances	Council Goal
CP0550	Recommended	Collins	-5,514	5,514		Engaged & Effective Government & Citizenry

Description Comments

Comments

Future Funding	Adjust FY 2022	Total FY 2022	Adjust FY 2023	Total FY 2023	Adjust FY 2024	Total FY 2024	Adjust FY 2025	Total FY 2025	Adjust FY 2026	Total FY 2026	Adjust FY 2027	Total FY 2027
057455 TRANSIT FUND * DOT	70,000	70,000										
057479 Transit Fund * TRANSIT SALES TAX	25,000	25,000	65,000	65,000								
TOTAL	95,000	95,000	65,000	65,000								

## **CP0551 Short Range Transit Plan**

	D. de de	N.4	A - Halala Balan	VT	ъ г						C'I C-	-1		
	Priority	Manager	Available Balan	ce YI	D Expense	Encui	Encumbrances Council Goal							
CP0551	Recommended	Collins	88,290		89,025	Engaged & Effective Government & Citizenry								
			Desc	ription								Comme	nts	
	Future Fun	ding	Adjust	Total	Adjust	Total	Adjust	Total	Adjust	Total	Adjust	Total	Adjust	Total
		3		FY 2022	FY 2023	FY 2023	FY 2024	FY 2024	FY 2025	FY 2025	FY 2026	FY 2026	FY 2027	FY 2027
057458 Tra	nsit Fund * FEDERAL (													
057479 Transit Fund * TRANSIT SALES TAX														
														Î

**CP0552 TDM Capital Improvement Projects** 

	Priority	Manager	Available Balance	YTD Expense	Encumbrances	Council Goal
CP0552	Recommended	Collins	560,000			Engaged & Effective Government & Citizenry

Description Comments

Future Funding	Adjust	Total	Adjust	Total	Adjust	Total	Adjust	Total	Adjust	Total	Adjust	Total
	FY 2022	FY 2022	FY 2023	FY 2023	FY 2024	FY 2024	FY 2025	FY 2025	FY 2026	FY 2026	FY 2027	FY 2027
031482 CIP FUND * REGIONAL TRANSIT REVENUE												
031499 CIP FUND * ADDITIONAL RESORT SALES TAX												
057482 Transit Fund * REGIONAL TRANSIT REVENUE												
057483 TRANSIT FUND * THIRD QUARTER COUNTY TAX	-280,000	-280,000	180,000	180,000	180,000	180,000						
TOTAL	-280,000	-280,000	180,000	180,000	180,000	180,000						

CP0553 Main St. Roadway Diet

	Priority	Manager	Available Balance	YTD Expense	Encumbrances	Council Goal
CP0553	Recommended	Robertson, J.				Thriving Mountain Town

Description Comments

Future Funding	Adjust	Total	Adjust	Total	Adjust	Total	Adjust	Total	Adjust	Total	Adjust	Total
	FY 2022	FY 2022	FY 2023	FY 2023	FY 2024	FY 2024	FY 2025	FY 2025	FY 2026	FY 2026	FY 2027	FY 2027
031451 CIP Fund * BOND PROCEEDS	350,000	350,000										
034450 Main St RDA * BEGINNING BALANCE	-350,000											
057479 Transit Fund * TRANSIT SALES TAX												
TOTAL		350 000										

**CP0554 Emerging Tech in Transit** 

	Priority	Manager	Available Balance	YTD Expense	Encumbrances		Council Goal						
CP0554	Recommended	Collins		Thriving Mountain Town									
		Comments											

Future Funding	Adjust FY 2022	Total FY 2022	Adjust FY 2023	Total FY 2023	Adjust FY 2024	Total FY 2024	Adjust FY 2025	Total FY 2025	Adjust FY 2026	Total FY 2026	Adjust FY 2027	Total FY 2027
031474 CIP Fund * STATE CONTRIBUTION 057455 TRANSIT FUND * DOT 057479 Transit Fund * TRANSIT SALES TAX			80,000 50,000	80,000 50,000								
TOTAL			130,000	130,000								

CP0555 Mcpolin and Meadows Bus Stop Improvement

<u> </u>	Today Majorian and Madad Wasan State of the													
	Priority	Manager	Available Bala	nce Y	TD Expense	Encur	mbrances				Council Go	oal		
CP0555	Recommended	Smoot						Thriving	Mountain To	own				
			Des	scription								Comme	nts	
	Future Fun	ding	Adjust	Total	Adjust	Total	Adjust	Total	Adjust	Total	Adjust	Total	Adjust	Total
	ruture runanig			FY 2022	FY 2023	FY 2023	FY 2024	FY 2024	FY 2025	FY 2025	FY 2026	FY 2026	FY 2027	FY 2027
057455 TR	ANSIT FUND * DOT				37,000	37,000								
057483 TR	ANSIT FUND * THIRD	QUARTER COUNTY TAX			50,000	50,000								

87,000

87,000

750,000

**CP0556 Upper Main Street Intersection Improve** 

	Priority	Manager	Available Balar	nce Y	ΓD Expense	Encu	mbrances				Council Go	pal		
CP0556	Recommended	Robertson, J.						Thriving	Mountain To	own				
	Description Comments													
														,
	Future Fund	ding	Adjust	Total	Adjust	Total	Adjust	Total	Adjust	Total	Adjust	Total	Adjust	Total
			FY 2022	FY 2022	FY 2023	FY 2023	FY 2024	FY 2024	FY 2025	FY 2025	FY 2026	FY 2026	FY 2027	FY 2027
031499 CIF	FUND * ADDITIONAL	RESORT SALES TAX	( 1,461,562	1,461,562	750,000	750,000								

**CP0557 Lite Deed Program** 

	Priority	Manager	Available Balance	YTD Expense	Encumbrances	Council Goal
CP0557	Recommended	Glidden				Inclusive & Healthy Community

750,000

Description											
Adjust	Total	Adjust		Adjust		Adjust	Total	Adjust		Adjust	Total
FY 2022	FY 2022	FY 2023	FY 2023	FY 2024	FY 2024	FY 2025	FY 2025	FY 2026	FY 2026	FY 2027	FY 2027
		1,000,000	1,000,000								
		1,000,000	1,000,000								
	Adjust	Adjust Total	Adjust Total Adjust FY 2022 FY 2023 1,000,000	Adjust Total Adjust Total FY 2022 FY 2022 FY 2023 FY 2023 1,000,000 1,000,000	Adjust Total Adjust Total Adjust FY 2022 FY 2022 FY 2023 FY 2023 FY 2024	Adjust Total Adjust Total Adjust Total FY 2022 FY 2023 FY 2023 FY 2024 FY 2024 1,000,000 1,000,000	Adjust Total Adjust Total Adjust Total Adjust FY 2022 FY 2023 FY 2023 FY 2024 FY 2024 FY 2025  1,000,000 1,000,000	Adjust Total Adjust Total Adjust Total Adjust Total FY 2022 FY 2023 FY 2023 FY 2024 FY 2024 FY 2025 FY 2025  1,000,000 1,000,000	Adjust Total Adjust Total Adjust Total Adjust Total Adjust FY 2022 FY 2023 FY 2023 FY 2024 FY 2024 FY 2025 FY 2025 FY 2026  1,000,000 1,000,000	Adjust Total Adjust Total Adjust Total Adjust Total Adjust Total Adjust Total FY 2022 FY 2023 FY 2023 FY 2024 FY 2024 FY 2025 FY 2025 FY 2026 FY 2026	Adjust Total Adjust Total Adjust Total Adjust Total Adjust Total Adjust FY 2022 FY 2023 FY 2023 FY 2024 FY 2024 FY 2025 FY 2025 FY 2026 FY 2027  1,000,000 1,000,000

# **CP0560 Forestry Plan**

	Priority	Manager A	vailable Bala	nce Y	TD Expense	Encu	mbrances				Council Go	al		
CP0560	Recommended	Deters						Preservin	g & Enhanc	ng the Natu	ral Environn	nent		
				Comme	nts									
	Future Fun	ding	Adjust	Total	Adjust	Total	Adjust	Total	Adjust	Total	Adjust	Total	Adjust	Total
		FY 2022	FY 2022	FY 2023	FY 2023	FY 2024	FY 2024	FY 2025	FY 2025	FY 2026	FY 2026	FY 2027	FY 2027	
031475 CIF	FUND * TRANSFER F	ROM GENERAL FUND	100,000	100,000										
TOTAL		100,000	100,000											

## **CP0562 Emergency Response Trailer**

CPUSO	CF0362 Emergency Response Trailer													
	Priority	Manager	Available Bala	nce Y	TD Expense	Encu	mbrances				Council Go	al		
CP0562	Recommended	Collins						Thriving	Mountain To	own				
	Description Comments													
	<u>'</u>													
	Future Fun	ding	Adjust	Total	Adjust	Total	Adjust	Total	Adjust	Total	Adjust	Total	Adjust	Total
			FY 2022	FY 2022	FY 2023	FY 2023	FY 2024	FY 2024	FY 2025	FY 2025	FY 2026	FY 2026	FY 2027	FY 2027
057479 Tra	ansit Fund * TRANSIT S	SALES TAX			100,000	100,000								
TOTAL					100 000	100 000							4	

# **CP0563 Zero Emissions Transportation Transition**

	Priority	Manager	Available Balaı	nce Y	TD Expense	Encur	mbrances				Council Go	oal		
CP0563	Recommended	Collins						Preservin	g & Enhanc	ing the Natu	ıral Environn	nent		
												-		
	Description											Comme	nts	
	Future Fund	ding	Adjust	Total	Adjust	Total	Adjust	Total	Adjust	Total	Adjust	Total	Adjust	Total
		FY 2022	FY 2022	FY 2023	FY 2023	FY 2024	FY 2024	FY 2025	FY 2025	FY 2026	FY 2026	FY 2027	FY 2027	
057479 Tra	057479 Transit Fund * TRANSIT SALES TAX         130,000         130,000													
TOTAL					130,000	130,000								

**CP0564 Transportation Data Reporting** 

	Priority	Manager	Available Balance	YTD Expense	Encumbrances	Council Goal
CP0564	Recommended	Collins				Thriving Mountain Town

Description Comments

Future Funding	Adjust	Total	Adiust	Total	Adjust	Total	Adjust	Total	Adiust	Total	Adjust	Total
, atano , anamg	FY 2022	FY 2022	- 9	FY 2023	,	FY 2024	FY 2025		- 3		,	FY 2027
057479 Transit Fund * TRANSIT SALES TAX			45,000	45,000	75,000	75,000						
057483 TRANSIT FUND * THIRD QUARTER COUNTY TAX			15,000	15,000	15,000	15,000						
TOTAL			60,000	60,000	90,000	90,000						

**CP0565 Park City Parking Needs Assessment** 

	Priority	Manager	Available Balance	YTD Expense	Encumbrances	Council Goal				
CP0565	Recommended	Collins	Inclusive & Healthy Community							

Description Comments

Future Funding	Adjust FY 2022	Total FY 2022	Adjust FY 2023	Total FY 2023	Adjust FY 2024	Total FY 2024	Adjust FY 2025	Total FY 2025	Adjust FY 2026	Total FY 2026	Adjust FY 2027	Total FY 2027
057455 TRANSIT FUND * DOT			70,000	70,000								
057479 Transit Fund * TRANSIT SALES TAX			35,000	35,000								
057483 TRANSIT FUND * THIRD QUARTER COUNTY TAX			15,000	15,000								

Future Funding	Adjust FY 2022	Total FY 2022	Adjust FY 2023	Total FY 2023	Adjust FY 2024	Total FY 2024	Adjust FY 2025	Total FY 2025	Adjust FY 2026	Total FY 2026	Adjust FY 2027	Total FY 2027
058489 PARKING FUND * GARAGE REVENUE			30,000	30,000								
TOTAL			150,000	150,000								

**CP0566 Clark Ranch Housing** 

	Priority	Manager	Available Balance	YTD Expense	Encumbrances	Council Goal
CP0566	Recommended	Glidden				Inclusive & Healthy Community

Description Comments

Future Funding	Adjust	Total	Adjust	Total	Adjust	Total	Adjust	Total	Adjust	Total	Adjust	Total
, and the second se	FY 2022	FY 2022	FY 2023	FY 2023	FY 2024	FY 2024	FY 2025	FY 2025	FY 2026	FY 2026	FY 2027	FY 2027
031539 CIP FUND * 2019 SALES TAX BONDS			3,000,000	3,000,000								
TOTAL			3,000,000	3,000,000								

**CP0567 Safety Style Soccer Goals** 

	Priority	Manager	Available Balance	YTD Expense	Encumbrances	Council Goal
CP0567	Recommended	Dayley				Engaged & Effective Government & Citizenry

Comments

Future Funding	Adjust FY 2022	Total FY 2022	Adjust FY 2023	Total FY 2023	Adjust FY 2024	Total FY 2024	Adjust FY 2025	Total FY 2025	Adjust FY 2026	Total FY 2026	Adjust FY 2027	Total FY 2027
031475 CIP FUND * TRANSFER FROM GENERAL FUND			59,000	59,000								

XXXXXX Unspecified TOTAL

59,000

Description

CP0568 Gate for Mine bench and Judge Tunnel

	Priority	Manager	Available Balance	YTD Expense	Encumbrances	Council Goal
CP0568	Recommended	Dayley				Preserving & Enhancing the Natural Environment

	A 11 .	T	A 1: .	T . I	A 11 .	<b>T</b>	A 1' .	<b>T</b> . I	A 11 .	T . I	A 11 .	<b>T</b>
Future Funding	Adjust	Total	Adjust	Total	Adjust	Total	Adjust	Total	Adjust	Total	Adjust	Total
	FY 2022	FY 2022	FY 2023	FY 2023	FY 2024	FY 2024	FY 2025	FY 2025	FY 2026	FY 2026	FY 2027	FY 2027
031475 CIP FUND * TRANSFER FROM GENERAL FUND			15,000	15,000								
XXXXXX Unspecified												
TOTAL			1 0000	1 000								

Comments

Description

CP0569 Replace vehicle wash

	Priority	Manager	Available Balance	YTD Expense	Encumbrances		Council Goal			
CP0569	Recommended	Dayley				Engaged & Effective Govern	nment & Citizenry			
	Description Comments									
			·							

Future Funding	Adjust FY 2022	Total FY 2022	Adjust FY 2023	Total FY 2023	Adjust FY 2024	Total FY 2024	Adjust FY 2025	Total FY 2025	Adjust FY 2026	Total FY 2026	Adjust FY 2027	Total FY 2027
057466 Transit Fund * OTHER CONTRIBUTIONS 057479 Transit Fund * TRANSIT SALES TAX XXXXXX Unspecified	175,000	175,000	175,000	175,000								
TOTAL	175,000	175,000	175,000	175,000								

CP0570 Replace fuel pump system

	Priority	Manager	Available Balance	YTD Expense	Encumbrances	Council Goal
CP0570	Recommended	Dayley				Engaged & Effective Government & Citizenry

Description Comments

Future Funding	Adjust	Total										
	FY 2022	FY 2022	FY 2023	FY 2023	FY 2024	FY 2024	FY 2025	FY 2025	FY 2026	FY 2026	FY 2027	FY 2027

78,000

78,000

057450 Transit Fund \* BEGINNING BALANCE

057479 Transit Fund \* TRANSIT SALES TAX

057483 TRANSIT FUND \* THIRD QUARTER COUNTY TAX

057489 TRANSIT FUND \* GARAGE REVENUE

XXXXXX Unspecified

Future Funding	Adjust	Total										
	FY 2022	FY 2022	FY 2023	FY 2023	FY 2024	FY 2024	FY 2025	FY 2025	FY 2026	FY 2026	FY 2027	FY 2027
TOTAL					78,000	78,000						

**CP0571 Long Range Transportation Capital Plan** 

<u>Cr 037</u>	I Long Kang	ge manspor	<u>lalion Ca</u>	<u>piiui r</u>	<u>iuii</u>									
	Priority	Manager	Available Bala	nce Y	ΓD Expense	Encu	mbrances				Council Go	al		
CP0571	Recommended	Smoot						Thriving	Mountain To	own				
			Des	scription								Comme	nts	
	Future Fun	ding	Adjust	Total	Adjust	Total	Adjust	Total	Adjust	Total	Adjust	Total	Adjust	Total
			FY 2022	FY 2022	FY 2023	FY 2023	FY 2024	FY 2024	FY 2025	FY 2025	FY 2026	FY 2026	FY 2027	FY 2027
057450 Tra	nsit Fund * BEGINNIN	ig balance			3,870,762	3,870,762								
057479 Tra	insit Fund * TRANSIT 9	SALES TAX												

3,870,762 3,870,762

## CP0572 SR-248 Park and Ride Service

TOTAL

	Priority	Manager	Available Bala	nce Y	TD Expense	Encu	mbrances				Council Go	oal		
CP0572	Recommended	Smoot						Thriving	Mountain To	own				
			Des	cription								Comme	nts	
	Future Fund	ding	Adjust	Total	Adjust	Total	Adjust	Total	Adjust	Total	Adjust	Total	Adjust	Total
			FY 2022	FY 2022	FY 2023	FY 2023	FY 2024	FY 2024	FY 2025	FY 2025	FY 2026	FY 2026	FY 2027	FY 2027
057450 Tra	nsit Fund * BEGINNING	g Balance			3,000,000	3,000,000								
057479 Tra	nsit Fund * TRANSIT S	SALES TAX												
TOTAL					3,000,000	3,000,000								

## **BUDGET SUMMARY BY FUND**

# **GENERAL FUND - Budget Summary**

#### 011 GENERAL FUND

**Revenue Summary** 

Revenue Summary							
	Actuals		Actuals	YTD	Original	Adjusted	Budget
	FY 2020	FY 2021	FY 2022	FY 2022	FY 2022	FY 2022	FY 2023
Revenues							
Property Taxes	\$11,318,264	\$13,008,978	\$12,485,912	\$12,485,912	12,392,328	\$12,392,328	\$12,938,775
Sales Tax	\$7,410,281	\$14,116,007	\$11,948,882	\$11,948,882	13,333,686	\$17,888,071	\$16,433,542
Franchise Tax	\$3,161,759	\$3,253,431	\$2,651,033	\$2,651,033	3,261,596	\$3,261,596	\$3,297,706
Licenses	\$368,301	\$305,854	\$320,315	\$320,315	484,692	\$484,692	\$500,088
Planning Building & Engineering Fees	\$5,280,540	\$3,048,639	\$3,494,796	\$3,494,796	3,565,757	\$3,565,757	\$3,914,520
Special Event Fees	\$138,297	\$8,081	\$216,949	\$216,949	115,681	\$115,681	\$101,319
Federal Revenue	\$23,510	\$38,392	\$37,143	\$37,143	54,318	\$54,318	\$48,362
State Revenue	\$63,016	\$57,285	\$70,614	\$70,614	76,471	\$76,471	\$68,086
County/SP District Revenue	\$0	\$24,635	\$0	\$0	24,515	\$24,515	\$21,827
Cemetery Charges for Services	\$22,922	\$19,787	\$19,086	\$19,086	80,182	\$80,182	\$70,098
Recreation	\$1,798,650	\$2,318,635	\$1,951,333	\$1,951,333	1,936,634	\$1,936,634	\$2,359,858
Ice	\$0	\$0	\$-4,481	\$-4,481	0	\$0	\$0
Other Service Revenue	\$59,527	\$54,964	\$39,000	\$39,000	56,768	\$56,768	\$56,768
Library Fees	\$14,357	\$13,483	\$13,383	\$13,383	0	\$0	\$13,691
Misc. Revenues	\$1,120,851	\$378,988	\$180,148	\$180,148	235,330	\$235,330	\$205,733
Interfund Transactions (Admin)	\$2,724,847	\$2,724,847	\$2,049,025	\$2,049,025	2,950,291	\$2,950,291	\$2,950,291
Special Revenues & Resources	\$325,352	\$3,221,455	\$567,279	\$567,279	6,000	\$510,529	\$790,529
Total Revenues	\$33,830,473	\$42,593,462	\$36,040,417	\$36,040,417	38,574,249	\$43,633,163	\$43,771,193
Other							
Beginning Balance	\$13,995,937	\$12,987,123	\$19,222,320	\$19,222,320	14,053,298	\$19,222,320	\$17,860,695
Total Other	\$13,995,937	\$12,987,123	\$19,222,320	\$19,222,320	14,053,298	\$19,222,320	\$17,860,695
TOTAL	\$47,826,410	\$55,580,585	\$55,262,737	\$55,262,737	52,627,547	\$62,855,483	\$61,631,888

#### 011 GENERAL FUND

**Expense Summary** 

p							
		Actuals			Original	Adjusted	Budget
	FY 2020	FY 2021	FY 2022	FY 2022	FY 2022	FY 2022	FY 2023
Depts							

	Actuals	Actuals	Actuals	YTD	Original	Adjusted	Budget
	FY 2020	FY 2021	FY 2022	FY 2022	FY 2022	FY 2022	FY 2023
Personnel	\$22,540,913	\$22,501,381	\$20,659,958	\$20,659,958	26,421,544	\$27,203,238	\$31,049,860
Mat, Suppls, Services	\$8,744,923	\$10,515,541	\$7,350,599	\$7,350,599	10,340,190	\$10,585,021	\$12,604,327
Capital	\$293,810	\$287,752	\$225,316	\$225,316	346,443	\$371,443	\$699,713
Contingency	\$362,218	\$172,741	\$24,600	\$24,600	300,000	\$300,000	\$300,000
Total Depts	\$31,941,863	\$33,477,416	\$28,260,473	\$28,260,473	37,408,177	\$38,459,702	\$44,653,900
Other							
Interfund Transfer	\$2,897,423	\$2,880,849	\$2,827,715	\$2,827,715	3,084,785	\$6,535,086	\$3,140,130
Ending Balance	\$12,987,123	\$19,222,320	\$0	\$0	12,134,585	\$17,860,695	\$13,837,857
Total Other	\$15,884,546	\$22,103,169	\$2,827,715	\$2,827,715	15,219,370	\$24,395,781	\$16,977,987
TOTAL	\$47,826,409	\$55,580,585	\$31,088,188	\$31,088,188	52,627,547	\$62,855,483	\$61,631,888

#### 011 GENERAL FUND

# Revenue by Type

Revenue By Type	Actuals FY 2020	Actuals FY 2021	Actuals FY 2022	YTD FY 2022	Original FY 2022	Adjusted FY 2022	Budget FY 2023
Property Taxes							
011-31111 PROP TAX GENERAL	\$11,089,329	\$11,310,139	\$11,414,373	\$11,414,373	11,506,091	\$11,506,091	\$11,874,858
011-31121 DEL AND PRIOR YEAR	\$-96,801	\$1,372,420	\$889,491	\$889,491	750,000	\$750,000	\$767,082
011-31122 INTEREST DEL PRO TX	\$53,446	\$33,417	\$12,212	\$12,212	25,000	\$25,000	\$23,613
011-31123 FEE-IN-LIEU	\$272,291	\$293,002	\$169,836	\$169,836	111,237	\$111,237	\$273,222
Total Property Taxes	\$11,318,264	\$13,008,978	\$12,485,912	\$12,485,912	12,392,328	\$12,392,328	\$12,938,775
Sales Tax							
011-31211 GENERAL SALES TAX	\$6,389,540	\$7,161,106	\$5,046,826	\$5,046,826	5,743,677	\$7,774,779	\$7,078,984
011-31213 RESORT TAX	\$1,020,741	\$6,954,901	\$6,902,056	\$6,902,056	7,590,009	\$10,113,292	\$9,354,558
Total Sales Tax	\$7,410,281	\$14,116,007	\$11,948,882	\$11,948,882	13,333,686	\$17,888,071	\$16,433,542
Franchise Tax							
011-31311 FRAN TAX - ELEC	\$1,586,646	\$1,668,408	\$1,354,370	\$1,354,370	1,592,705	\$1,592,705	\$1,609,075
011-31312 FRAN TAX - GAS	\$744,407	\$782,179	\$727,588	\$727,588	808,853	\$808,853	\$817,166
011-31313 FRAN TAX - PHONE	\$175,578	\$148,203	\$84,600	\$84,600	232,142	\$232,142	\$234,527
011-31314 FRAN TAX - CABLE TV	\$326,711	\$324,919	\$223,686	\$223,686	315,229	\$315,229	\$318,469
011-31315 FRAN TAX - SEWERS	\$328,417	\$329,722	\$260,788	\$260,788	312,667	\$312,667	\$318,469
Total Franchise Tax	\$3,161,759	\$3,253,431	\$2,651,033	\$2,651,033	3,261,596	\$3,261,596	\$3,297,706
Licenses							
011-32122 HOMEOWNER'S REG	\$1,100	\$1,200	\$1,300	\$1,300	1,461	\$1,461	\$1,507
011-32131 LIQUOR LICENSES	\$22,286	\$16,750	\$15,400	\$15,400	32,107	\$32,107	\$33,127
011-32135 FESTIVAL FACILITATION FEE	\$188,106	\$166,193	\$177,573	\$177,573	222,052	\$222,052	\$229,106

Revenue By Type	Actuals	Actuals	Actuals	YTD	Original	Adjusted	Pudgot
Revenue by Type	FY 2020	FY 2021	FY 2022	FY 2022	Original FY 2022	Adjusted FY 2022	Budget FY 2023
011-32136 BUSINESS LICENSE ENHANCED ENFORCEMENT	\$15,209	\$7,430	\$7,338	\$7,338	26,770	\$26,770	\$27,620
011-32138 BUSINESS LICENSE ADMINISTRATION FEE	\$99,333	\$38,041	\$46,844	\$46,844	110,239	\$110,239	\$113,740
011-32139 NIGHTLY RENTAL ADMINISTRATIVE FEE	\$42,267	\$76,240	\$71,859	\$71,859	92,063	\$92,063	\$94,988
Total Licenses	\$368,301	\$305,854	\$320,315	\$320,315	484,692	\$484,692	\$500,088
Planning Building & Engineering Fees	ψ300,301	φ303/03 1	ψ320/313	ψ320/313	10 1,032	φ 10 1/052	4300,000
011-32210 CREDIT CARD SERVICE FEES	\$2,934	\$0	\$0	\$0	0	\$0	\$0
011-32212 PLANNING APPLICATION	\$260,500	\$96,470	\$243,006	\$243,006	195,865	\$195,865	\$242,191
011-32214 ANNEXATION FEE	\$0	\$0	\$10,000	\$10,000	2,053	\$2,053	\$2,539
011-32311 BUILDING PERMITS						\$1,626,083	
011-32315 GRADING & EXCAVATING	\$14,666	\$20,165	\$17,519	\$17,519	14,404	\$14,404	\$17,811
011-32316 DEMOLITION PERMITS	\$2,235	\$0	\$0	\$0	18,389	\$18,389	\$22,738
011-32317 SIGN PERMITS	\$5,653	\$3,257	\$3,417	\$3,417	9,541	\$9,541	\$11,797
011-32319 ACE FEES	\$7,957	\$12,417	\$11,932	\$11,932	3,113	\$3,113	\$3,849
011-32320 FIRE FEE/ISSUANCE FEE	\$23,418	\$8,567	\$23,584	\$23,584	51,988	\$51,988	\$64,284
011-32321 PLAN CHECK FEES	\$1,691,726	\$954,877	\$1,115,629	\$1,115,629	1,098,626	\$1,098,626	\$1,111,169
011-32322 APPEALS - BUILDING	\$0	\$0	\$-14,796	\$-14,796	78	\$78	\$97
011-32323 SUB PERMIT VALUATION BASED FEES	\$470,809	\$327,711	\$314,524	\$314,524	465,736	\$465,736	\$575,892
011-32325 SOIL SAMPLE FEE	\$0	\$0	\$0	\$0	1	\$1	\$1
011-32326 BUSINESS LICENSE INSPECTION FEE	\$34,630	\$5,250	\$5,984	\$5,984	0	\$0	\$0
011-32391 MISC REIMBURSEABLES	\$0	\$0	\$10	\$10	0	\$0	\$0
011-32411 CONSTRUCTION INSPECTIONS	\$29,997	\$56,873	\$0	\$0	17,379	\$17,379	\$21,489
011-32414 ENGINEERING FEES	\$12,800	\$30,400	\$17,800	\$17,800	32,696	\$32,696	\$40,429
011-32416 LAND MANAGEMENT DESIGN REV FEE	\$2,065	\$-700	\$0	\$0	29,805	\$29,805	\$36,855
Total Planning Building & Engineering Fees	\$5,280,540	\$3,048,639	\$3,494,796	\$3,494,796	3,565,757	\$3,565,757	\$3,914,520
Special Event Fees							
011-32611 SPECIAL EVENTS	\$-1,000	\$3,000	\$27,998	\$27,998	8,514	\$8,514	\$7,444
011-32630 SPECIAL EVENTS APPLICATION FEES	\$10,171	\$512	\$4,882	\$4,882	0	\$0	\$0
011-32631 SPECIAL EVENT FACILITY RENTAL	\$24,000	\$0	\$494	\$494	23,965	\$23,965	\$20,951
011-32632 PUBLIC SAFETY SPECIAL EVENT REVENUE	\$71,983	\$0	\$130,228	\$130,228	68,823	\$68,823	\$60,167
011-32633 PUBLIC WORKS SPECIAL EVENT FEES	\$995	\$0	\$2,000	\$2,000	1,111	\$1,111	\$971
011-32634 PARKS SPECIAL EVENT REVENUE	\$5,184	\$548	\$14,129	\$14,129	1,482	\$1,482	\$1,482
011-32635 RECREATION SPECIAL EVENT FEES	\$20,898	\$1,890	\$20,758	\$20,758	0	\$0	\$0
011-32636 BUILDING DEPARTMENT SPECIAL EVENT FEES	\$515	\$0	\$83	\$83	342	\$342	\$299
011-32637 BUILDING MAINTENANCE SPECIAL EVENT FEES		\$0	\$3,658	\$3,658	0	\$0	\$0
011-32638 SPECIAL EVENT EQUIPMENT RENTAL	\$0	\$0	\$8,680	\$8,680	739	\$739	\$646
011-32640 SPECIAL EVENT TRAIL FEES	\$5,552	\$2,132	\$4,040	\$4,040	10,705	\$10,705	\$9,359
Total Special Event Fees	\$138,297	\$8,081	\$216,949	\$216,949	115,681	\$115,681	\$101,319
Federal Revenue							
011-33110 FEDERAL GRANTS	\$23,510	\$38,392	\$37,143	\$37,143	54,318	\$54,318	\$48,362

Revenue By Type				YTD	Original	Adjusted	Budget
	FY 2020	FY 2021	FY 2022	FY 2022	FY 2022	FY 2022	FY 2023
Total Federal Revenue	\$23,510	\$38,392	\$37,143	\$37,143	54,318	\$54,318	\$48,362
State Revenue							
011-33252 STATE CONTRIBUTION	\$6,990	\$0	\$4,500	\$4,500	12,144		\$10,812
011-33272 STATE LIQUOR	\$56,026	\$57,285	\$66,114	\$66,114			\$57,274
Total State Revenue	\$63,016	\$57,285	\$70,614	\$70,614	76,471	\$76,471	\$68,086
County/SP District Revenue							
011-33311 COUNTY CONTRIBUTION	\$0	\$4,635	\$0	\$0	0	1 -	\$0
011-33313 RESTAURANT TAX GRANT	\$0	\$20,000	\$0	\$0	,		\$21,827
Total County/SP District Revenue	\$0	\$24,635	\$0	\$0	24,515	\$24,515	\$21,827
Cemetery Charges for Services							
011-34411 CEMETERY BURIAL	\$11,140	\$11,325	\$14,768	\$14,768	16,970		\$14,836
011-34412 CEMETERY LOTS	\$7,400	\$2,400	\$300	\$300	58,591	\$58,591	\$51,222
011-34510 Police Charges	\$4,382	\$4,817	\$3,688	\$3,688	4,621	\$4,621	\$4,040
011-34511 POLICE FINGERPRINTING	\$0	\$1,245	\$330	\$330	0	1 -	\$0
Total Cemetery Charges for Services	\$22,922	\$19,787	\$19,086	\$19,086	80,182	\$80,182	\$70,098
Recreation							
011-34609 FACILITY RENTAL FEE	\$17,025	\$7,861	\$5,284	\$5,284	8,019	' '	\$9,771
011-34610 FACILITY USAGE FEE	\$567,349	\$570,141	\$615,019	\$615,019			\$766,410
011-34611 CAMPS	\$238,607	\$279,702	\$233,928	\$233,928	211,286	\$211,286	\$257,460
011-34612 CLASSES	\$44,036	\$53,729	\$32,386	\$32,386	36,825	\$36,825	\$44,872
011-34613 CHILD CARE	\$4,233	\$-32	\$893	\$893	4,993	\$4,993	\$6,084
011-34622 LEAGUES ADULT	\$36,095	\$38,908	\$12,824	\$12,824	51,563		\$62,831
011-34624 WESTERN SUMMIT YOUTH	\$380	\$17,105	\$17,603	\$17,603	19,672	\$19,672	\$23,971
011-34626 FITNESS CENTER SENIOR PROGRAMS	\$11,389	\$5,614	\$12,835	\$12,835	19,078	\$19,078	\$23,247
011-34629 TENNIS LEAGUE FEES	\$24,544	\$43,935	\$16,667	\$16,667	29,651	\$29,651	\$36,131
011-34631 PARK RESERVATION	\$10,015	\$22,438	\$11,580	\$11,580	15,452	\$15,452	\$18,829
011-34641 TENNIS COURT FEES	\$150,873	\$221,907	\$153,512	\$153,512	175,111	\$175,111	\$213,379
011-34642 PICKLEBALL	\$27,269	\$49,745	\$51,420	\$51,420	17,783	\$17,783	\$21,669
011-34643 PICKLEBALL INSTRUCTION	\$150	\$12,775	\$27,448	\$27,448	0	\$0	\$0
011-34644 SWIM FEES	\$29,339	\$86,617	\$26,060	\$26,060	61,163	\$61,163	\$74,530
011-34646 TOURNAMENT FEES	\$2,129	\$6,789	\$1,500	\$1,500	9,061	\$9,061	\$11,041
011-34647 TENNIS LESSONS	\$541,980	\$732,245	\$598,655	\$598,655	544,317	\$544,317	\$663,269
011-34648 AEROBICS	\$10,536	\$6,022	\$-7	\$-7	2,068	\$2,068	\$2,520
011-34649 FEE REDUCTION DISCOUNTS	\$-13,162	\$-17,850	\$-494	\$-494	0	\$0	\$0
011-34651 EQUIPMENT RENTAL	\$217	\$37,771	\$21,373	\$21,373	48,776	\$48,776	\$59,435
011-34653 LOCKER RENTAL	\$303	\$422	\$1,983	\$1,983	985	\$985	\$1,200
011-34694 RETAIL SALES	\$92,018	\$132,718	\$98,505	\$98,505	41,487	\$41,487	\$50,554
011-34696 VENDING COMMISSION	\$1,735	\$8,292	\$9,376	\$9,376	4,683		\$5,707
011-34697 SPECIAL EVENT - MH	\$92	\$0	\$0	\$0	1,984	\$1,984	\$2,418

Revenue By Type				YTD	Original	Adjusted	Budget
	FY 2020	FY 2021	FY 2022	FY 2022	FY 2022	FY 2022	FY 2023
011-34698 PARTY ROOM	\$1,497	\$1,780	\$2,986	\$2,986	3,717	\$3,717	\$4,530
Total Recreation	\$1,798,650	\$2,318,635	\$1,951,333	\$1,951,333	1,936,634	\$1,936,634	\$2,359,858
Ice							
011-34727 EMPLOYEE WELLNESS	\$0	\$0	\$-4,481	\$-4,481	0	\$0	\$0
Total Ice	\$0	\$0	\$-4,481	\$-4,481	0	\$0	\$0
Other Service Revenue							
011-34917 REIMBURSED COURT FEE	\$59,527	\$54,964	\$39,000	\$39,000	56,768	\$56,768	\$56,768
Total Other Service Revenue	\$59,527	\$54,964	\$39,000	\$39,000	56,768	\$56,768	\$56,768
Library Fees							
011-35211 LIBRARY FINES & FEE	\$14,357	\$13,483	\$13,383	\$13,383	0	\$0	\$13,691
Total Library Fees	\$14,357	\$13,483	\$13,383	\$13,383	0	\$0	\$13,691
Misc. Revenues							
011-36111 INTEREST EARNINGS	\$400,236	\$95,601	\$0	\$0	103,495	\$103,495	\$90,479
011-36150 BUSINESS IMPROVEMENT DISTRICT	\$71,685	\$51,273	\$50,101	\$50,101	35,005	\$35,005	\$30,602
011-36210 RENTAL INCOME	\$77,989	\$85,857	\$102,419	\$102,419	43,845	\$43,845	\$38,331
011-36216 FIXED RENT - CARL WINTER'S	\$6,851	\$194	\$11,905	\$11,905	12,869	\$12,869	\$11,250
011-36220 AFFORDABLE HOUSING RENT	\$37,432	\$71,547	\$12,824	\$12,824	19,505	\$19,505	\$17,052
011-36310 SALE OF ASSETS	\$13,892	\$0	\$0		2,473	\$2,473	\$2,162
011-36321 SALE OF PUBLIC DOCUMENTS	\$6,286	\$2,358	\$1,767	\$1,767	1,464	\$1,464	\$1,280
011-36911 OTHER MISCELLANEOUS	\$39,450	\$33,613	\$1,572	\$1,572	16,674	\$16,674	\$14,577
011-36916 BONANZA PARK EAST RENT	\$331,249	\$4,439	\$0	\$0	0	\$0	\$0
011-36917 BONANZA PARK EAST KAC RENT	\$135,960	\$34,240	\$0	\$0	0	\$0	\$0
011-36921 CASH OVER/SHORT	\$-1	\$-2	\$0	\$0	0	\$0	\$0
011-36922 CASH OVER/SHORT-RACQ CL	\$-178	\$-132	\$-440	\$-440	0	\$0	\$0
Total Misc. Revenues	\$1,120,851	\$378,988	\$180,148	\$180,148	235,330	\$235,330	\$205,733
Interfund Transactions (Admin)							
011-38161 ADM CHG FR WATER	\$826,405	\$826,405	\$819,654	\$819,654	894,170	\$894,170	\$894,170
011-38162 ADM CHG FR GOLF	\$106,045	\$106,045	\$105,182	\$105,182	114,740	\$114,740	\$114,740
011-38163 ADM CHG FR TRANSP	\$977,397	\$977,397	\$1,025,002	\$1,025,002	1,118,181	\$1,118,181	\$1,118,181
011-38165 ADM CHG FR STORM WATER	\$100,000	\$100,000	\$99,187	\$99,187	108,200	\$108,200	\$108,200
011-38168 UTILITIES TRANSFER IN	\$715,000	\$715,000	\$0	\$0	715,000	\$715,000	\$715,000
Total Interfund Transactions (Admin)	\$2,724,847	\$2,724,847	\$2,049,025	\$2,049,025	2,950,291	\$2,950,291	\$2,950,291
Special Revenues & Resources							
011-39110 DONATIONS	\$7,935	\$3,500	\$0	\$0	0	\$0	\$0
011-39111 CARES ACT FUNDS	\$250,198	\$3,183,055	\$0	\$0	0	\$0	\$0
011-39112 ARPA FUNDS	\$0	\$0	\$504,529	\$504,529	0	\$504,529	\$504,529
011-39126 OTHER CONTRIBUTIONS	\$0	\$0	\$0	\$0	0	\$0	\$280,000
011-39140 SUMMIT LEADERSHIP	\$21,774	\$0	\$25,851	\$25,851	6,000	\$6,000	\$6,000
011-39142 LEADERSHIP 101	\$2,395	\$0	\$0	\$0	0	\$0	\$0

Revenue By Type	Actuals FY 2020	Actuals FY 2021	Actuals FY 2022	YTD FY 2022	Original FY 2022	Adjusted FY 2022	Budget FY 2023
011-39143 LEADERSHIP FUNDRAISING	\$43,050	\$34,900	\$36,900	\$36,900	0	\$0	\$0
Total Special Revenues & Resources	\$325,352	\$3,221,455	\$567,279	\$567,279	6,000	\$510,529	\$790,529
Beginning Balance							
011-39990 BEGINNING BALANCE	\$13,995,937	\$12,987,123	\$19,222,320	\$19,222,320	14,053,298	\$19,222,320	\$17,860,695
Total Beginning Balance	\$13,995,937	\$12,987,123	\$19,222,320	\$19,222,320	14,053,298	\$19,222,320	\$17,860,695
TOTAL	\$47,826,410	\$55,580,585	\$55,262,737	\$55,262,737	52,627,547	\$62,855,483	\$61,631,888

#### 011 GENERAL FUND

**Expenditures by Department & Type** 

Exponential co by Dopartiment of Type							
	Actuals	Actuals	Actuals	YTD	Original	Adjusted	Budget
	FY 2020	FY 2021	FY 2022	FY 2022	FY 2022	FY 2022	FY 2023
40011 CITY COUNCIL							
Personnel	\$308,833	\$318,664	\$283,297	\$283,297	317,745	\$317,745	\$318,345
Mat, Suppls, Services	\$67,656	\$80,575	\$87,208	\$87,208	70,600	\$70,600	\$70,600
Total 40011 CITY COUNCIL	\$376,489	\$399,238	\$370,505	\$370,505	388,345	\$388,345	\$388,945
40021 CITY MANAGER							
Personnel	\$912,984	\$1,020,274	\$940,508	\$940,508	1,178,626	\$1,138,626	\$1,305,155
Mat, Suppls, Services	\$192,233	\$154,124	\$222,964	\$222,964	94,300	\$94,300	\$94,300
Total 40021 CITY MANAGER	\$1,105,218	\$1,174,398	\$1,163,472	\$1,163,472	1,272,926	\$1,232,926	\$1,399,455
40023 ELECTIONS							
Mat, Suppls, Services	\$21,960	\$79	\$1,665	\$1,665	13,000	\$13,000	\$13,000
Total 40023 ELECTIONS	\$21,960	\$79	\$1,665	\$1,665	13,000	\$13,000	\$13,000
40031 CITY ATTORNEY							
Personnel	\$1,056,672	\$1,079,072	\$1,038,593	\$1,038,593	1,447,812	\$1,327,812	\$1,664,388
Mat, Suppls, Services	\$95,968	\$43,335	\$28,424	\$28,424	65,050	\$71,050	\$90,050
Capital	\$0	\$751	\$12,616	\$12,616	10,600	\$10,600	\$10,600
Total 40031 CITY ATTORNEY	\$1,152,640	\$1,123,158	\$1,079,633	\$1,079,633	1,523,462	\$1,409,462	\$1,765,038
40034 BUDGET, DEBT & GRANTS							
Personnel	\$443,039	\$469,974	\$414,544	\$414,544	607,934	\$537,934	\$682,443
Mat, Suppls, Services	\$58,354	\$13,762	\$12,505	\$12,505	59,200	\$59,200	\$59,200
Total 40034 BUDGET, DEBT & GRANTS	\$501,393	\$483,736	\$427,048	\$427,048	667,134	\$597,134	\$741,643
40062 HUMAN RESOURCES							
Personnel	\$519,112	\$485,424	\$443,464	\$443,464	612,887	\$592,887	\$832,906
Mat, Suppls, Services	\$203,418	\$115,026	\$252,901	\$252,901	174,750	\$224,750	\$344,750
Capital	\$0	\$0	\$1,564	\$1,564	0	\$0	\$3,000
Total 40062 HUMAN RESOURCES	\$722,530	\$600,450	\$697,929	\$697,929	787,637	\$817,637	\$1,180,656

	Actuals	Actuals	Actuals	YTD	Original	Adjusted	Budge
	FY 2020	FY 2021	FY 2022	FY 2022	FY 2022	FY 2022	FY 202
40072 FINANCE							
Personnel	\$662,726	\$666,611	\$654,902	\$654,902	785,178	\$781,178	\$963,
Mat, Suppls, Services	\$82,995	\$107,586	\$151,532	\$151,532	210,750	\$210,750	\$237,
Total 40072 FINANCE	\$745,721	\$774,198	\$806,434	\$806,434	995,928	\$991,928	\$1,201,
40082 TECHNICAL & CUSTOMER SERVICES							
Personnel	\$1,018,070	\$1,015,217	\$871,568	\$871,568	1,224,552	\$1,124,552	\$1,676,
Mat, Suppls, Services	\$760,095	\$826,206	\$692,206	\$692,206	763,000	\$823,000	\$1,361
Capital	\$9,829	\$56,264	\$19,884	\$19,884	28,900	\$28,900	\$28
Interfund Transfer	\$1,000	\$1,750	\$1,606	\$1,606	1,750	\$1,750	\$1,
Total 40082 TECHNICAL & CUSTOMER SERVICES	\$1,788,994	\$1,899,437	\$1,585,264	\$1,585,264	2,018,202	\$1,978,202	\$3,068
40091 BLDG MAINT ADM							
Personnel	\$725,976	\$644,115	\$581,960	\$581,960	828,808	\$748,808	\$1,075
Mat, Suppls, Services	\$752,520	\$748,323	\$644,412	\$644,412	737,950	\$818,450	\$882
Capital	\$27,361	\$0	\$0	\$0			\$36,
Interfund Transfer	\$14,000	\$18,500	\$16,951	\$16,951	18,500	\$18,500	\$18,
Total 40091 BLDG MAINT ADM	\$1,519,857	\$1,410,938	\$1,243,323	\$1,243,323	1,585,258	\$1,585,758	\$2,012
40092 PC MARC							
Personnel	\$970,123	\$887,190	\$776,682	\$776,682	914,582	\$954,377	\$1,041
Mat, Suppls, Services	\$341,546	\$357,031	\$354,771	\$354,771	354,022	\$357,022	\$475
Capital	\$10,852	\$2,083	\$15,449	\$15,449	8,300	\$8,300	\$22
Interfund Transfer	\$7,500	\$5,500	\$5,038	\$5,038	5,500	\$5,500	\$5
Total 40092 PC MARC	\$1,330,020	\$1,251,804	\$1,151,940	\$1,151,940		\$1,325,199	
40093 TENNIS							
Personnel	\$799,202	\$796,833	\$670,304	\$670,304	840,509	\$790,509	\$899
Mat, Suppls, Services	\$113,228	\$140,925	\$100,693	\$100,693	151,050	\$148,050	\$172
Capital	\$523	\$452	\$191	\$191	0	\$0	
Total 40093 TENNIS	\$912,953	\$938,210	\$771,189	\$771,189	991,559	\$938,559	\$1,072
40094 MCPOLIN BARN							
Personnel	\$26,554	\$27,013	\$18,481	\$18,481	40,458	\$37,458	\$43
Mat, Suppls, Services	\$13,759	\$16,318	\$11,023	\$11,023		\$15,200	\$15
Capital	\$483	\$0	\$0	\$0	-	\$1,000	\$1
Total 40094 MCPOLIN BARN	\$40,797	\$43,331	\$29,504	\$29,504		\$53,658	\$59
40098 RECREATION PROGRAMS							
Personnel	\$587,909	\$688,207	\$645,118	\$645,118	804,802	\$799,802	\$945
Mat, Suppls, Services	\$49,357	\$49,844	\$29,930	\$29,930		\$76,070	\$77
Total 40098 RECREATION PROGRAMS	\$637,266	\$738,051	\$675,048	\$675,048	880,872	\$875,872	
40100 COMMUNITY ENGAGEMENT			. ,				
Personnel	\$271,400	\$412,119	\$455,728	\$455,728	581,600	\$501,600	\$626
Mat, Suppls, Services	\$68,756	\$41,842		\$53,807		\$58,200	\$73,

	Actuals	Actuals	Actuals	YTD	Original	Adjusted	Budget
	FY 2020	FY 2021	FY 2022	FY 2022	FY 2022	FY 2022	FY 2023
Capital	\$0	\$1,852	\$86	\$86	2,000	\$2,000	\$2,000
Total 40100 COMMUNITY ENGAGEMENT	\$340,156	\$455,814	\$509,621	\$509,621	641,800	\$561,800	\$701,604
40101 ECONOMY							
Personnel	\$821,265	\$808,221	\$871,327	\$871,327	1,127,380	\$1,067,380	\$966,508
Mat, Suppls, Services	\$140,434	\$97,195	\$239,887	\$239,887	498,325	\$498,325	\$498,325
Capital	\$638	\$7,785	\$20,001	\$20,001	30,030	\$30,030	\$16,900
Total 40101 ECONOMY	\$962,338	\$913,201	\$1,131,214	\$1,131,214	1,655,735	\$1,595,735	\$1,481,733
40102 ENVIRONMENTAL REGULATORY							
Personnel	\$0	\$0	\$0	\$0	0	\$180,000	\$198,659
Mat, Suppls, Services	\$0	\$19,730	\$34,429	\$34,429	100,000	\$100,000	\$135,000
Total 40102 ENVIRONMENTAL REGULATORY	\$0	\$19,730	\$34,429	\$34,429	100,000	\$280,000	\$333,659
40104 ENVIRONMENTAL SUSTAINABILITY							
Personnel	\$352,890	\$297,344	\$281,594	\$281,594	398,927	\$373,927	\$453,492
Mat, Suppls, Services	\$262,340	\$51,174	\$114,933	\$114,933	257,900	\$257,900	\$282,900
Capital	\$0	\$0	\$1,910	\$1,910	0	\$0	\$0
Total 40104 ENVIRONMENTAL SUSTAINABILITY	\$615,230	\$348,518	\$398,436	\$398,436	656,827	\$631,827	\$736,392
40111 INSURANCE & SECURITY BONDS							
Interfund Transfer	\$777,096	\$823,716	\$847,627	\$847,627	924,685	\$924,685	\$980,030
Total 40111 INSURANCE & SECURITY BONDS	\$777,096	\$823,716	\$847,627	\$847,627	924,685	\$924,685	\$980,030
40118 LEAD TRAINING							
Mat, Suppls, Services	\$15,282	\$2,341	\$600	\$600	10,000	\$10,000	\$10,000
Total 40118 LEAD TRAINING	\$15,282	\$2,341	\$600	\$600	10,000	\$10,000	\$10,000
40122 SPEC. SRVC. CNTRT/HIST SOC MUS							
Mat, Suppls, Services	\$0	\$65,000	\$20,000	\$20,000	0	\$0	\$0
Total 40122 SPEC. SRVC. CNTRT/HIST SOC MUS	\$0	\$65,000	\$20,000	\$20,000	0	\$0	\$0
40126 TRANS TO SALES TAX BOND DSF							
Interfund Transfer	\$162,477	\$22,495	\$0	\$0	0	\$0	\$0
Total 40126 TRANS TO SALES TAX BOND DSF	\$162,477	\$22,495	\$0	\$0	0	\$0	\$0
40135 SPEC. SRVC. CNTRT./UNSPECIFIED							
Mat, Suppls, Services	\$533,708	\$250,000	\$447,920	\$447,920	630,000	\$630,000	\$630,000
Total 40135 SPEC. SRVC. CNTRT./UNSPECIFIED	\$533,708	\$250,000	\$447,920	\$447,920	630,000	\$630,000	\$630,000
40136 LEADERSHIP							
Personnel	\$70,453	\$70,292	\$57,270	\$57,270	70,070	\$70,070	\$70,070
Mat, Suppls, Services	\$41,699	\$13,113	\$25,447	\$25,447	50,000	\$50,000	\$50,000
Total 40136 LEADERSHIP	\$112,153	\$83,405	\$82,717	\$82,717	120,070	\$120,070	\$120,070
40137 GRANTS/HISTORICAL SOCIETY							
Mat, Suppls, Services	\$0	\$0	\$0	\$0	25,000	\$25,000	\$25,000
Total 40137 GRANTS/HISTORICAL SOCIETY	\$0	\$0	\$0	\$0	25,000	\$25,000	\$25,000
40144 CARES ACT EXPENDITURES							

	A stuals	A studie	Actuals	YTD	Original	A diversed	Dudget
	Actuals FY 2020	Actuals FY 2021	FY 2022	FY 2022	Original FY 2022	Adjusted FY 2022	Budget FY 2023
Mat Cumple Convices		\$2,200,000		\$0	0	\$0	\$504,529
Mat, Suppls, Services Total 40144 CARES ACT EXPENDITURES			\$0 #0				
	\$0	\$2,200,000	\$0	\$0	0	\$0	\$504,529
40146 VACANCY FACTOR	40	40	40	40	1 002 464	40	± 2.256.547
Personnel T. J. MARKE MAGANICA FACTOR	\$0		\$0		-1,883,464		\$-2,356,547
Total 40146 VACANCY FACTOR	\$0	\$0	\$0	\$0	-1,883,464	\$0	\$-2,356,547
40148 EMERGENCY MANAGEMENT	+100 770	+400 200	+02.554	+02.554	107.016	+107.016	+24 4 222
Personnel	\$109,772		\$92,554	\$92,554			\$314,320
Mat, Suppls, Services	\$31,140	' '	\$19,298	\$19,298			\$192,500
Capital	\$41,780						\$75,000
Total 40148 EMERGENCY MANAGEMENT	\$182,692	\$173,975	\$127,696	\$127,696	304,716	\$254,716	\$581,820
40149 ARTS & CULTURE							
Personnel	\$174,249		\$54,035	\$54,035	148,156		\$159,015
Mat, Suppls, Services	\$654,160			\$151,159			\$34,000
Total 40149 ARTS & CULTURE	\$828,409	\$78,667	\$205,194	\$205,194	182,156	\$182,156	\$193,015
40150 TRAILS O&M							
Personnel	\$0	\$0	\$0	\$0	0	\$0	\$503,074
Mat, Suppls, Services	\$0	\$0	\$0	\$0	100,000	\$100,000	\$107,000
Total 40150 TRAILS O&M	\$0	\$0	\$0	\$0	100,000	\$100,000	\$610,074
40151 SOCIAL EQUITY							
Personnel	\$33,756	\$30,914	\$8,106	\$8,106	48,206	\$48,206	\$53,838
Mat, Suppls, Services	\$28,074	\$37,581	\$0	\$0	106,479	\$106,479	\$106,479
Total 40151 SOCIAL EQUITY	\$61,830	\$68,496	\$8,106	\$8,106	154,685	\$154,685	\$160,317
40221 POLICE							
Personnel	\$5,500,634	\$5,501,740	\$4,982,325	\$4,982,325	5,940,440	\$6,031,737	\$7,021,808
Mat, Suppls, Services	\$247,367						
Capital	\$110,890						
Interfund Transfer	\$80,250			\$119,625			\$130,500
Total 40221 POLICE		\$5,963,069					
40222 DRUG EDUCATION	12,233,	,,,,,,,,,,,,,,,,,,,,,,,,,,,,,,,,,,,,,,,	12,222,22	72,222,22	., .,	7.00	,,,,,,,,,,,,,,,,,,,,,,,,,,,,,,,,,,,,,,,
Personnel	\$28,514	\$28,811	\$26,015	\$26,015	28,053	\$28,053	\$30,814
Mat, Suppls, Services	\$4,556		\$0	\$0	5,000		\$5,000
Total 40222 DRUG EDUCATION	\$33,070		\$26,015	\$26,015	33,053	\$33,053	\$35,814
40223 STATE LIQUOR ENFORCEMENT	ψ33,070	ψ33,712	Ψ20,013	Ψ20,013	33,033	ψ33,033	Ψ33,011
Personnel	\$77,250	\$49,082	\$6,048	\$6,048	54,243	\$54,243	\$59,750
Mat, Suppls, Services	\$77,230 \$0		\$0,0 <del>1</del> 0 \$0	\$0,0 <del>1</del> 0 \$0	-		\$10,000
Total 40223 STATE LIQUOR ENFORCEMENT	\$77,250		\$6,048	\$6,048	64,243	\$64,243	\$69,750
40231 COMMUNICATION CENTER	φ//,250	φ37,030	φυ,υ <del>1</del> 0	φυ,υ <del>1</del> 0	04,243	⊅0 <del>1</del> ,∠13	φυ5,/50
Mat, Suppls, Services	¢040.065	¢6/12 626	¢602 062	¢602 062	620 000	¢620 000	¢60E 000
	\$949,065		\$683,062	\$683,062	620,000		\$695,000
Total 40231 COMMUNICATION CENTER	\$949,065	\$643,626	\$683,062	\$683,062	620,000	\$620,000	\$695,000

	Actuals	Actuals	Actuals	YTD	Original	Adjusted	Budget
	FY 2020	FY 2021	FY 2022	FY 2022	FY 2022	FY 2022	FY 2023
40240 SPEC. SRVC. CONTRT/SISTER CITY ADMINISTR							
Mat, Suppls, Services	\$0	\$0	\$0	\$0	8,500	\$8,500	\$8,500
Total 40240 SPEC. SRVC. CONTRT/SISTER CITY ADMINISTR	\$0	\$0	\$0	\$0	8,500	\$8,500	\$8,500
40241 SPEC. SRVC. CONTRT/TRAILS MANAGEMENT							
Mat, Suppls, Services	\$0	\$0	\$0	\$0	15,000	\$15,000	\$15,000
Total 40241 SPEC. SRVC. CONTRT/TRAILS MANAGEMENT	\$0	\$0	\$0	\$0	15,000	\$15,000	\$15,000
40242 SPEC. SRVC. CONTRT/WASTE/RECYCLING MGMT							
Mat, Suppls, Services	\$0	\$50,000	\$0	\$0	50,000	\$50,000	\$50,000
Total 40242 SPEC. SRVC. CONTRT/WASTE/RECYCLING MGMT	\$0	\$50,000	\$0	\$0	50,000	\$50,000	\$50,000
40243 SPEC. SRVC. CONTRT/HOUSING RESOURCE							
Mat, Suppls, Services	\$0	\$0	\$0	\$0	15,000	\$15,000	\$15,000
Total 40243 SPEC. SRVC. CONTRT/HOUSING RESOURCE	\$0	\$0	\$0	\$0	15,000	\$15,000	\$15,000
40244 SPEC. SRVC CONTRT/LEGAL MEDIATION							
Mat, Suppls, Services	\$0	\$7,500	\$15,000	\$15,000	15,000	\$15,000	\$15,000
Total 40244 SPEC. SRVC CONTRT/LEGAL MEDIATION	\$0	\$7,500	\$15,000	\$15,000	15,000	\$15,000	\$15,000
40311 COMM DEVELOP ADMIN							
Personnel	\$517,545	\$273,217	\$181,764	\$181,764	415,221	\$395,221	\$634,797
Mat, Suppls, Services	\$29,968	\$31,512	\$67,665	\$67,665	79,915	\$100,507	\$116,015
Capital	\$0	\$0	\$0	\$0	450	\$450	\$450
Total 40311 COMM DEVELOP ADMIN	\$547,514	\$304,729	\$249,429	\$249,429	495,586	\$496,178	\$751,261
40313 ENGINEERING							
Personnel	\$245,030	\$444,709	\$473,781	\$473,781	736,253	\$618,050	\$942,702
Mat, Suppls, Services	\$279,689	\$118,018	\$155,404			\$131,425	\$139,520
Capital	\$0	\$298	\$0	\$0	200	\$200	\$200
Total 40313 ENGINEERING	\$524,719	\$563,025	\$629,184	\$629,184	865,378	\$749,675	\$1,082,422
10342 PLANNING DEPT.							
Personnel	\$900,264	\$905,982	\$906,040	\$906,040	1,202,576	\$1,102,576	\$1,425,949
Mat, Suppls, Services	\$95,765	\$121,474	\$74,078	\$74,078		\$139,993	\$305,375
Capital	\$634	\$553	\$0			\$4,000	\$4,000
Fotal 40342 PLANNING DEPT.	\$996,663	\$1,028,009	\$980,118			\$1,246,569	
40352 BUILDING DEPT.							
Personnel	\$1,533,385	\$1,513,544	\$1,373,807	\$1,373,807	2,222,271	\$1,924,612	\$2,355,643
Mat, Suppls, Services	\$104,929	\$55,089	\$55,950				
Capital	\$41,337	\$1,858	\$4,101				
Interfund Transfer	\$12,250	\$14,000	\$12,837			\$14,000	\$14,000
Total 40352 BUILDING DEPT.						\$2,060,112	
40412 PARKS & CEMETERY	, , , , , , , ,		. ,	. , ,			. , , ,
Personnel	\$1,491,292	\$1,453,596	\$1,133,460	\$1,133,460	1,582,182	\$1,532,182	\$1,764,735

	Actuals	Actuals	Actuals	YTD	Original	Adjusted	Budget
	FY 2020	FY 2021	FY 2022	FY 2022	FY 2022	FY 2022	FY 2023
Capital	\$5,835	\$8,425	\$5,210	\$5,210	12,793	\$12,793	\$17,793
Interfund Transfer	\$74,750	· · · · ·	\$106,106	\$106,106	115,750	1 -,	\$115,750
Total 40412 PARKS & CEMETERY	\$1,956,869	\$1,993,422	\$1,551,576	\$1,551,576	2,159,463	\$2,109,463	\$2,352,249
40421 STREET MAINTENANCE							
Personnel	\$1,311,073	\$1,393,650	\$1,387,211	\$1,387,211		\$1,741,776	\$2,084,629
Mat, Suppls, Services	\$403,947	\$428,134	\$410,249	\$410,249	621,297	\$621,297	\$621,297
Capital	\$2,756		\$0	\$0	1,000	' '	\$9,000
Interfund Transfer	\$457,500	\$263,500	\$241,549	\$241,549	263,500	\$263,500	\$263,500
Total 40421 STREET MAINTENANCE	\$2,175,276	\$2,085,284	\$2,039,009	\$2,039,009	2,727,573	\$2,627,573	\$2,978,426
40423 STREET LIGHTS/SIGN							
Mat, Suppls, Services	\$61,750	\$118,411	\$75,580	\$75,580	118,800	\$121,800	\$136,800
Capital	\$29,255	\$48,653	\$16,010	\$16,010	30,000	\$55,000	\$55,000
Total 40423 STREET LIGHTS/SIGN	\$91,005	\$167,064	\$91,590	\$91,590	148,800	\$176,800	\$191,800
40424 SWEDE ALLEY PARKING STRUCT.							
Mat, Suppls, Services	\$38,982	\$37,364	\$19,396	\$19,396	41,100	\$41,100	\$41,100
Capital	\$1,754	\$0	\$0	\$0	4,500	\$4,500	\$4,500
Total 40424 SWEDE ALLEY PARKING STRUCT.	\$40,736	\$37,364	\$19,396	\$19,396	45,600	\$45,600	\$45,600
40551 LIBRARY					·		
Personnel	\$1,070,939	\$1,080,772	\$1,029,474	\$1,029,474	1,266,542	\$1,246,542	\$1,440,301
Mat, Suppls, Services	\$271,150	\$258,942	\$228,029	\$228,029	291,263	\$313,502	\$330,446
Capital	\$9,884	\$16,456	\$40,988	\$40,988	10,000	\$10,000	\$13,000
Total 40551 LIBRARY	\$1,351,973	\$1,356,170			1,567,805		
40621 RDA - OPERATIONS							
Mat, Suppls, Services	\$0	\$1,262,266	\$1,257,547	\$1,257,547	1,300,000	\$1,300,000	\$1,300,000
Total 40621 RDA - OPERATIONS		\$1,262,266					
40700 LUMP MERIT			. , ,				
Personnel	\$0	\$0	\$0	\$0	850,000	\$850,000	\$850,000
Total 40700 LUMP MERIT	\$0	\$0	\$0	\$0	850,000	\$850,000	\$850,000
40821 TRANS TO OTHER FUND					,	, ,	
Interfund Transfer	\$1,310,600	\$1,485,138	\$1,476,376	\$1,476,376	1,610,600	\$5,060,901	\$1,610,600
Total 40821 TRANS TO OTHER FUND		\$1,485,138					
40981 CONTINGENCY/GENERAL	42/523/555	4-710-7-00	4-7 11 0/21 0	4 - 7 7	_,,	40,000,000	<del>+-//</del>
Mat, Suppls, Services	\$59,000	\$0	\$7,825	\$7,825	100,000	\$100,000	\$100,000
Contingency	\$10,000	\$0	\$0	\$0	,	. ,	\$100,000
Total 40981 CONTINGENCY/GENERAL	\$69,000	\$0	\$7,825	\$7,825	200,000	\$200,000	\$200,000
40985 CONTINGENCY/SNOW REMOVAL	φοσ,σσσ	ΨΟ	Ψ1,023	Ψ1,023	200,000	Ψ200,000	φ=50,000
Contingency	\$0	\$0	\$0	\$0	50,000	\$50,000	\$50,000
Total 40985 CONTINGENCY/SNOW REMOVAL	\$0	\$0 \$0	\$0 \$0	\$0 \$0	50,000	\$50,000	\$50,000
40986 CONTINGENCY/COUNCIL	φ0	<b>40</b>	<b>40</b>	<b>40</b>	30,000	Ψ30,000	Ψ50,000
TO TO CONTINUE INCI/COUNCIL							

	A studio	A atuala	A ctuals	VTD	Original	۸ ما:عد ما	Dude +
	Actuals	Actuals	Actuals	YTD	Original	Adjusted	Budget
	FY 2020	FY 2021	FY 2022	FY 2022	FY 2022	FY 2022	FY 2023
Contingency	\$299,795	\$918	\$24,600	\$24,600	50,000		\$50,000
Total 40986 CONTINGENCY/COUNCIL	\$299,795	\$918	\$24,600	\$24,600	50,000	\$50,000	\$50,000
40990 EMERGENCY CONTINGENCY							
Contingency	\$52,422	\$171,824	\$0	\$0	100,000	\$100,000	\$100,000
Total 40990 EMERGENCY CONTINGENCY	\$52,422	\$171,824	\$0	\$0	100,000	\$100,000	\$100,000
40999 END BAL SUR(DEF)							
Ending Balance	\$12,987,123		\$0			\$17,860,695	
Total 40999 END BAL SUR(DEF)	\$12,987,123	\$19,222,320	\$0	\$0	12,134,585	\$17,860,695	\$13,837,857
42170 DESTINATION TOURISM							
Mat, Suppls, Services	\$64,743	\$25,044	\$17,678	\$17,678	0	\$0	\$0
Total 42170 DESTINATION TOURISM	\$64,743	\$25,044	\$17,678	\$17,678	0	\$0	\$0
42180 SUNDANCE MITIGATION							
Mat, Suppls, Services	\$309,234	\$310,829	\$0	\$0	302,600	\$302,600	\$302,600
Total 42180 SUNDANCE MITIGATION	\$309,234	\$310,829	\$0	\$0	302,600	\$302,600	\$302,600
42181 ECONOMIC DEVELOPMENT GRANT							
Mat, Suppls, Services	\$0	\$0	\$0	\$0	10,000	\$10,000	\$10,000
Total 42181 ECONOMIC DEVELOPMENT GRANT	\$0	\$0	\$0	\$0	10,000	\$10,000	\$10,000
42182 PUBLIC ART							
Mat, Suppls, Services	\$2,800	\$500	\$0	\$0	7,000	\$7,000	\$7,000
Total 42182 PUBLIC ART	\$2,800	\$500	\$0	\$0	7,000	\$7,000	\$7,000
42183 MENTAL HEALTH		·			·		
Mat, Suppls, Services	\$60,000	\$60,000	\$60,000	\$60,000	60,000	\$60,000	\$120,000
Total 42183 MENTAL HEALTH	\$60,000	\$60,000	\$60,000	\$60,000	60,000	\$60,000	\$120,000
42190 MARSAC-SWEDE CONDO HOA							
Mat, Suppls, Services	\$14,400	\$11,160	\$13,200	\$13,200	13,000	\$13,000	\$13,000
Total 42190 MARSAC-SWEDE CONDO HOA	\$14,400	\$11,160	\$13,200	\$13,200	13,000	\$13,000	\$13,000
42200 RDA OPERATING EXPENDITURE					,		
Mat, Suppls, Services	\$80	\$275	\$120	\$120	0	\$0	\$0
Total 42200 RDA OPERATING EXPENDITURE	\$80	\$275	\$120	\$120	0	\$0	\$0
42305 ABATEMENT			·			·	·
Mat, Suppls, Services	\$0	\$0	\$0	\$0	48,688	\$48,688	\$48,688
Total 42305 ABATEMENT	\$0	\$0	\$0	\$0	48,688	\$48,688	\$48,688
42310 HISTORICAL INCENTIVE GRANT		1 -			7,222	, ,,,,,,	, ,,,,,,,,,,,,,,,,,,,,,,,,,,,,,,,,,,,,,
Mat, Suppls, Services	\$47,136	\$47,136	\$10,050	\$10,050	47,136	\$47,136	\$47,136
Total 42310 HISTORICAL INCENTIVE GRANT	\$47,136	\$47,136	\$10,050	\$10,050	47,136		\$47,136
43010 BUSINESS IMPROVEMENT DISTRICT	ψ,250	4 .7 / 200	Ψ10,000	420,000	.,,,,,,,,,,,,,,,,,,,,,,,,,,,,,,,,,,,,,,	ų <b>/25</b> 0	ψ /250
Mat, Suppls, Services	\$71,685	\$50,673	\$0	\$0	64,419	\$64,419	\$64,419
Total 43010 BUSINESS IMPROVEMENT DISTRICT	\$71,685	\$50,673	\$0	\$0	64,419	\$64,419	\$64,419
43015 UTILITIES EXPENDITURE	4, 1,000	450,075	ΨΟ	ΨŪ	J 1, 123	<b>401/12</b>	701/120
10010 OTTETTED EXILIBITIONS							

					Original FY 2022	Adjusted FY 2022	Budget FY 2023
Mat, Suppls, Services	\$715,000	\$715,000	\$0	\$0	715,000	\$715,000	\$715,000
Total 43015 UTILITIES EXPENDITURE	\$715,000	\$715,000	\$0	\$0	715,000	\$715,000	\$715,000
TOTAL	\$47,826,410	\$55,580,585	\$31,088,188	\$31,088,188	52,627,547	\$62,855,483	\$61,631,888

# **QUINNS RECREATION COMPLEX - Budget Summary**

## 012 QUINNS RECREATION COMPLEX

### **Revenue Summary**

1 1 3 1 3 1 1 1 1 1 1 1 1 1 1 1 1 1 1 1							
			Actuals	YTD	Original	Adjusted	Budget
	FY 2020	FY 2021	FY 2022	FY 2022	FY 2022	FY 2022	FY 2023
Revenues							
County/SP District Revenue	\$0	\$10,300	\$0	\$0	0	\$0	\$0
Recreation	\$1,753	\$638	\$1,814	\$1,814	4,957	\$4,957	\$5,218
Ice	\$691,828	\$634,725	\$643,204	\$643,204	907,421	\$907,421	\$955,233
Misc. Revenues	\$3,651	\$127	\$361	\$361	1,250	\$1,250	\$1,316
Special Revenues & Resources	\$3,500	\$5,000	\$0	\$0	0	\$0	\$0
Total Revenues	\$700,731	\$650,790	\$645,379	\$645,379	913,628	\$913,628	\$961,767
Other							
Beginning Balance	\$-4,803,352	\$-5,138,717	\$-5,621,751	\$-5,621,751	-5,727,889	\$-5,621,751	\$-6,064,295
Total Other	\$-4,803,352	\$-5,138,717	\$-5,621,751	\$-5,621,751	-5,727,889	\$-5,621,751	\$-6,064,295
TOTAL	\$-4,102,621	\$-4,487,927	\$-4,976,372	\$-4,976,372	-4,814,261	\$-4,708,123	\$-5,102,528

## 012 QUINNS RECREATION COMPLEX

## **Expense Summary**

	Actuals FY 2020	Actuals FY 2021	Actuals FY 2022	YTD FY 2022	Original FY 2022	Adjusted FY 2022	Budget FY 2023
Depts							
Personnel	\$764,304	\$826,807	\$799,936	\$799,936	944,214	\$975,372	\$1,140,200
Mat, Suppls, Services	\$271,792	\$307,017	\$257,154	\$257,154	379,800	\$379,800	\$400,679
Capital	\$0	\$0	\$0	\$0	1,000	\$1,000	\$1,000
Total Depts	\$1,036,096	\$1,133,824	\$1,057,090	\$1,057,090	1,325,014	\$1,356,172	\$1,541,879
Other							
Ending Balance	\$-5,138,717	\$-5,621,751	\$0	\$0	-6,139,275	\$-6,064,295	\$-6,644,407
Total Other	\$-5,138,717	\$-5,621,751	\$0	\$0	-6,139,275	\$-6,064,295	\$-6,644,407
TOTAL	\$-4,102,621	\$-4,487,927	\$1,057,090	\$1,057,090	-4,814,261	\$-4,708,123	\$ <b>-5,102,52</b> 8

**012 QUINNS RECREATION COMPLEX** 

## **Revenue by Type**

Revenue By Type         Actuals FY 2020         Actuals FY 2021         Actuals FY 2022         Actuals FY 2022         YTD Voignal FY 2022         Adjusted FY 2022         Budget FY 2023           County/SP District Revenue         \$10,300         \$0
County/SP District Revenue  012-33312 RECR, ARTS & PARK - RAP TAX GRANT  \$0 \$10,300 \$0 \$0 \$0 \$0 \$0 \$0 \$0 \$0 \$0 \$0 \$0 \$0 \$
\$10,3312 RECR, ARTS & PARK - RAP TAX GRANT   \$0   \$10,300   \$0   \$0   \$0   \$0   \$0   \$0   \$0
Total County/SP District Revenue         \$0         \$10,300         \$0         \$0         \$0         \$0           Recreation         \$1,753         \$638         \$1,814         \$1,814         4,957         \$4,957         \$5,218           Total Recreation         \$1,753         \$638         \$1,814         \$1,814         4,957         \$4,957         \$5,218           Total Recreation         \$1,753         \$638         \$1,814         \$1,814         4,957         \$4,957         \$5,218           Ice         1012-34727 EMPLOYEE WELLNESS         \$-676         \$-2,653         \$41         \$41         0         \$0         \$0           012-34728 EQUIP/LOCKER/SKATE RENTAL         \$31,289         \$14,906         \$30,833         \$30,833         34,330         \$34,330         \$36,139           012-34732 DCOR RENTAL         \$60,12         \$2,160         \$4,204         \$4,204         6,186         \$6,186         \$6,512           012-34731 LEAGUES         \$123,391         \$70,630         \$100,818         \$107,417         \$31,65         \$31,733         \$12,933         \$10,918         \$10,818         \$17,494         \$197,373         \$12,3473         \$12,417         \$3,165         \$31,655         \$34,193         \$3,665         \$34,613
Recreation         \$1,753         \$638         \$1,814         \$1,814         \$4,957         \$4,957         \$5,218           Total Recreation         \$1,753         \$638         \$1,814         \$1,814         \$4,957         \$4,957         \$5,218           Ice         \$1,753         \$638         \$1,814         \$1,814         \$4,957         \$5,218           Ice         \$1,753         \$638         \$1,814         \$1,814         \$4,957         \$5,218           Ice         \$1,753         \$638         \$1,814         \$1,814         \$4,957         \$5,218           Ice         \$1,753         \$638         \$1,814         \$1,481         \$4,957         \$5,218           Ice         \$1,753         \$638         \$1,481         \$1,481         \$1,481         \$1,481         \$1,481         \$1,481         \$1,481         \$1,481
012-34696 VENDING COMMISSION         \$1,753         \$638         \$1,814         \$1,814         4,957         \$4,957         \$5,218           Total Recreation         \$1,753         \$638         \$1,814         \$1,814         4,957         \$4,957         \$5,218           Ice         012-34727 EMPLOYEE WELLNESS         \$-676         \$-2,653         \$-41         \$-41         0         \$0         \$0           012-34728 EQUIP/LOCKER/SKATE RENTAL         \$31,289         \$14,906         \$30,833         \$30,833         34,330         \$34,330         \$36,139           012-34729 ROOM RENTAL         \$6,012         \$2,160         \$4,204         \$4,204         6,186         \$6,5182           012-34730 ICE RENTAL         \$62,912         \$67,444         \$73,493         \$73,493         236,817         \$236,817         \$249,294           012-34731 LEAGUES         \$123,391         \$70,630         \$100,818         \$100,818         \$187,494         \$197,373         \$12-34731         \$10,741         \$43,274         \$32,415         \$49,973         \$49,973         \$49,973         \$49,973         \$10,973,3165         \$31,65         \$31,65         \$34,913         \$12,3473         \$10,743         \$10,973         \$10,973         \$49,973         \$49,973         \$49,973
Total Recreation         \$1,753         \$638         \$1,814         \$1,814         \$4,957         \$4,957         \$5,218           Ice         012-34727 EMPLOYEE WELLNESS         \$-676         \$-2,653         \$-41         \$-41         0         \$0         \$0           012-34728 EQUIP/LOCKER/SKATE RENTAL         \$31,289         \$14,906         \$30,833         \$30,833         34,330         \$34,330         \$36,139           012-34729 ROOM RENTAL         \$60,12         \$2,160         \$4,204         \$4,204         6,186         \$6,186         \$6,512           012-34730 ICE RENTAL         \$62,912         \$67,444         \$73,493         \$73,493         236,817         \$236,817         \$249,294           012-34731 LEAGUES         \$123,391         \$70,630         \$100,818         \$100,818         187,494         \$187,494         \$197,373           012-34733 DROP-IN HOCKEY         \$10,981         \$14,858         \$16,117         \$16,117         33,165         \$33,165         \$34,913           012-34734 DROP-IN HOCKEY         \$32,401         \$43,274         \$32,415         \$32,415         \$49,973         \$49,973         \$52,606           012-34736 DROP-IN PSPEEDSKATING         \$17,805         \$12,912         \$9,588         \$9,588         \$1,553
Ice         \$-2,653         \$-41         \$-41         0         \$0         \$0           012-34727 EMPLOYEE WELLNESS         \$-676         \$-2,653         \$-41         \$-41         0         \$0         \$0           012-34728 EQUIP/LOCKER/SKATE RENTAL         \$31,289         \$14,906         \$30,833         \$30,833         34,330         \$34,330         \$36,139           012-34729 ROOM RENTAL         \$6,012         \$2,160         \$4,204         \$4,204         6,186         \$6,186         \$6,512           012-34730 ICE RENTAL         \$62,912         \$67,444         \$73,493         \$73,493         236,817         \$236,817         \$249,294           012-34731 LEAGUES         \$123,391         \$70,630         \$100,818         \$100,818         187,494         \$187,494         \$197,373           012-34732 LEARN TO PLAY HOCKEY         \$10,981         \$14,858         \$16,117         \$16,117         \$33,165         \$33,165         \$34,913           012-34733 DROP-IN HOCKEY         \$32,401         \$43,274         \$32,415         \$49,973         \$49,973         \$52,606           012-34734 DROP-IN SPEEDSKATING         \$17,805         \$12,912         \$9,588         \$13,553         \$13,553         \$14,267           012-34736 SEATIL SALES
012-34727 EMPLOYEE WELLNESS         \$-676         \$-2,653         \$-41         \$-41         0         \$0         \$0           012-34728 EQUIP/LOCKER/SKATE RENTAL         \$31,289         \$14,906         \$30,833         \$30,833         34,330         \$34,330         \$36,139           012-34729 ROOM RENTAL         \$6,012         \$2,160         \$4,204         \$4,204         6,186         \$6,186         \$6,512           012-34730 ICE RENTAL         \$62,912         \$67,444         \$73,493         \$73,493         236,817         \$236,817         \$249,294           012-34731 LEAGUES         \$123,391         \$70,630         \$100,818         \$100,818         \$187,494         \$187,494         \$197,373           012-34732 LEARN TO PLAY HOCKEY         \$10,981         \$14,858         \$16,117         \$16,117         \$33,165         \$33,165         \$34,913           012-34733 DROP-IN HOCKEY         \$10,981         \$14,858         \$16,117         \$16,117         \$49,973         \$49,973         \$52,606           012-34734 DROP-IN SPEEDSKATING         \$17,805         \$12,912         \$9,588         \$9,588         \$13,553         \$13,553         \$14,267           012-34735 RETAIL SALES         \$23,698         \$24,914         \$21,643         \$21,643         \$2,606
012-34728 EQUIP/LOCKER/SKATE RENTAL         \$11,289         \$14,906         \$30,833         \$30,833         34,330         \$34,330         \$36,139           012-34729 ROOM RENTAL         \$6,012         \$2,160         \$4,204         \$4,204         6,186         \$6,186         \$6,512           012-34730 ICE RENTAL         \$62,912         \$67,444         \$73,493         \$73,493         236,817         \$236,817         \$249,294           012-34731 LEAGUES         \$123,391         \$70,630         \$100,818         \$100,818         187,494         \$187,494         \$197,373           012-34732 LEARN TO PLAY HOCKEY         \$10,981         \$14,858         \$16,117         \$31,165         \$33,165         \$34,913           012-34733 DROP-IN HOCKEY         \$32,401         \$43,274         \$32,415         \$49,973         \$49,973         \$52,606           012-34734 DROP-IN SPEEDSKATING         \$17,805         \$12,912         \$9,588         \$9,588         \$13,553         \$13,553         \$14,267           012-34735 RETAIL SALES         \$23,698         \$24,914         \$21,643         \$21,643         \$42,606         \$42,606         \$44,851           012-34736 SKATE SERVICES         \$9,182         \$10,213         \$10,973         \$10,973         \$14,303         \$14,303
012-34729 ROOM RENTAL         \$6,012         \$2,160         \$4,204         \$4,204         \$6,186         \$6,186         \$6,512           012-34730 ICE RENTAL         \$62,912         \$67,444         \$73,493         \$73,493         236,817         \$236,817         \$249,294           012-34731 LEAGUES         \$123,391         \$70,630         \$100,818         \$100,818         187,494         \$197,373           012-34732 LEARN TO PLAY HOCKEY         \$10,981         \$14,858         \$16,117         \$16,117         33,165         \$33,165         \$33,165         \$33,165         \$34,913           012-34733 DROP-IN HOCKEY         \$32,401         \$43,274         \$32,415         \$32,415         49,973         \$49,973         \$52,606           012-34734 DROP-IN SPEEDSKATING         \$17,805         \$12,912         \$9,588         \$9,588         \$13,553         \$13,553         \$14,267           012-34735 RETAIL SALES         \$23,698         \$24,914         \$21,643         \$21,643         42,606         \$42,606         \$44,851           012-34736 SKATE SERVICES         \$9,182         \$10,213         \$10,973         \$10,973         \$14,303         \$14,303         \$15,057           012-34738 SEASON PASSES         \$2,467         \$2,097         \$175         \$175
012-34730 ICE RENTAL         \$62,912         \$67,444         \$73,493         \$73,493         \$236,817         \$236,817         \$249,294           012-34731 LEAGUES         \$123,391         \$70,630         \$100,818         \$100,818         187,494         \$187,494         \$197,373           012-34732 LEARN TO PLAY HOCKEY         \$10,981         \$14,858         \$16,117         \$16,117         33,165         \$33,165         \$34,913           012-34733 DROP-IN HOCKEY         \$32,401         \$43,274         \$32,415         \$49,973         \$49,973         \$52,606           012-34734 DROP-IN SPEEDSKATING         \$17,805         \$12,912         \$9,588         \$9,588         13,553         \$13,553         \$14,267           012-34735 RETAIL SALES         \$23,698         \$24,914         \$21,643         \$21,643         42,606         \$42,606         \$44,851           012-34736 SKATE SERVICES         \$9,182         \$10,213         \$10,973         \$10,973         \$14,303         \$14,303         \$15,057           012-34737 ADVERTISING         \$10,340         \$6,502         \$9,200         \$9,200         \$35,362         \$35,362         \$37,225           012-34738 SEASON PASSES         \$2,467         \$2,097         \$175         \$175         \$1,383         \$1,383 </td
012-34731 LEAGUES         \$123,391         \$70,630         \$100,818         \$100,818         187,494         \$187,494         \$197,373           012-34732 LEARN TO PLAY HOCKEY         \$10,981         \$14,858         \$16,117         \$16,117         33,165         \$33,165         \$34,913           012-34733 DROP-IN HOCKEY         \$32,401         \$43,274         \$32,415         \$32,415         49,973         \$49,973         \$52,606           012-34734 DROP-IN SPEEDSKATING         \$17,805         \$12,912         \$9,588         \$9,588         13,553         \$13,553         \$14,267           012-34735 RETAIL SALES         \$23,698         \$24,914         \$21,643         \$21,643         42,606         \$42,606         \$44,851           012-34736 SKATE SERVICES         \$9,182         \$10,213         \$10,973         \$10,973         14,303         \$14,303         \$15,057           012-34737 ADVERTISING         \$10,340         \$6,502         \$9,200         \$9,200         35,362         \$35,362         \$37,225           012-34738 SEASON PASSES         \$2,467         \$2,097         \$175         \$175         1,383         \$1,383         \$1,456           012-34764 FREESTYLE         \$84,027         \$78,907         \$55,888         \$55,888         82,444
012-34732 LEARN TO PLAY HOCKEY       \$10,981       \$14,858       \$16,117       \$16,117       33,165       \$33,165       \$34,913         012-34733 DROP-IN HOCKEY       \$32,401       \$43,274       \$32,415       \$32,415       49,973       \$49,973       \$52,606         012-34734 DROP-IN SPEEDSKATING       \$17,805       \$12,912       \$9,588       \$9,588       13,553       \$13,553       \$14,267         012-34735 RETAIL SALES       \$23,698       \$24,914       \$21,643       \$21,643       42,606       \$42,606       \$44,851         012-34736 SKATE SERVICES       \$9,182       \$10,213       \$10,973       \$10,973       \$14,303       \$14,303       \$15,057         012-34737 ADVERTISING       \$10,340       \$6,502       \$9,200       \$9,200       35,362       \$35,362       \$37,225         012-34738 SEASON PASSES       \$2,467       \$2,097       \$175       \$175       \$1,383       \$1,383       \$1,456         012-34740 PRIVATE LESSONS       \$3,026       \$1,045       \$8,887       \$8,887       6,579       \$6,579       \$6,926         012-34764 FREESTYLE       \$84,027       \$78,907       \$55,888       \$55,888       82,444       \$82,444       \$86,788         012-34765 CLASSES       \$53,150       \$50,601<
012-34733 DROP-IN HOCKEY       \$32,401       \$43,274       \$32,415       \$32,415       49,973       \$49,973       \$52,606         012-34734 DROP-IN SPEEDSKATING       \$17,805       \$12,912       \$9,588       \$9,588       13,553       \$13,553       \$14,267         012-34735 RETAIL SALES       \$23,698       \$24,914       \$21,643       \$21,643       42,606       \$42,606       \$44,851         012-34736 SKATE SERVICES       \$9,182       \$10,213       \$10,973       \$10,973       14,303       \$14,303       \$15,057         012-34737 ADVERTISING       \$10,340       \$6,502       \$9,200       \$9,200       35,362       \$35,362       \$37,225         012-34738 SEASON PASSES       \$2,467       \$2,097       \$175       \$175       1,383       \$1,383       \$1,456         012-34740 PRIVATE LESSONS       \$3,026       \$1,045       \$8,887       \$8,887       6,579       \$6,579       \$6,926         012-34764 FREESTYLE       \$84,027       \$78,907       \$55,888       \$55,888       82,444       \$82,444       \$86,788         012-34765 CLASSES       \$53,150       \$50,601       \$68,477       \$68,477       80,527       \$80,527       \$84,770         012-34769 DROP-IN PROGRAMS       \$35,712       \$48,774
012-34734 DROP-IN SPEEDSKATING         \$17,805         \$12,912         \$9,588         \$9,588         13,553         \$13,553         \$14,267           012-34735 RETAIL SALES         \$23,698         \$24,914         \$21,643         \$21,643         42,606         \$42,606         \$44,851           012-34736 SKATE SERVICES         \$9,182         \$10,213         \$10,973         \$10,973         14,303         \$14,303         \$15,057           012-34737 ADVERTISING         \$10,340         \$6,502         \$9,200         \$9,200         35,362         \$35,362         \$37,225           012-34738 SEASON PASSES         \$2,467         \$2,097         \$175         \$175         1,383         \$1,383         \$1,456           012-34740 PRIVATE LESSONS         \$3,026         \$1,045         \$8,887         \$8,887         6,579         \$6,579         \$6,926           012-34764 FREESTYLE         \$84,027         \$78,907         \$55,888         \$55,888         82,444         \$82,444         \$86,788           012-34765 CLASSES         \$53,150         \$50,601         \$68,477         \$68,477         80,527         \$80,527         \$84,770           012-34769 DROP-IN PROGRAMS         \$35,712         \$48,774         \$42,345         \$42,345         79,619         \$79,619
012-34735 RETAIL SALES         \$23,698         \$24,914         \$21,643         \$21,643         42,606         \$42,606         \$44,851           012-34736 SKATE SERVICES         \$9,182         \$10,213         \$10,973         \$10,973         14,303         \$14,303         \$15,057           012-34737 ADVERTISING         \$10,340         \$6,502         \$9,200         \$9,200         35,362         \$35,362         \$37,225           012-34738 SEASON PASSES         \$2,467         \$2,097         \$175         \$175         1,383         \$1,383         \$1,456           012-34740 PRIVATE LESSONS         \$3,026         \$1,045         \$8,887         \$8,887         6,579         \$6,579         \$6,529           012-34764 FREESTYLE         \$84,027         \$78,907         \$55,888         \$55,888         82,444         \$82,444         \$86,788           012-34765 CLASSES         \$53,150         \$50,601         \$68,477         \$68,477         80,527         \$80,527         \$84,760           012-34769 DROP-IN PROGRAMS         \$35,712         \$48,774         \$42,345         79,619         \$79,619         \$83,814           012-34770 FIELDS RENTAL         \$4,945         \$-9         \$3,489         \$3,489         3,080         \$3,080         \$3,242 </td
012-34736 SKATE SERVICES         \$9,182         \$10,213         \$10,973         \$10,973         \$14,303         \$14,303         \$15,057           012-34737 ADVERTISING         \$10,340         \$6,502         \$9,200         \$9,200         35,362         \$35,362         \$37,225           012-34738 SEASON PASSES         \$2,467         \$2,097         \$175         \$175         1,383         \$1,383         \$1,456           012-34740 PRIVATE LESSONS         \$3,026         \$1,045         \$8,887         \$8,887         6,579         \$6,579         \$6,926           012-34764 FREESTYLE         \$84,027         \$78,907         \$55,888         \$55,888         82,444         \$82,444         \$86,788           012-34765 CLASSES         \$53,150         \$50,601         \$68,477         \$68,477         80,527         \$80,527         \$84,770           012-34769 DROP-IN PROGRAMS         \$35,712         \$48,774         \$42,345         79,619         \$79,619         \$83,814           012-34770 FIELDS RENTAL         \$4,945         \$-9         \$3,489         \$3,489         3,080         \$3,080         \$3,242
012-34737 ADVERTISING         \$10,340         \$6,502         \$9,200         \$9,200         35,362         \$35,362         \$37,225           012-34738 SEASON PASSES         \$2,467         \$2,097         \$175         \$175         1,383         \$1,383         \$1,456           012-34740 PRIVATE LESSONS         \$3,026         \$1,045         \$8,887         \$8,887         6,579         \$6,579         \$6,926           012-34764 FREESTYLE         \$84,027         \$78,907         \$55,888         \$55,888         82,444         \$82,444         \$86,788           012-34765 CLASSES         \$53,150         \$50,601         \$68,477         \$68,477         80,527         \$80,527         \$84,770           012-34769 DROP-IN PROGRAMS         \$35,712         \$48,774         \$42,345         \$42,345         79,619         \$79,619         \$83,814           012-34770 FIELDS RENTAL         \$4,945         \$-9         \$3,489         \$3,489         3,080         \$3,080         \$3,242
012-34738 SEASON PASSES         \$2,467         \$2,097         \$175         \$175         1,383         \$1,383         \$1,456           012-34740 PRIVATE LESSONS         \$3,026         \$1,045         \$8,887         \$8,887         6,579         \$6,579         \$6,926           012-34764 FREESTYLE         \$84,027         \$78,907         \$55,888         \$55,888         82,444         \$82,444         \$86,788           012-34765 CLASSES         \$53,150         \$50,601         \$68,477         \$68,477         80,527         \$80,527         \$84,770           012-34769 DROP-IN PROGRAMS         \$35,712         \$48,774         \$42,345         \$42,345         79,619         \$79,619         \$83,814           012-34770 FIELDS RENTAL         \$4,945         \$-9         \$3,489         \$3,489         3,080         \$3,080         \$3,242
012-34740 PRIVATE LESSONS       \$3,026       \$1,045       \$8,887       \$8,887       6,579       \$6,579       \$6,926         012-34764 FREESTYLE       \$84,027       \$78,907       \$55,888       \$55,888       82,444       \$82,444       \$86,788         012-34765 CLASSES       \$53,150       \$50,601       \$68,477       \$68,477       80,527       \$80,527       \$84,770         012-34769 DROP-IN PROGRAMS       \$35,712       \$48,774       \$42,345       \$42,345       79,619       \$79,619       \$83,814         012-34770 FIELDS RENTAL       \$4,945       \$-9       \$3,489       \$3,489       3,080       \$3,080       \$3,242
012-34764 FREESTYLE       \$84,027       \$78,907       \$55,888       \$55,888       82,444       \$82,444       \$86,788         012-34765 CLASSES       \$53,150       \$50,601       \$68,477       \$68,477       80,527       \$80,527       \$84,770         012-34769 DROP-IN PROGRAMS       \$35,712       \$48,774       \$42,345       \$42,345       79,619       \$79,619       \$83,814         012-34770 FIELDS RENTAL       \$4,945       \$-9       \$3,489       \$3,489       3,080       \$3,080       \$3,242
012-34765 CLASSES       \$53,150       \$50,601       \$68,477       \$68,477       \$0,527       \$80,527       \$84,770         012-34769 DROP-IN PROGRAMS       \$35,712       \$48,774       \$42,345       \$42,345       79,619       \$79,619       \$83,814         012-34770 FIELDS RENTAL       \$4,945       \$-9       \$3,489       \$3,489       3,080       \$3,080       \$3,242
012-34769 DROP-IN PROGRAMS       \$35,712       \$48,774       \$42,345       \$42,345       79,619       \$79,619       \$83,814         012-34770 FIELDS RENTAL       \$4,945       \$-9       \$3,489       \$3,489       3,080       \$3,080       \$3,242
012-34770 FIELDS RENTAL \$4,945 \$-9 \$3,489 \$3,489 3,080 \$3,080 \$3,242
012-34786 ICE RENTAL (SALES TAX EXEMPT) \$181,168 \$188,150 \$154,700 \$154,700 0 \$0
Total Ice \$691,828 \$634,725 \$643,204 \$643,204 907,421 \$907,421 \$955,233
Misc. Revenues
012-36911 OTHER MISCELLANEOUS \$3,713 \$0 \$0 1,250 \$1,250 \$1,316
012-36921 CASH OVER/SHORT \$-62 \$127 \$361 \$361 0 \$0 \$0
Total Misc. Revenues \$3,651 \$127 \$361 \$361 1,250 \$1,250 \$1,316
Special Revenues & Resources
012-39110 DONATIONS \$3,500 \$5,000 \$0 \$0 \$0
Total Special Revenues & Resources \$3,500 \$5,000 \$0 \$0 \$0
Beginning Balance
012-39990 BEGINNING BALANCE \$-4,803,352 \$-5,138,717 \$-5,621,751 \$-5,621,751 -5,727,889 \$-5,621,751 \$-6,064,295
Total Beginning Balance \$-4,803,352 \$-5,138,717 \$-5,621,751 \$-5,621,751 -5,727,889 \$-5,621,751 \$-6,064,295
TOTAL \$-4,102,621 \$-4,487,927 \$-4,976,372 \$-4,976,372 -4,814,261 \$-4,708,123 \$-5,102,528

## **Expenditures by Department & Type**

Expenditures by Dep	Expenditures by Department & Type										
	Actuals	Actuals	Actuals	YTD	Original	Adjusted	Budget				
	FY 2020	FY 2021	FY 2022	FY 2022	FY 2022	FY 2022	FY 2023				
40095 ICE FACILITY											
Personnel	\$650,213	\$656,874	\$630,360	\$630,360	714,068	\$753,226	\$890,877				
Mat, Suppls, Services	\$230,895	\$245,365	\$212,173	\$212,173	316,600	\$316,600	\$337,479				
Capital	\$0	\$0	\$0	\$0	1,000	\$1,000	\$1,000				
Total 40095 ICE FACILITY	\$881,107	\$902,239	\$842,533	\$842,533	1,031,668	\$1,070,826	\$1,229,356				
40096 FIELDS											
Personnel	\$114,091	\$169,934	\$169,576	\$169,576	230,146	\$222,146	\$249,323				
Mat, Suppls, Services	\$40,898	\$61,652	\$44,981	\$44,981	63,200	\$63,200	\$63,200				
Total 40096 FIELDS	\$154,989	\$231,586	\$214,557	\$214,557	293,346	\$285,346	\$312,523				
40999 END BAL SUR(DEF)											
Ending Balance	\$-5,138,717	\$-5,621,751	\$0	\$0	-6,139,275	\$-6,064,295	\$-6,644,407				
Total 40999 END BAL SUR(DEF)	\$-5,138,717	\$-5,621,751	\$0	\$0	-6,139,275	\$-6,064,295	\$-6,644,407				
TOTAL	\$-4,102,621	\$-4,487,927	\$1,057,090	\$1,057,090	-4,814,261	\$-4,708,123	\$-5,102,528				

# POLICE SPECIAL REVENUE FUND - Budget Summary

### 021 POLICE SPECIAL REVENUE FUND

### **Revenue Summary**

	-	•					
	Actuals		Actuals	YTD	Original	Adjusted	Budget
	FY 2020	FY 2021	FY 2022	FY 2022	FY 2022	FY 2022	FY 2023
Other							
Beginning Balance	\$35,773	\$35,773	\$35,773	\$35,773	0	\$35,773	\$35,773
Total Other	\$35,773	\$35,773	\$35,773	\$35,773	0	\$35,773	\$35,773
TOTAL	\$35,773	\$35,773	\$35,773	\$35,773	0	\$35,773	\$35,773

## 021 POLICE SPECIAL REVENUE FUND

### **Expense Summary**

						Adjusted FY 2022	_
Other							
Ending Balance	\$35,773	\$35,773	\$0	\$0	0	\$35,773	\$35,773
Total Other	\$35,773	\$35,773	\$0	\$0	0	\$35,773	\$35,773
TOTAL	\$35,773	\$35,773	\$0	\$0	0	\$35,773	\$35,773

## 021 POLICE SPECIAL REVENUE FUND

### **Revenue by Type**

Revenue By Type	Actuals	Actuals		YTD	Original	Adjusted	Budget
	FY 2020	FY 2021	FY 2022	FY 2022	FY 2022	FY 2022	FY 2023
Beginning Balance							
021-39990 BEGINNING BALANCE	\$35,773	\$35,773	\$35,773	\$35,773	0	\$35,773	\$35,773
Total Beginning Balance	\$35,773	\$35,773	\$35,773	\$35,773	0	\$35,773	\$35,773
TOTAL	\$35,773	\$35,773	\$35,773	\$35,773	0	\$35,773	\$35,773

## 021 POLICE SPECIAL REVENUE FUND

### **Expenditures by Department & Type**

						Adjusted FY 2022	
40999 END BAL SUR(DEF)							
Ending Balance	\$35,773	\$35,773	\$0	\$0	0	\$35,773	\$35,773
Total 40999 END BAL SUR(DEF)	\$35,773	\$35,773	\$0	\$0	0	\$35,773	\$35,773
TOTAL	\$35,773	\$35,773	\$0	\$0	0	\$35,773	\$35,773

# CRIMINAL FORFEITURE RESTRICTED ACCOUNT - Budget Summary

022 CRIMINAL FORFEITURE

**Revenue Summary** 

	Actuals	Actuals	Actuals	YTD	Original	Adjusted	Budget
	FY 2020	FY 2021	FY 2022	FY 2022	FY 2022	FY 2022	FY 2023
Revenues							
State Revenue	\$0	\$0	\$3,021	\$3,021	0	\$0	\$0
Total Revenues	\$0	\$0	\$3,021	\$3,021	0	\$0	\$0
Other							
Beginning Balance	\$23,168	\$23,168	\$23,168	\$23,168	0	\$23,168	\$23,168
Total Other		\$23,168					\$23,168
TOTAL	\$23,168	\$23,168	\$26,189	\$26,189	0	\$23,168	\$23,168

022 CRIMINAL FORFEITURE

**Expense Summary** 

	•	,					
						Adjusted	
	FY 2020	FY 2021	FY 2022	FY 2022	FY 2022	FY 2022	FY 2023
Depts							
Capital	\$0	\$0	\$3,021	\$3,021	0	\$0	\$0
Total Depts	\$0	\$0	\$3,021	\$3,021	0	\$0	\$0
Other							
Ending Balance	\$23,168	\$23,168	\$0	\$0	0	\$23,168	\$23,168
Total Other	\$23,168	\$23,168	\$0	\$0	0	\$23,168	\$23,168
TOTAL	\$23,168	\$23,168	\$3,021	\$3,021	0	\$23,168	\$23,168

022 CRIMINAL FORFEITURE

**Revenue by Type** 

						Adjusted FY 2022	
State Revenue							
022-33271 EQUITABLE SHARING	\$0	\$0	\$3,021	\$3,021	0	\$0	\$0
Total State Revenue	\$0	\$0	\$3,021	\$3,021	0	\$0	\$0
Beginning Balance							
022-39990 BEGINNING BALANCE	\$23,168	\$23,168	\$23,168	\$23,168	0	\$23,168	\$23,168
Total Beginning Balance	\$23,168	\$23,168	\$23,168	\$23,168	0	\$23,168	\$23,168
TOTAL	\$23,168	\$23,168	\$26,189	\$26,189	0	\$23,168	\$23,168

022 CRIMINAL FORFEITURE

**Expenditures by Department & Type** 

======================================	<i> </i> P	_					
	Actuals	Actuals	Actuals	YTD	Original	Adjusted	Budget
	FY 2020	FY 2021	FY 2022	FY 2022	FY 2022	FY 2022	FY 2023
40999 END BAL SUR(DEF)							
Ending Balance	\$23,168	\$23,168	\$0	\$0	0	\$23,168	\$23,168
Total 40999 END BAL SUR(DEF)	\$23,168	\$23,168	\$0	\$0	0	\$23,168	\$23,168
41001 POLICE SPECIAL REVENUE FUND							
Capital	\$0	\$0	\$3,021	\$3,021	0	\$0	\$0
Total 41001 POLICE SPECIAL REVENUE FUND	\$0	\$0	\$3,021	\$3,021	0	\$0	\$0
TOTAL	\$23,168	\$23,168	\$3,021	\$3,021	0	\$23,168	\$23,168

# LOWER PARK AVE RDA SPECIAL REVENUE FUND - Budget Summary

023 LOWER PARK AVE RDA SPECIAL

**Revenue Summary** 

	Actuals FY 2020	Actuals FY 2021		YTD FY 2022	Original FY 2022	,	Budget FY 2023
Revenues							
Property Taxes	\$3,590,918	\$3,753,919	\$3,860,843	\$3,860,843	4,252,000	\$4,252,000	\$4,252,000
Misc. Revenues	\$45,321	\$6,064	\$0	\$0	0	\$0	\$0
Total Revenues	\$3,636,239	\$3,759,984	\$3,860,843	\$3,860,843	4,252,000	\$4,252,000	\$4,252,000
Other							

		Actuals				Adjusted	Budget
	FY 2020	FY 2021	FY 2022	FY 2022	FY 2022	FY 2022	FY 2023
Beginning Balance	\$1,604,087	\$1,044,819	\$1,061,151	\$1,061,151	1,480,029	\$1,061,151	\$1,538,319
Total Other	\$1,604,087	\$1,044,819	\$1,061,151	\$1,061,151	1,480,029	\$1,061,151	\$1,538,319
TOTAL	\$5,240,326	\$4,804,803	\$4,921,994	\$4,921,994	5,732,029	\$5,313,151	\$5,790,319

# 023 LOWER PARK AVE RDA SPECIAL

#### **Expense Summary**

p 00 0 d							
				YTD	Original	Adjusted	Budget
	FY 2020	FY 2021	FY 2022	FY 2022	FY 2022	FY 2022	FY 2023
Depts							
Personnel	\$23,545	\$4,230	\$0	\$0	0	\$0	\$0
Mat, Suppls, Services	\$579,430	\$646,889	\$6,503	\$6,503	692,300	\$682,300	\$682,623
Total Depts	\$602,975	\$651,119	\$6,503	\$6,503	692,300	\$682,300	\$682,623
Other							
Interfund Transfer	\$3,592,532	\$3,092,532	\$2,834,821	\$2,834,821	3,092,532	\$3,092,532	\$3,092,532
Ending Balance	\$1,044,819	\$1,061,151	\$0	\$0	1,947,197	\$1,538,319	\$2,015,164
Total Other	\$4,637,351	\$4,153,683	\$2,834,821	\$2,834,821	5,039,729	\$4,630,851	\$5,107,696
TOTAL	\$5,240,326	\$4,804,802	\$2,841,324	\$2,841,324	5,732,029	\$5,313,151	\$5,790,319

# 023 LOWER PARK AVE RDA SPECIAL

110101111011111111111111111111111111111							
Revenue By Type				YTD	Original	Adjusted	Budget
	FY 2020	FY 2021	FY 2022	FY 2022	FY 2022	FY 2022	FY 2023
Property Taxes							
023-31113 PROP TAX INCREMENT RDA	\$825,911	\$863,401	\$887,994	\$887,994	1,000,000	\$1,000,000	\$1,000,000
023-31121 DEL AND PRIOR YEAR	\$0	\$0	\$0	\$0	52,000	\$52,000	\$52,000
023-31125 CONTRIBUTION FROM OTHER GOVERNMENT	\$2,765,007	\$2,890,518	\$2,972,849	\$2,972,849	3,200,000	\$3,200,000	\$3,200,000
Total Property Taxes	\$3,590,918	\$3,753,919	\$3,860,843	\$3,860,843	4,252,000	\$4,252,000	\$4,252,000
Misc. Revenues							
023-36111 INTEREST EARNINGS	\$45,321	\$6,064	\$0	\$0	0	\$0	\$0
Total Misc. Revenues	\$45,321	\$6,064	\$0	\$0	0	\$0	\$0
Beginning Balance							
023-39990 BEGINNING BALANCE	\$1,604,087	\$1,044,819	\$1,061,151	\$1,061,151	1,480,029	\$1,061,151	\$1,538,319
Total Beginning Balance	\$1,604,087	\$1,044,819	\$1,061,151	\$1,061,151	1,480,029	\$1,061,151	\$1,538,319

Revenue By Type		Actuals		YTD	Original	Adjusted	Budget
	FY 2020	FY 2021	FY 2022	FY 2022	FY 2022	FY 2022	FY 2023
TOTAL	\$5,240,326	\$4,804,803	\$4,921,994	\$4,921,994	5,732,029	\$5,313,151	\$5,790,319

## 023 LOWER PARK AVE RDA SPECIAL

#### **Expenditures by Department & Type**

Expenditures by Department	a iypc						
	Actuals	Actuals	Actuals	YTD	Original	Adjusted	Budget
	FY 2020	FY 2021	FY 2022	FY 2022	FY 2022	FY 2022	FY 2023
40624 RDA MITIGATION							
Mat, Suppls, Services	\$541,725	\$574,884	\$0	\$0	568,000	\$568,000	\$568,000
Total 40624 RDA MITIGATION	\$541,725	\$574,884	\$0	\$0	568,000	\$568,000	\$568,000
40999 END BAL SUR(DEF)							
Ending Balance	\$1,044,819	\$1,061,151	\$0	\$0	1,947,197	\$1,538,319	\$2,015,164
Total 40999 END BAL SUR(DEF)	\$1,044,819	\$1,061,151	\$0	\$0	1,947,197	\$1,538,319	\$2,015,164
42310 HISTORICAL INCENTIVE GRANT							
Mat, Suppls, Services	\$0	\$25,409	\$0	\$0	50,000	\$50,000	\$50,000
Total 42310 HISTORICAL INCENTIVE GRANT	\$0	\$25,409	\$0	\$0	50,000	\$50,000	\$50,000
43328 LOWER PARK AVENUE RDA							
Personnel	\$23,545	\$4,230	\$0	\$0	0	\$0	\$0
Mat, Suppls, Services	\$37,705	\$46,596	\$6,503	\$6,503	74,300	\$64,300	\$64,623
Interfund Transfer	\$3,592,532	\$3,092,532	\$2,834,821	\$2,834,821	3,092,532	\$3,092,532	\$3,092,532
Total 43328 LOWER PARK AVENUE RDA	\$3,653,782	\$3,143,359	\$2,841,324	\$2,841,324	3,166,832	\$3,156,832	\$3,157,155
TOTAL	\$5,240,326	\$4,804,802	\$2,841,324	\$2,841,324	5,732,029	\$5,313,151	\$5,790,319

# MAIN STREET RDA SPECIAL REVENUE FUND - Budget Summary

024 MAIN STREET RDA SPECIAL

#### **Revenue Summary**

iterenae ba	<b></b>						
	Actuals FY 2020	Actuals FY 2021			Original	,	Budget FY 2023
	FY 2020	FY 2021	F1 2022	F1 2022	FY 2022	F1 2022	F1 2023
Revenues							
Property Taxes	\$1,295,828	\$1,316,304	\$1,290,892	\$1,290,892	1,276,319	\$1,276,319	\$1,276,319
Misc. Revenues	\$20,737	\$7,200	\$0	\$0	0	\$0	\$0
Total Revenues	\$1,316,565	\$1,323,504	\$1,290,892	\$1,290,892	1,276,319	\$1,276,319	\$1,276,319
Other							
Beginning Balance	\$904,151	\$1,272,130	\$1,130,151	\$1,130,151	812,130	\$1,130,151	\$1,251,470

		Actuals FY 2021		YTD FY 2022		Adjusted FY 2022	
Total Other	\$904,151	\$1,272,130	\$1,130,151	\$1,130,151	812,130	\$1,130,151	\$1,251,470
TOTAL	\$2,220,716	\$2,595,634	\$2,421,043	\$2,421,043	2,088,449	\$2,406,470	\$2,527,789

## 024 MAIN STREET RDA SPECIAL

#### **Expense Summary**

	Actuals FY 2020	Actuals FY 2021	Actuals FY 2022		Original FY 2022	Adjusted FY 2022	Budget FY 2023
Depts							
Mat, Suppls, Services	\$258,586	\$265,483	\$0	\$0	455,000	\$455,000	\$455,000
Total Depts	\$258,586	\$265,483	\$0	\$0	455,000	\$455,000	\$455,000
Other							
Interfund Transfer	\$690,000	\$1,200,000	\$641,663	\$641,663	700,000	\$700,000	\$700,000
Ending Balance	\$1,272,130	\$1,130,151	\$0	\$0	933,449	\$1,251,470	\$1,372,789
Total Other	\$1,962,130	\$2,330,151	\$641,663	\$641,663	1,633,449	\$1,951,470	\$2,072,789
TOTAL	\$2,220,716	\$2,595,634	\$641,663	\$641,663	2,088,449	\$2,406,470	\$2,527,789

# 024 MAIN STREET RDA SPECIAL

Revenue By Type	Actuals FY 2020	Actuals FY 2021	Actuals FY 2022		Original FY 2022	Adjusted FY 2022	Budget FY 2023
Property Taxes				11 2022	11 2022	11 2022	11 2023
024-31113 PROP TAX INCREMENT RDA	\$298,041	\$302,750	\$296,905	\$296,905	282,053	\$282,053	\$282,053
024-31121 DEL AND PRIOR YEAR	\$0	\$0	\$0	\$0	50,000	\$50,000	\$50,000
024-31125 CONTRIBUTION FROM OTHER GOVERNMENT	\$997,788	\$1,013,554	\$993,987	\$993,987	944,266	\$944,266	\$944,266
Total Property Taxes	\$1,295,828	\$1,316,304	\$1,290,892	\$1,290,892	1,276,319	\$1,276,319	\$1,276,319
Misc. Revenues							
024-36111 INTEREST EARNINGS	\$20,737	\$7,200	\$0	\$0	0	\$0	\$0
Total Misc. Revenues	\$20,737	\$7,200	\$0	\$0	0	\$0	\$0
Beginning Balance							
024-39990 BEGINNING BALANCE	\$904,151	\$1,272,130	\$1,130,151	\$1,130,151	812,130	\$1,130,151	\$1,251,470
Total Beginning Balance	\$904,151	\$1,272,130	\$1,130,151	\$1,130,151	812,130	\$1,130,151	\$1,251,470
TOTAL	\$2,220,716	\$2,595,634	\$2,421,043	\$2,421,043	2,088,449	\$2,406,470	\$2,527,789

## 024 MAIN STREET RDA SPECIAL

#### **Expenditures by Department & Type**

Experiences by Department	a rype						
	Actuals	Actuals	Actuals	YTD	Original	Adjusted	Budget
	FY 2020	FY 2021	FY 2022	FY 2022	FY 2022	FY 2022	FY 2023
40623 RDA MITIGATION - MAI							
Mat, Suppls, Services	\$226,363	\$239,580	\$0	\$0	405,000	\$405,000	\$405,000
Total 40623 RDA MITIGATION - MAI	\$226,363	\$239,580	\$0	\$0	405,000	\$405,000	\$405,000
40999 END BAL SUR(DEF)							
Ending Balance	\$1,272,130	\$1,130,151	\$0	\$0	933,449	\$1,251,470	\$1,372,789
Total 40999 END BAL SUR(DEF)	\$1,272,130	\$1,130,151	\$0	\$0	933,449	\$1,251,470	\$1,372,789
42310 HISTORICAL INCENTIVE GRANT							
Mat, Suppls, Services	\$30,000	\$25,903	\$0	\$0	30,000	\$30,000	\$30,000
Total 42310 HISTORICAL INCENTIVE GRANT	\$30,000	\$25,903	\$0	\$0	30,000	\$30,000	\$30,000
43303 MAIN STREET RDA							
Mat, Suppls, Services	\$2,222	\$0	\$0	\$0	20,000	\$20,000	\$20,000
Interfund Transfer	\$690,000	\$1,200,000	\$641,663	\$641,663	700,000	\$700,000	\$700,000
Total 43303 MAIN STREET RDA	\$692,222	\$1,200,000	\$641,663	\$641,663	720,000	\$720,000	\$720,000
TOTAL	\$2,220,716	\$2,595,634	\$641,663	\$641,663	2,088,449	\$2,406,470	\$2,527,789

# **CAPITAL IMPROVEMENT FUND - Budget Summary**

#### 031 CAPITAL IMPROVEMENT FUND

#### **Revenue Summary**

,							
	Actuals		Actuals	YTD	Original	Adjusted	Budget
	FY 2020	FY 2021	FY 2022	FY 2022	FY 2022	FY 2022	FY 2023
Revenues							
Property Taxes	\$0	\$794,793	\$0	\$0	0	\$0	\$0
Sales Tax	\$15,439,343	\$11,049,559	\$6,566,214	\$6,566,214	10,966,320	\$13,894,448	\$12,812,034
Planning Building & Engineering Fees	\$456,053	\$386,843	\$255,821	\$255,821	407,471	\$407,471	\$419,695
Federal Revenue	\$0	\$0	\$0	\$0	28,620	\$28,620	\$29,478
State Revenue	\$755,610	\$400,083	\$501,584	\$501,584	364,106	\$364,106	\$375,029
County/SP District Revenue	\$3,888,378	\$1,136,450	\$1,785,652	\$1,785,652	449,628	\$1,583,426	\$463,116
Transit Charges for Services	\$0	\$0	\$0	\$0	3,500,000	\$3,500,000	\$0
Misc. Revenues	\$5,481,743	\$1,958,745	\$27,900	\$27,900	14,867,587	\$47,699,031	\$893,355
Interfund Transactions (CIP/Debt)	\$4,868,732	\$0	\$0	\$0	0	\$3,450,301	\$0
Special Revenues & Resources	\$251,360	\$1,063,795	\$505,920	\$505,920	396,901	\$396,901	\$396,901

	Actuals	Actuals	Actuals	YTD	Original	Adjusted	Budget
	FY 2020	FY 2021	FY 2022	FY 2022	FY 2022	FY 2022	FY 2023
Bond Proceeds	\$0	\$0	\$0	\$0	9,000,000	\$32,086,554	\$3,000,000
Total Revenues	\$31,141,218	\$16,790,268	\$9,643,090	\$9,643,090	39,980,633	\$103,410,858	\$18,389,608
Other							
Beginning Balance	\$47,522,284	1\$59,750,463	\$66,506,424	\$66,506,424	8,076,937	\$66,506,424	\$49,650,186
Total Other	\$47,522,284	1\$59,750,463	\$66,506,424	\$66,506,424	8,076,937	\$66,506,424	\$49,650,186
TOTAL	\$78,663,502	\$76,540,731	\$76,149,514	\$76,149,514	48,057,570	\$169,917,282	\$68,039,794

#### 031 CAPITAL IMPROVEMENT FUND

**Expense Summary** 

	Actuals FY 2020	Actuals FY 2021	Actuals FY 2022	YTD FY 2022	Original FY 2022	Adjusted FY 2022	Budget FY 2023
Depts							
Personnel	\$69,328	\$32,033	\$16,309	\$16,309	0	\$0	\$0
Capital	\$15,161,592	\$6,413,019	\$3,595,254	\$3,595,254	16,556,629	\$116,092,470	\$20,485,212
Total Depts	\$15,230,920	\$6,445,052	\$3,611,563	\$3,611,563	16,556,629	\$116,092,470	\$20,485,212
Other							
Interfund Transfer	\$3,682,118	\$3,589,254	\$3,826,746	\$3,826,746	4,174,626	\$4,174,626	\$4,174,626
Ending Balance	\$59,750,463	\$66,506,424	\$0	\$0	27,326,315	\$49,650,186	\$43,379,956
Total Other	\$63,432,581	\$70,095,678	\$3,826,746	\$3,826,746	31,500,941	\$53,824,812	\$47,554,582
TOTAL	\$78,663,501	\$76,540,730	\$7,438,309	\$7,438,309	48,057,570	\$169,917,282	\$68,039,794

## 031 CAPITAL IMPROVEMENT FUND

, , , -							
Revenue By Type	Actuals FY 2020	Actuals FY 2021	Actuals FY 2022	YTD FY 2022	Original FY 2022	Adjusted FY 2022	Budget FY 2023
Property Taxes							
031-31124 FEE-IN-LIEU HOUSING	\$0	\$794,793	\$0	\$0	0	\$0	\$0
Total Property Taxes	\$0	\$794,793	\$0	\$0	0	\$0	\$0
Sales Tax							
031-31213 RESORT TAX	\$7,550,207	\$2,550,207	\$0	\$0	2,937,109	\$3,998,943	\$3,619,937
031-31215 ADDITIONAL RESORT SALES TAX	\$5,196,467	\$5,757,601	\$4,182,550	\$4,182,550	5,767,485	\$7,129,332	\$6,404,558
031-31216 TRANSIENT ROOM TAX	\$2,692,669	\$2,741,751	\$2,383,664	\$2,383,664	2,261,726	\$2,766,173	\$2,787,539
Total Sales Tax	\$15,439,343	\$11,049,559	\$6,566,214	\$6,566,214	10,966,320	\$13,894,448	\$12,812,034

D	A atruala	A atriala	A atriala	VTD	Outsinal	^ al:ata al	D al a. a.t
Revenue By Type	Actuals FY 2020	Actuals FY 2021	Actuals FY 2022	YTD FY 2022	Original FY 2022	Adjusted FY 2022	Budget FY 2023
Planning Building & Engineering Fees	F1 2020	F1 ZUZ I	F1 2022	F1 2022	F1 2022	F1 2022	F1 2023
031-32361 IMPACT FEES	\$456,053	\$386,843	\$255,821	\$255,821	407,471	\$407,471	\$419,695
Total Planning Building & Engineering Fees	\$456,053	\$386,843	\$255,821	\$255,821	407,471	\$407,471	\$419,695
Federal Revenue	ψ 150,055	φ300,013	Ψ233,021	Ψ233,021	107,171	ψ107,171	ψ 115,055
031-33110 FEDERAL GRANTS	\$0	\$0	\$0	\$0	28,620	\$28,620	\$29,478
Total Federal Revenue	\$0	\$0	\$0	\$0	28,620	\$28,620	\$29,478
State Revenue	·	· .		·		, ,	. ,
031-33252 STATE CONTRIBUTION	\$218,417	\$25,364	\$94,657	\$94,657	11,817	\$11,817	\$12,171
031-33261 CLASS C ROAD	\$537,192	\$374,719	\$406,927		352,289	\$352,289	\$362,858
Total State Revenue	\$755,610	\$400,083	\$501,584	\$501,584	364,106	\$364,106	\$375,029
County/SP District Revenue		, ,		. ,	,	. ,	
031-33311 COUNTY CONTRIBUTION	\$3,757,378	\$758,206	\$160,544	\$160,544	39,188	\$39,188	\$40,363
031-33312 RECR, ARTS & PARK - RAP TAX GRANT	\$82,000		\$1,625,108		410,440	\$1,544,238	\$422,753
031-33313 RESTAURANT TAX GRANT	\$49,000	\$0	\$0	\$0	, 0	\$0	\$0
Total County/SP District Revenue	\$3,888,378	\$1,136,450		\$1,785,652	449,628	\$1,583,426	\$463,116
Transit Charges for Services					,		
031-34230 REGIONAL TRANSIT REVENUE	\$0	\$0	\$0	\$0	3,500,000	\$3,500,000	\$0
Total Transit Charges for Services	\$0	\$0	\$0	\$0	3,500,000	\$3,500,000	\$0
Misc. Revenues							
031-36111 INTEREST EARNINGS	\$958,192	\$328,998	\$17,179	\$17,179	705,341	\$705,341	\$726,501
031-36210 RENTAL INCOME	\$60	\$5,648	\$4,948	\$4,948	2,510	\$2,510	\$2,585
031-36309 SALE OF PROPERTY-AFFORDABLE HOUSING	\$1,069,246		\$0		0	\$0	\$0
031-36310 SALE OF ASSETS	\$3,186,004	\$2,665	\$433	\$433	14,000,000	\$46,831,444	\$0
031-36325 GARAGE REVENUE	\$113,087	\$0	\$0	\$0	151,099	\$151,099	\$155,632
031-36911 OTHER MISCELLANEOUS	\$155,152	\$5,225	\$5,339	\$5,339	8,637	\$8,637	\$8,637
Total Misc. Revenues	\$5,481,743	\$1,958,745	\$27,900	\$27,900	14,867,587	\$47,699,031	\$893,355
Interfund Transactions (CIP/Debt)							
031-38213 GEN FUND TRANS TO FUND 31 CIP	\$0	\$0	\$0	\$0	0	\$3,450,301	\$0
031-38271 TRANS FROM DEBT SERVICE FUND	\$4,868,732	\$0	\$0	\$0	0	\$0	\$0
Total Interfund Transactions (CIP/Debt)	\$4,868,732	\$0	\$0	\$0	0	\$3,450,301	\$0
Special Revenues & Resources							
031-39110 DONATIONS	\$111,310	\$0	\$0	\$0	0	\$0	\$0
031-39126 OTHER CONTRIBUTIONS	\$135,382	\$1,018,846	\$496,635	\$496,635	396,901	\$396,901	\$396,901
031-39129 LIBRARY FUNDRAISING DONATION	\$4,667	\$44,949	\$9,235	\$9,235	0	\$0	\$0
031-39130 FRIENDS OF LIBRARY DONATION	\$0	\$0	\$50		0	\$0	\$0
Total Special Revenues & Resources	\$251,360	\$1,063,795	\$505,920	\$505,920	396,901	\$396,901	\$396,901
Bond Proceeds							
031-39220 BOND PROCEEDS	\$0	\$0	\$0	\$0	9,000,000	\$32,086,554	\$3,000,000
Total Bond Proceeds	\$0	\$0	\$0	\$0	9,000,000	\$32,086,554	\$3,000,000

Revenue By Type	Actuals FY 2020	Actuals FY 2021	Actuals FY 2022		Original FY 2022	Adjusted FY 2022	Budget FY 2023
Beginning Balance							
031-39990 BEGINNING BALANCE	\$47,522,284	\$59,750,463	\$66,506,424	\$66,506,424	8,076,937	\$66,506,424	\$49,650,186
Total Beginning Balance	\$47,522,284	\$59,750,463	\$66,506,424	\$66,506,424	8,076,937	\$66,506,424	\$49,650,186
TOTAL	\$78,663,502	\$76,540,731	\$76,149,514	\$76,149,514	48,057,570	\$169,917,282	\$68,039,794

## 031 CAPITAL IMPROVEMENT FUND

expenditures by Department & Type							
	Actuals	Actuals	Actuals	YTD	Original	Adjusted	Budget
	FY 2020	FY 2021	FY 2022	FY 2022	FY 2022	FY 2022	FY 2023
40821 TRANS TO OTHER FUND							
Interfund Transfer	\$3,682,118	\$3,589,254	\$3,826,746	\$3,826,746	4,174,626	\$4,174,626	\$4,174,626
Total 40821 TRANS TO OTHER FUND	\$3,682,118	\$3,589,254	\$3,826,746	\$3,826,746	4,174,626	\$4,174,626	\$4,174,626
40999 END BAL SUR(DEF)							
Ending Balance	\$59,750,463	\$66,506,424	\$0	\$0	27,326,315	\$49,650,186	\$43,379,956
Total 40999 END BAL SUR(DEF)	\$59,750,463	\$66,506,424	\$0	\$0	27,326,315	\$49,650,186	\$43,379,956
43300 FIVE YEAR CIP							
Capital	\$0	\$0	\$0	\$0	0	\$5,073,395	\$0
Total 43300 FIVE YEAR CIP	\$0	\$0	\$0	\$0	0	\$5,073,395	\$0
43301 ENGINEERING & PLANNING							
Capital	\$0	\$23,000	\$0	\$0	15,000	\$68,177	\$0
Total 43301 ENGINEERING & PLANNING	\$0	\$23,000	\$0	\$0	15,000	\$68,177	\$0
43302 INFORMATION SYSTEMS ENHANCEMENT							
Capital	\$0	\$0	\$0	\$0	0	\$2,688	\$120,000
Total 43302 INFORMATION SYSTEMS ENHANCEMENT	\$0	\$0	\$0	\$0	0	\$2,688	\$120,000
43308 CITY PARK							
Capital	\$0	\$5,514	\$20,459	\$20,459	140,235	\$0	\$-50,000
Total 43308 CITY PARK	\$0	\$5,514	\$20,459	\$20,459	140,235	\$0	\$-50,000
43311 PAVEMENT MANAGEMENT							
Capital	\$824,495	\$925,983	\$688,858	\$688,858	1,040,000	\$1,518,969	\$1,040,000
Total 43311 PAVEMENT MANAGEMENT	\$824,495	\$925,983	\$688,858	\$688,858	1,040,000	\$1,518,969	\$1,040,000
43320 AFFORDABLE HOUSING							
Capital	\$61,653	\$1,598	\$52,500	\$52,500	0	\$11,935,259	\$0
Total 43320 AFFORDABLE HOUSING	\$61,653	\$1,598	\$52,500	\$52,500	0	\$11,935,259	\$0
43324 MCPOLIN FARM PROPERTY MAINTENANCE							
Capital	\$0	\$0	\$0	\$0	0	\$2,280	\$0
Total 43324 MCPOLIN FARM PROPERTY MAINTENANCE	\$0	\$0	\$0	\$0	0	\$2,280	\$0

	Actuals	Actuals	Actuals	YTD	Original	Adjusted	Budget
	FY 2020	FY 2021	FY 2022	FY 2022	FY 2022	FY 2022	FY 2023
43332 LIBRARY DONATION EXP	2020						
Capital	\$10,851	\$13,978	\$13,719	\$13,719	0	\$43,101	\$0
Total 43332 LIBRARY DONATION EXP	\$10,851	\$13,978	\$13,719	\$13,719	0	\$43,101	\$0
43333 DIRECTIONAL SIGNAGE	720,222	7 = 0 / 0 : 0	7-0/	<b>4-07: -0</b>		7 10,202	7-
Capital	\$640	\$0	\$8,068	\$8,068	40,513	\$40,513	\$0
Total 43333 DIRECTIONAL SIGNAGE	\$640	\$0	\$8,068	\$8,068	40,513	\$40,513	\$0
43349 TRAFFIC CALMING			. ,	. ,	, i		·
Capital	\$489	\$19,466	\$31,503	\$31,503	20,000	\$84,806	\$150,000
Total 43349 TRAFFIC CALMING	\$489	\$19,466	\$31,503	\$31,503	20,000	\$84,806	\$150,000
43356 TRAILS MASTER PLAN IMPLEMENTATION		. ,	, ,	, ,	,		. ,
Capital	\$171,997	\$109,818	\$46,184	\$46,184	548,543	\$969,357	\$70,000
Total 43356 TRAILS MASTER PLAN IMPLEMENTATION	\$171,997	\$109,818	\$46,184	\$46,184	548,543	\$969,357	\$70,000
43401 PUBLIC ART	7-1		1 2,	, ,,		, , , , , ,	, ,,,,,,,,,
Capital	\$32,593	\$13,516	\$0	\$0	50,000	\$368,000	\$40,000
Total 43401 PUBLIC ART	\$32,593	\$13,516	\$0	\$0	50,000	\$368,000	\$40,000
43402 FRIENDS OF THE FARM	· ,	. ,			,		, ,
Capital	\$1,478	\$0	\$0	\$0	0	\$21,895	\$0
Total 43402 FRIENDS OF THE FARM	\$1,478	\$0	\$0	\$0	0	\$21,895	\$0
43404 OPEN SPACE IMPROVEMENTS							·
Personnel	\$45,010	\$8,471	\$0	\$0	0	\$0	\$0
Capital	\$538,529	\$360,340	\$257,423	\$257,423	400,000	\$700,906	\$385,000
Total 43404 OPEN SPACE IMPROVEMENTS	\$583,538	\$368,811	\$257,423	\$257,423	400,000	\$700,906	\$385,000
43411 NEIGHBORHOOD PARKS							
Capital	\$0	\$0	\$2,315	\$2,315	165,000	\$340,874	\$0
Total 43411 NEIGHBORHOOD PARKS	\$0	\$0	\$2,315	\$2,315	165,000	\$340,874	\$0
43456 QUINN'S ICE/FIELDS PHASE II							·
Capital	\$0	\$0	\$0	\$0	0	\$36,805	\$0
Total 43456 QUINN'S ICE/FIELDS PHASE II	\$0	\$0	\$0	\$0	0	\$36,805	\$0
43472 RACQUET CLUB PROGRAM EQUIPMENT REPLACEME							
Capital	\$12,910	\$-1,464	\$50,724	\$50,724	65,000	\$432,383	\$65,000
Total 43472 RACQUET CLUB PROGRAM EQUIPMENT REPLACEME	\$12,910	\$-1,464	\$50,724	\$50,724	65,000	\$432,383	\$65,000
43478 ASSET MGNT/REPLACEMENT PROGRAM							
Capital	\$1,009,006	\$852,680	\$277,773	\$277,773	552,709	\$713,351	\$704,760
Total 43478 ASSET MGNT/REPLACEMENT PROGRAM	\$1,009,006	\$852,680	\$277,773	\$277,773	552,709	\$713,351	\$704,760
43482 ICE FACILITY CAPITAL REPLACEMENT							
Capital	\$44,109	\$125,043	\$305,564	\$305,564	682,000	\$1,426,471	\$473,000
Total 43482 ICE FACILITY CAPITAL REPLACEMENT	\$44,109	\$125,043	\$305,564	\$305,564	682,000	\$1,426,471	\$473,000
43490 OTIS PHASE III(A)							
Capital	\$247	\$33,294	\$84,764	\$84,764	150,000	\$3,902,481	\$0

	Actuals	Actuals	Actuals	YTD	Original	Adjusted	Budget
	FY 2020	FY 2021	FY 2022	FY 2022	FY 2022	FY 2022	FY 2023
Total 43490 OTIS PHASE III(A)	\$247	\$33,294	\$84,764	\$84,764	150,000	\$3,902,481	\$0
43493 ICE FACILITY CAPITAL IMPROVEMENTS	Ψ2 17	ψ33,231	φο 1,7 ο 1	ψ01,701	130,000	ψ3,302,101	ΨΟ
Capital	\$33	\$6,170	\$0	\$0	0	\$0	\$0
Total 43493 ICE FACILITY CAPITAL IMPROVEMENTS	\$33	\$6,170	\$0	\$0 \$0	0	\$0 \$0	\$0 \$0
43498 QUINN'S FIELDS PHASE III	Ψ33	ψ0,170	ΨΟ	ΨΟ	J	ΨΟ	φο
Capital	\$0	\$0	\$0	\$0	0	\$0	\$600,000
Total 43498 QUINN'S FIELDS PHASE III	\$0	\$0	\$0	\$0 \$0	0	\$0 \$0	\$600,000
43512 CHINA BRIDGE IMPROVEMENTS & EQUIPMENT	ΨΟ	ΨΟ	ΨΟ	ΨΟ	0	ΨΟ	φοσο,σσο
Capital	\$10,950	\$0	\$0	\$0	0	\$49,690	\$0
Total 43512 CHINA BRIDGE IMPROVEMENTS & EQUIPMENT	\$10,950	\$0	\$0	\$0 \$0	0	\$49,690	\$0
43521 ENERGY EFFICIENCY STUDY ON CITY FACILITI	Ψ10,330	ΨΟ	ΨΟ	ΨΟ	0	ψ 15,050	ΨΟ
Capital	\$0	\$0	\$0	\$0	0	\$22,305	\$0
Total 43521 ENERGY EFFICIENCY STUDY ON CITY FACILITI	\$0	\$0 \$0	\$0	\$0 \$0	0	\$22,305	\$0 \$0
43526 WALKABILITY IMPLEMENTATION	ΨΟ	ΨΟ	ΨΟ	ΨΟ	0	ΨΖΖ,303	ΨΟ
Capital	\$72,212	\$139,893	\$156,617	\$156,617	0	\$44,531	\$0
Total 43526 WALKABILITY IMPLEMENTATION	\$72,212	\$139,893	\$156,617	\$156,617	0	\$44,531	\$0 \$0
43529 WALKABILITY MAINTENANCE	Ψ, Σ,ΣΙΣ	Ψ133/033	Ψ130/01/	φ150/01/		ψ11/331	Ψ0
Capital	\$31,661	\$32,913	\$62,526	\$62,526	71,825	\$147,272	\$71,825
Total 43529 WALKABILITY MAINTENANCE	\$31,661	\$32,913	\$62,526	\$62,526	71,825	\$147,272	\$71,825
43535 CHINA BRIDGE GARAGE EVENT PARKING	ψ31/001	ψυΖήσιο	φουγουσ	ψ02/320	7 1 7023	Ψ117/272	ψ, 1,023
Capital	\$224,005	\$0	\$0	\$0	100,000	\$1,534,121	\$125,000
Total 43535 CHINA BRIDGE GARAGE EVENT PARKING	\$224,005	\$0	\$0	\$0	100,000	\$1,534,121	\$125,000
43542 EMERGENCY MANAGEMENT PROGRAM START UP	ΨΖΖ 1/003	ΨΟ	Ψ	Ψ0	100,000	Ψ1/33 1/121	φ125/000
Capital	\$847	\$32,116	\$16,136	\$16,136	0	\$661	\$15,000
Total 43542 EMERGENCY MANAGEMENT PROGRAM START UP	\$847	\$32,116	\$16,136	\$16,136	0	\$661	\$15,000
43566 TRIANGLE PROPERTY ENVIRONMENTAL REMEDIAT	Ψ0.7	402,110	410,200	410,100		Ψ001	<b>415/000</b>
Capital	\$0	\$0	\$0	\$0	0	\$0	\$99,779
Total 43566 TRIANGLE PROPERTY ENVIRONMENTAL REMEDIAT	\$0	\$0	\$0	\$0	0	\$0	\$99,779
43577 IRRIGATION CONTROL REPLACEMENT		7-	1-	7-			700,000
Capital	\$0	\$18,262	\$0	\$0	0	\$15,494	\$0
Total 43577 IRRIGATION CONTROL REPLACEMENT	\$0	\$18,262	\$0	\$0	0	\$15,494	\$0
43578 ELECTRONIC RECORD ARCHIVING	70	410,202	4.0	4.0		420, 10	40
Capital	\$93,478	\$74,803	\$44,199	\$44,199	0	\$0	\$0
Total 43578 ELECTRONIC RECORD ARCHIVING	\$93,478	\$74,803	\$44,199	\$44,199	0	\$0	\$0
43581 MIDDLE SILVER CREEK	Ψ20, σ	41.1,000	4,255	4,255		40	40
Capital	\$0	\$0	\$0	\$0	0	\$234,297	\$0
Total 43581 MIDDLE SILVER CREEK	\$0	\$0	\$0	\$0 \$0	0	\$234,297	\$0 \$0
43589 STORM WATER IMPROVEMENTS	70	70	70	70		T _ J ./_ J /	70
TOOS STOKE WATER I'M ROVEHENTS							

		A . I	A	VED	0:: 1	A 11 1	
	Actuals	Actuals FY 2021	Actuals	YTD	Original	Adjusted	Budget
T-t-L 42500 CTORM WATER IMPROVEMENTS	FY 2020		FY 2022	FY 2022	FY 2022	FY 2022	FY 2023
Total 43589 STORM WATER IMPROVEMENTS	\$179,546	\$0	\$0	\$0	0	\$7,546	\$0
43598 SECURITY PROJECTS	±15 707	±42.256	+25.014	+2F 044		+0	+0
Capital	\$15,707	\$42,256	\$25,911	\$25,911	0	\$0	\$0
Total 43598 SECURITY PROJECTS	\$15,707	\$42,256	\$25,911	\$25,911	0	\$0	\$0
43601 SOILS REPOSITORY	+0	+0	+6.006	+6.006		+0	+0
Personnel	\$0	\$0	\$6,336	\$6,336	0	\$0	\$0
Capital	\$4,995	\$131,045	\$23,448	\$23,448	0	\$4,068,104	\$0
Total 43601 SOILS REPOSITORY	\$4,995	\$131,045	\$29,785	\$29,785	0	\$4,068,104	\$0
43606 ENVIRONMENTAL REVOLVING LOAN FUND							
Capital	\$24,200	\$11,402	\$-1,920	\$-1,920	0	\$58,882	\$0
Total 43606 ENVIRONMENTAL REVOLVING LOAN FUND	\$24,200	\$11,402	\$-1,920	\$-1,920	0	\$58,882	\$0
43607 DT ENHANCEMENT PHASE 2							
Personnel	\$2,778	\$2,618	\$404	\$404	0	\$0	\$0
Capital	\$37,528	\$5,550	\$710	\$710	327,104	\$772,940	\$327,104
Total 43607 DT ENHANCEMENT PHASE 2	\$40,306	\$8,168	\$1,114	\$1,114	327,104	\$772,940	\$327,104
43628 CEMETERY IMPROVEMENTS							
Capital	\$0	\$2,577	\$48,359	\$48,359	70,014	\$187,437	\$0
Total 43628 CEMETERY IMPROVEMENTS	\$0	\$2,577	\$48,359	\$48,359	70,014	\$187,437	\$0
43629 AQUATICS EQUIPMENT REPLACEMENT							
Capital	\$56,242	\$11,469	\$10,918	\$10,918	25,000	\$438,531	\$25,000
Total 43629 AQUATICS EQUIPMENT REPLACEMENT	\$56,242	\$11,469	\$10,918	\$10,918	25,000	\$438,531	\$25,000
43631 SPRIGGS BARN							
Capital	\$0	\$0	\$0	\$0	0	\$5,000	\$0
Total 43631 SPRIGGS BARN	\$0	\$0	\$0	\$0	0	\$5,000	\$0
43643 OPEN SPACE ACQUISITION							
Capital	\$3,550,530	\$0	\$0	\$0	0	\$0	\$0
Total 43643 OPEN SPACE ACQUISITION	\$3,550,530	\$0	\$0	\$0	0	\$0	\$0
43645 PROSPECTOR DRAIN							
Capital	\$13,886	\$3,887	\$0	\$0	853,249	\$853,249	\$1,006,712
Total 43645 PROSPECTOR DRAIN	\$13,886	\$3,887	\$0	\$0	853,249	\$853,249	\$1,006,712
43652 FLEET MGMT SOFTWARE							
Capital	\$29,880	\$20,785	\$424	\$424	0	\$53,321	\$0
Total 43652 FLEET MGMT SOFTWARE	\$29,880	\$20,785	\$424	\$424	0	\$53,321	\$0
43657 BON PARK/RMP SUBSTATION RELOC/MIT							·
Capital	\$60,736	\$0	\$-54,185	\$-54,185	0	\$958,568	\$0
Total 43657 BON PARK/RMP SUBSTATION RELOC/MIT	\$60,736	\$0	\$-54,185	\$-54,185	0	\$958,568	\$0
43661 DOG PARK IMPRVMT	, , , , ,	7.0	, , , , , ,	1 1,120		1	7*
Capital	\$0	\$0	\$0	\$0	5,000	\$35,000	\$5,000
Total 43661 DOG PARK IMPRVMT	\$0	\$0	\$0	\$0	5,000	\$35,000	\$5,000
	ΨΟ	ΨΟ	ΨΟ	ΨΟ	5,000	φ55,500	φ5,000

A3662 NETWORK/SECURITY ENHANCE		Actuals FY 2020	Actuals FY 2021	Actuals FY 2022	YTD FY 2022	Original FY 2022	Adjusted FY 2022	Budget FY 2023
Total 43662 NETWORK/SECURITY ENHANCE   \$0   \$0   \$0   \$0   \$0   \$12,378   \$0   \$0   \$0   \$0   \$0   \$12,378   \$0   \$0   \$0   \$0   \$0   \$0   \$12,378   \$0   \$0   \$0   \$0   \$0   \$12,378   \$0   \$0   \$0   \$0   \$0   \$12,378   \$0   \$0   \$0   \$0   \$0   \$12,378   \$0   \$0   \$0   \$0   \$12,378   \$0   \$0   \$0   \$0   \$12,378   \$0   \$0   \$0   \$0   \$12,378   \$0   \$0   \$0   \$0   \$12,378   \$0   \$0   \$0   \$0   \$12,378   \$0   \$0   \$0   \$0   \$12,378   \$0   \$0   \$0   \$0   \$12,378   \$0   \$0   \$0   \$0   \$12,378   \$0   \$0   \$0   \$0   \$12,378   \$0   \$0   \$0   \$0   \$12,378   \$0   \$0   \$0   \$0   \$12,378   \$0   \$0   \$0   \$0   \$0   \$12,378   \$0   \$0   \$0   \$0   \$0   \$0   \$0   \$	43662 NETWORK/SECURITY ENHANCE							
A3663 WEBSITE REMODEL	Capital	\$0	\$0	\$0	\$0	0	\$33,187	\$0
Capital	Total 43662 NETWORK/SECURITY ENHANCE	\$0	\$0	\$0	\$0	0	\$33,187	\$0
Total 43663 WEBSITE REMODEL	43663 WEBSITE REMODEL							
A3665 OLD TOWN STAIRS	Capital	\$0	\$0	\$0	\$0	0	\$12,378	\$0
Capital   \$0 \$0 \$0 \$0 \$0 \$21,276 \$21,276 \$0 \$0 \$0 \$0 \$0 \$0 \$1,276 \$21,276 \$0 \$0 \$0 \$0 \$0 \$0 \$0 \$1,276 \$21,276 \$0 \$0 \$0 \$0 \$0 \$0 \$0 \$1,276 \$0 \$0 \$0 \$0 \$0 \$0 \$0 \$0 \$0 \$0 \$0 \$0 \$0	Total 43663 WEBSITE REMODEL	\$0	\$0	\$0	\$0	0	\$12,378	\$0
Total 43665 OLD TOWN STAIRS   \$0	43665 OLD TOWN STAIRS							
A3666 ECONOMIC DEVELOPMENT	Capital	\$0	\$0	\$0	\$0	21,276	\$21,276	\$0
Capital	Total 43665 OLD TOWN STAIRS	\$0	\$0	\$0	\$0	21,276	\$21,276	\$0
Total 43666 ECONOMIC DEVELOPMENT   \$0	43666 ECONOMIC DEVELOPMENT							
A3669 RECREATION SOFTWARE   \$0 \$0 \$0 \$0 \$0 \$12,000 \$0 \$0 \$12,000 \$0 \$0 \$12,000 \$0 \$0 \$13600 \$10 \$12,000 \$0 \$0 \$13600 \$10 \$12,000 \$0 \$0 \$13600 \$10 \$10 \$10 \$10 \$10 \$10 \$10 \$10 \$10 \$	Capital	\$0	\$0	\$0	\$0	0	\$0	\$33,500
Capital   \$0	Total 43666 ECONOMIC DEVELOPMENT	\$0	\$0	\$0	\$0	0	\$0	\$33,500
Total 43669 RECREATION SOFTWARE   \$0 \$0 \$0 \$0 \$12,000 \$0 \$43670 MS INFRASTRUCTURE MAINT   \$38,202 \$71,943 \$4,577 \$4,577 \$100,000 \$121,047 \$100,000 \$100,00	43669 RECREATION SOFTWARE							
\$38,202   \$71,943   \$4,577   \$4,577   \$100,000   \$121,047   \$100,000   \$120,000   \$120,000   \$100	Capital	\$0	\$0	\$0	\$0	0	\$12,000	\$0
Capital \$38,202 \$71,943 \$4,577 \$4,577 100,000 \$121,047 \$100,000 Total 43670 MS INFRASTRUCTURE MAINT \$38,202 \$71,943 \$4,577 \$4,577 100,000 \$121,047 \$100,000 43674 SURVEY MONUMENT RE-ESTABLISHMENT \$0 \$0 \$0 \$0 \$0 \$0 \$35,000 \$0 \$0 \$100,000 \$	Total 43669 RECREATION SOFTWARE	\$0	\$0	\$0	\$0	0	\$12,000	\$0
Total 43670 MS INFRASTRUCTURE MAINT \$38,202 \$71,943 \$4,577 \$4,577 100,000 \$121,047 \$100,000 \$43674 SURVEY MONUMENT RE-ESTABLISHMENT \$0 \$0 \$0 \$0 \$0 \$0 \$35,000 \$0 \$0 \$0 \$13674 SURVEY MONUMENT RE-ESTABLISHMENT \$0 \$0 \$0 \$0 \$0 \$35,000 \$0 \$0 \$13675 HISTORIC WALL/HILLSIDE AVE \$0 \$212,946 \$0 \$0 \$0 \$113,254 \$0 \$0 \$0 \$0 \$113,254 \$0 \$0 \$0 \$0 \$113,254 \$0 \$0 \$0 \$0 \$0 \$0 \$0 \$0 \$0 \$0 \$0 \$0 \$0	43670 MS INFRASTRUCTURE MAINT							
A3674 SURVEY MONUMENT RE-ESTABLISHMENT	Capital	\$38,202	\$71,943	\$4,577	\$4,577	100,000	\$121,047	\$100,000
Capital \$0 \$0 \$0 \$0 \$0 \$0 \$0 \$35,000 \$0 \$0 \$0 \$0 \$0 \$0 \$0 \$0 \$0 \$0 \$0 \$0	Total 43670 MS INFRASTRUCTURE MAINT	\$38,202	\$71,943	\$4,577	\$4,577	100,000	\$121,047	\$100,000
Total 43674 SURVEY MONUMENT RE-ESTABLISHMENT \$0 \$0 \$0 \$0 \$0 \$0 \$35,000 \$0 \$43675 HISTORIC WALL/HILLSIDE AVE Capital \$0 \$212,946 \$0 \$0 \$0 \$113,254 \$0 Total 43675 HISTORIC WALL/HILLSIDE AVE \$0 \$212,946 \$0 \$0 \$0 \$113,254 \$0 \$0 \$43675 HISTORIC WALL/HILLSIDE AVE \$0 \$212,946 \$0 \$0 \$0 \$113,254 \$0 \$0 \$43676 ENGINEERING SMALL PROJECTS Capital \$5,404 \$0 \$0 \$0 \$12,000 \$12,000 \$0 Total 43676 ENGINEERING SMALL PROJECTS \$5,404 \$0 \$0 \$0 \$12,000 \$12,000 \$0 \$0 \$43677 PROSPECTOR AVE RECONSTRUCTION Capital \$55,910 \$310,252 \$83,073 \$83,073 \$0 \$114,886 \$0 Total 43677 PROSPECTOR AVE RECONSTRUCTION \$55,910 \$310,252 \$83,073 \$83,073 \$0 \$114,886 \$0 \$0 \$43680 FIBER CONNECTION TO QUINN'S ICE & WATER Capital \$0 \$0 \$0 \$0 \$0 \$0 \$18,000 Total 43680 FIBER CONNECTION TO QUINN'S ICE & WATER \$0 \$0 \$0 \$0 \$0 \$18,000 \$1360 Total 43681 LIBRARY TECH EQUIP REPLACE Capital \$22,534 \$0 \$0 \$0 \$0 \$0 \$0 \$12,104 \$123,104 Total 43681 LIBRARY TECH EQUIP REPLACE \$22,534 \$0 \$0 \$0 \$0 \$0 \$123,104 \$123,104 \$1688 REGIONAL INTERCONNECT Capital \$0 \$0 \$0 \$0 \$0 \$0 \$100,000 \$0 \$0 \$123,104 \$1688 REGIONAL INTERCONNECT	43674 SURVEY MONUMENT RE-ESTABLISHMENT							
Capital \$0 \$212,946 \$0 \$0 \$0 \$113,254 \$0 \$0 \$10 43675 HISTORIC WALL/HILLSIDE AVE \$0 \$212,946 \$0 \$0 \$0 \$113,254 \$0 \$0 \$43675 HISTORIC WALL/HILLSIDE AVE \$0 \$212,946 \$0 \$0 \$0 \$0 \$113,254 \$0 \$0 \$43676 ENGINEERING SMALL PROJECTS \$0 \$0 \$0 \$0 \$0 \$12,000 \$12,000 \$0 \$0 \$0 \$0 \$0 \$0 \$0 \$0 \$0 \$0 \$0 \$0	Capital	\$0	\$0	\$0	\$0	0	\$35,000	\$0
Capital \$0 \$212,946 \$0 \$0 \$0 \$113,254 \$0 \$0 \$10 43675 HISTORIC WALL/HILLSIDE AVE \$0 \$212,946 \$0 \$0 \$0 \$113,254 \$0 \$0 \$43676 ENGINEERING SMALL PROJECTS \$5,404 \$0 \$0 \$0 \$12,000 \$12,000 \$0 \$0 \$12,000 \$0 \$0 \$13677 PROSPECTOR AVE RECONSTRUCTION \$55,910 \$310,252 \$83,073 \$83,073 \$0 \$114,886 \$0 \$0 \$0 \$12608 \$0 \$12,000 \$0 \$114,886 \$0 \$0 \$0 \$0 \$0 \$0 \$0 \$0 \$0 \$0 \$0 \$0 \$0	Total 43674 SURVEY MONUMENT RE-ESTABLISHMENT	\$0	\$0	\$0	\$0	0	\$35,000	\$0
Total 43675 HISTORIC WALL/HILLSIDE AVE         \$0         \$212,946         \$0         \$0         \$113,254         \$0           43676 ENGINEERING SMALL PROJECTS         \$5,404         \$0         \$0         \$0         \$12,000         \$12,000         \$0           Total 43676 ENGINEERING SMALL PROJECTS         \$5,404         \$0         \$0         \$0         \$12,000         \$12,000         \$0           43677 PROSPECTOR AVE RECONSTRUCTION         \$55,910         \$310,252         \$83,073         \$83,073         \$114,886         \$0           Total 43677 PROSPECTOR AVE RECONSTRUCTION         \$55,910         \$310,252         \$83,073         \$83,073         \$0         \$114,886         \$0           43680 FIBER CONNECTION TO QUINN'S ICE & WATER         \$0         \$0         \$0         \$114,886         \$0           43681 LIBRARY TECH EQUIP REPLACE         \$0         \$0         \$0         \$0         \$0         \$18,000           43688 REGIONAL INTERCONNECT         \$22,534         \$0         \$0         \$0         \$0         \$123,104           Capital         \$0         \$0         \$0         \$0         \$0         \$0         \$123,104           Total 43681 LIBRARY TECH EQUIP REPLACE         \$22,534         \$0         \$0         \$0	43675 HISTORIC WALL/HILLSIDE AVE							
Capital \$5,404 \$0 \$0 \$0 \$12,000 \$12,000 \$0  Total 43676 ENGINEERING SMALL PROJECTS \$5,404 \$0 \$0 \$0 \$12,000 \$12,000 \$0  43677 PROSPECTOR AVE RECONSTRUCTION  Capital \$55,910 \$310,252 \$83,073 \$83,073 0 \$114,886 \$0  Total 43677 PROSPECTOR AVE RECONSTRUCTION \$55,910 \$310,252 \$83,073 \$83,073 0 \$114,886 \$0  Total 43677 PROSPECTOR AVE RECONSTRUCTION \$55,910 \$310,252 \$83,073 \$83,073 0 \$114,886 \$0  Total 43680 FIBER CONNECTION TO QUINN'S ICE & WATER  Capital \$0 \$0 \$0 \$0 \$0 \$0 \$18,000  Total 43680 FIBER CONNECTION TO QUINN'S ICE & WATER \$0 \$0 \$0 \$0 \$0 \$18,000  43681 LIBRARY TECH EQUIP REPLACE  Capital \$22,534 \$0 \$0 \$0 \$0 \$0 \$123,104  Total 43681 LIBRARY TECH EQUIP REPLACE \$22,534 \$0 \$0 \$0 \$0 \$123,104  43688 REGIONAL INTERCONNECT  Capital \$0 \$0 \$0 \$0 \$0 \$0 \$100,000 \$0	Capital	\$0	\$212,946	\$0	\$0	0	\$113,254	\$0
Capital \$5,404 \$0 \$0 \$0 12,000 \$12,000 \$0  Total 43676 ENGINEERING SMALL PROJECTS \$5,404 \$0 \$0 \$0 \$0 12,000 \$12,000 \$0  43677 PROSPECTOR AVE RECONSTRUCTION \$55,910 \$310,252 \$83,073 \$83,073 0 \$114,886 \$0  Total 43677 PROSPECTOR AVE RECONSTRUCTION \$55,910 \$310,252 \$83,073 \$83,073 0 \$114,886 \$0  Total 43677 PROSPECTOR AVE RECONSTRUCTION \$55,910 \$310,252 \$83,073 \$83,073 0 \$114,886 \$0  43680 FIBER CONNECTION TO QUINN'S ICE & WATER  Capital \$0 \$0 \$0 \$0 \$0 \$0 \$18,000  Total 43680 FIBER CONNECTION TO QUINN'S ICE & WATER \$0 \$0 \$0 \$0 \$0 \$18,000  43681 LIBRARY TECH EQUIP REPLACE  Capital \$22,534 \$0 \$0 \$0 \$0 \$0 \$123,104  Total 43681 LIBRARY TECH EQUIP REPLACE \$22,534 \$0 \$0 \$0 \$0 \$123,104  43688 REGIONAL INTERCONNECT  Capital \$0 \$0 \$0 \$0 \$0 \$0 \$100,000 \$0	Total 43675 HISTORIC WALL/HILLSIDE AVE	\$0	\$212,946	\$0	\$0	0	\$113,254	\$0
Total 43676 ENGINEERING SMALL PROJECTS         \$5,404         \$0         \$0         \$12,000         \$12,000         \$0           43677 PROSPECTOR AVE RECONSTRUCTION         \$55,910         \$310,252         \$83,073         \$83,073         0         \$114,886         \$0           Total 43677 PROSPECTOR AVE RECONSTRUCTION         \$55,910         \$310,252         \$83,073         \$83,073         0         \$114,886         \$0           43680 FIBER CONNECTION TO QUINN'S ICE & WATER         \$0         \$0         \$0         \$0         \$18,000           Total 43680 FIBER CONNECTION TO QUINN'S ICE & WATER         \$0         \$0         \$0         \$0         \$18,000           43681 LIBRARY TECH EQUIP REPLACE         \$22,534         \$0         \$0         \$0         \$0         \$123,104           Total 43681 LIBRARY TECH EQUIP REPLACE         \$22,534         \$0         \$0         \$0         \$0         \$123,104           43688 REGIONAL INTERCONNECT         \$0         \$	43676 ENGINEERING SMALL PROJECTS							
43677 PROSPECTOR AVE RECONSTRUCTION       \$55,910       \$310,252       \$83,073       \$83,073       0       \$114,886       \$0         Total 43677 PROSPECTOR AVE RECONSTRUCTION       \$55,910       \$310,252       \$83,073       \$83,073       0       \$114,886       \$0         43680 FIBER CONNECTION TO QUINN'S ICE & WATER       \$0       \$0       \$0       \$0       \$18,000         Total 43680 FIBER CONNECTION TO QUINN'S ICE & WATER       \$0       \$0       \$0       \$0       \$18,000         43681 LIBRARY TECH EQUIP REPLACE       \$22,534       \$0       \$0       \$0       \$0       \$123,104         Total 43681 LIBRARY TECH EQUIP REPLACE       \$22,534       \$0       \$0       \$0       \$0       \$123,104         43688 REGIONAL INTERCONNECT       \$0       \$0       \$0       \$0       \$0       \$0       \$100,000       \$0	Capital	\$5,404	\$0	\$0	\$0	12,000	\$12,000	\$0
Capital         \$55,910         \$310,252         \$83,073         \$83,073         0         \$114,886         \$0           Total 43677 PROSPECTOR AVE RECONSTRUCTION         \$55,910         \$310,252         \$83,073         \$83,073         0         \$114,886         \$0           43680 FIBER CONNECTION TO QUINN'S ICE & WATER         \$0         \$0         \$0         \$0         \$18,000           Total 43680 FIBER CONNECTION TO QUINN'S ICE & WATER         \$0         \$0         \$0         \$0         \$18,000           43681 LIBRARY TECH EQUIP REPLACE         \$22,534         \$0         \$0         \$0         \$123,104           Total 43681 LIBRARY TECH EQUIP REPLACE         \$22,534         \$0         \$0         \$0         \$123,104           43688 REGIONAL INTERCONNECT         \$0         \$0         \$0         \$0         \$100,000         \$0           Capital         \$0	Total 43676 ENGINEERING SMALL PROJECTS	\$5,404	\$0	\$0	\$0	12,000	\$12,000	\$0
Total 43677 PROSPECTOR AVE RECONSTRUCTION \$55,910 \$310,252 \$83,073 \$83,073 0 \$114,886 \$0 43680 FIBER CONNECTION TO QUINN'S ICE & WATER  Capital \$0 \$0 \$0 \$0 \$0 \$0 \$18,000 Total 43680 FIBER CONNECTION TO QUINN'S ICE & WATER \$0 \$0 \$0 \$0 \$0 \$18,000 43681 LIBRARY TECH EQUIP REPLACE  Capital \$22,534 \$0 \$0 \$0 \$0 \$0 \$123,104 Total 43681 LIBRARY TECH EQUIP REPLACE \$22,534 \$0 \$0 \$0 \$0 \$123,104 43688 REGIONAL INTERCONNECT  Capital \$0 \$0 \$0 \$0 \$0 \$0 \$10,000 \$0 \$123,104	43677 PROSPECTOR AVE RECONSTRUCTION							
43680 FIBER CONNECTION TO QUINN'S ICE & WATER       \$0       \$0       \$0       \$0       \$18,000         Capital       \$0       \$0       \$0       \$0       \$18,000         Total 43680 FIBER CONNECTION TO QUINN'S ICE & WATER       \$0       \$0       \$0       \$0       \$18,000         43681 LIBRARY TECH EQUIP REPLACE       \$22,534       \$0       \$0       \$0       \$0       \$123,104         Total 43681 LIBRARY TECH EQUIP REPLACE       \$22,534       \$0       \$0       \$0       \$0       \$123,104         43688 REGIONAL INTERCONNECT       \$0       \$0       \$0       \$0       \$100,000       \$0         Capital       \$0       \$0       \$0       \$0       \$100,000       \$0	Capital	\$55,910	\$310,252	\$83,073	\$83,073	0	\$114,886	\$0
Capital         \$0         \$0         \$0         \$0         \$0         \$18,000           Total 43680 FIBER CONNECTION TO QUINN'S ICE & WATER         \$0         \$0         \$0         \$0         \$18,000           43681 LIBRARY TECH EQUIP REPLACE         \$22,534         \$0         \$0         \$0         \$123,104           Total 43681 LIBRARY TECH EQUIP REPLACE         \$22,534         \$0         \$0         \$0         \$123,104           43688 REGIONAL INTERCONNECT         \$0         \$0         \$0         \$100,000         \$0           Capital         \$0         \$0         \$0         \$0,000         \$100,000         \$0	Total 43677 PROSPECTOR AVE RECONSTRUCTION	\$55,910	\$310,252	\$83,073	\$83,073	0	\$114,886	\$0
Total 43680 FIBER CONNECTION TO QUINN'S ICE & WATER \$0 \$0 \$0 \$0 \$0 \$0 \$18,000 \$43681 LIBRARY TECH EQUIP REPLACE \$22,534 \$0 \$0 \$0 \$0 \$123,104 Total 43681 LIBRARY TECH EQUIP REPLACE \$22,534 \$0 \$0 \$0 \$0 \$0 \$123,104 43688 REGIONAL INTERCONNECT \$0 \$0 \$0 \$0 \$0 \$100,000 \$0	43680 FIBER CONNECTION TO QUINN'S ICE & WATER							
43681 LIBRARY TECH EQUIP REPLACE       \$22,534       \$0       \$0       \$0       \$123,104         Capital       \$22,534       \$0       \$0       \$0       \$0       \$123,104         Total 43681 LIBRARY TECH EQUIP REPLACE       \$22,534       \$0       \$0       \$0       \$0       \$123,104         43688 REGIONAL INTERCONNECT       \$0       \$0       \$0       \$0       \$100,000       \$0         Capital       \$0       \$0       \$0       \$0       \$0,000       \$100,000       \$0	Capital	\$0	\$0	\$0	\$0	0	\$0	\$18,000
Capital         \$22,534         \$0         \$0         \$0         \$123,104           Total 43681 LIBRARY TECH EQUIP REPLACE         \$22,534         \$0         \$0         \$0         \$0         \$123,104           43688 REGIONAL INTERCONNECT         Capital         \$0         \$0         \$0         \$0,000         \$100,000         \$0	Total 43680 FIBER CONNECTION TO QUINN'S ICE & WATER	\$0	\$0	\$0	\$0	0	\$0	\$18,000
Total 43681 LIBRARY TECH EQUIP REPLACE         \$22,534         \$0         \$0         \$0         \$123,104           43688 REGIONAL INTERCONNECT         \$0         \$0         \$0         \$0         \$100,000         \$0           Capital         \$0         \$0         \$0         \$0         \$100,000         \$0	43681 LIBRARY TECH EQUIP REPLACE							
43688 REGIONAL INTERCONNECT  Capital \$0 \$0 \$0 \$0 50,000 \$100,000 \$0	Capital	\$22,534	\$0	\$0	\$0	0	\$0	\$123,104
Capital \$0 \$0 \$0 \$0 50,000 \$100,000 \$0	Total 43681 LIBRARY TECH EQUIP REPLACE	\$22,534	\$0	\$0	\$0	0	\$0	\$123,104
	43688 REGIONAL INTERCONNECT							
Total 43688 REGIONAL INTERCONNECT \$0 \$0 \$0 \$0 50,000 \$100,000 \$0	Capital	\$0	\$0	\$0	\$0	50,000	\$100,000	\$0
75 75 75 75 75 75	Total 43688 REGIONAL INTERCONNECT	\$0	\$0	\$0	\$0	50,000	\$100,000	\$0

	Actuals	Actuals	Actuals	YTD	Original	Adjusted	Budget
	FY 2020	FY 2021	FY 2022	FY 2022	FY 2022	FY 2022	FY 2023
43697 ARTIFICIAL TURF REPLACEMENT QUINN'S							
Capital	\$0	\$0	\$0	\$0	625,000	\$715,000	\$0
Total 43697 ARTIFICIAL TURF REPLACEMENT QUINN'S	\$0	\$0	\$0	\$0	625,000	\$715,000	\$0
43698 PARKS IRRIGATION SYSTEM EFFICIENCY IMPRO							
Capital	\$35,206	\$4,487	\$2,305	\$2,305	30,000	\$83,717	\$30,000
Total 43698 PARKS IRRIGATION SYSTEM EFFICIENCY IMPRO	\$35,206	\$4,487	\$2,305	\$2,305	30,000	\$83,717	\$30,000
43699 REMOTE SNOW STORAGE SITE IMPROVEMENTS							
Capital	\$0	\$0	\$0	\$0	0	\$74,898	\$0
Total 43699 REMOTE SNOW STORAGE SITE IMPROVEMENTS	\$0	\$0	\$0	\$0	0	\$74,898	\$0
43700 STREETS AND WATER MAINTENANCE BUILDING							
Capital	\$1,656,803	\$540	\$0	\$0	0	\$100,269	\$0
Total 43700 STREETS AND WATER MAINTENANCE BUILDING	\$1,656,803	\$540	\$0	\$0	0	\$100,269	\$0
43706 HOMESTAKE HOUSING							
Capital	\$0	\$0	\$0	\$0	0	\$3,000,000	\$0
Total 43706 HOMESTAKE HOUSING	\$0	\$0	\$0	\$0	0	\$3,000,000	\$0
43709 LAND ACQUISITION/BANKING PROGRAM							
Capital	\$0	\$0	\$0	\$0	274,845	\$3,049,845	\$0
Total 43709 LAND ACQUISITION/BANKING PROGRAM	\$0	\$0	\$0	\$0	274,845	\$3,049,845	\$0
43713 MASTER PLAN RECREATION AMENITIES							
Capital	\$0	\$0	\$302	\$302	0	\$105,000	\$0
Total 43713 MASTER PLAN RECREATION AMENITIES	\$0	\$0	\$302	\$302	0	\$105,000	\$0
43727 LED STREET LIGHTS PHASE 1							
Capital	\$0	\$0	\$0	\$0	50,000	\$56,917	\$0
Total 43727 LED STREET LIGHTS PHASE 1	\$0	\$0	\$0	\$0	50,000	\$56,917	\$0
43738 LEGAL SOFTWARE FOR ELECTRONIC DOCUMENT M							
Capital	\$0	\$0	\$0	\$0	35,000	\$35,000	\$0
Total 43738 LEGAL SOFTWARE FOR ELECTRONIC DOCUMENT M	\$0	\$0	\$0	\$0	35,000	\$35,000	\$0
43742 PARK AVE. RECONSTRUCTION							
Capital	\$0	\$53,602	\$53,992	\$53,992	747,100	\$4,436,398	\$746,580
Total 43742 PARK AVE. RECONSTRUCTION	\$0	\$53,602	\$53,992	\$53,992	747,100	\$4,436,398	\$746,580
43758 GUARDRAIL ROYAL & DEER VALLEY DRIVE							
Capital	\$61,025	\$0	\$0	\$0	0	\$1	\$0
Total 43758 GUARDRAIL ROYAL & DEER VALLEY DRIVE	\$61,025	\$0	\$0	\$0	0	\$1	\$0
43759 DOWNTOWN PROJECTS PLAZAS							
Capital	\$15,675	\$0	\$0	\$0	60,605	\$123,095	\$0
Total 43759 DOWNTOWN PROJECTS PLAZAS	\$15,675	\$0	\$0	\$0	60,605	\$123,095	\$0
43760 ADDITIONAL DOWNTOWN PROJECTS							
Capital	\$0	\$0	\$0	\$0	500,000	\$500,000	\$1,200,000
Total 43760 ADDITIONAL DOWNTOWN PROJECTS	\$0	\$0	\$0	\$0	500,000	\$500,000	\$1,200,000

	Actuals	Actuals	Actuals	YTD	Original	Adjusted	Budget
	FY 2020	FY 2021	FY 2022	FY 2022	FY 2022	FY 2022	FY 2023
43782 PC MARC TENNIS COURT RESURFACE							
Capital	\$24,500	\$0	\$3,365	\$3,365	30,000	\$172,500	\$30,000
Total 43782 PC MARC TENNIS COURT RESURFACE	\$24,500		\$3,365	\$3,365	30,000	\$172,500	\$30,000
43804 BONANZA FLATS					,	, ,	, ,
Capital	\$980,261	\$29,447	\$-413	\$-413	0	\$0	\$0
Total 43804 BONANZA FLATS	\$980,261	\$29,447	\$-413	\$-413	0	\$0	\$0
43807 ENHANCED BUS STOPS AT FRESH MARKET AND P			·	·			
Capital	\$0	\$0	\$0	\$0	0	\$250,000	\$0
Total 43807 ENHANCED BUS STOPS AT FRESH MARKET AND P	\$0	\$0	\$0	\$0	0	\$250,000	\$0
43817 ARTS & CULTURE PROJECT							
Capital	\$512,834	\$2,170,707	\$222,620	\$222,620	0	\$326,233	\$450,000
Total 43817 ARTS & CULTURE PROJECT	\$512,834	\$2,170,707	\$222,620	\$222,620	0	\$326,233	\$450,000
43818 CENTRAL PARK CITY CONDOS							
Capital	\$0	\$0	\$0	\$0	0	\$10,000	\$0
Total 43818 CENTRAL PARK CITY CONDOS	\$0	\$0	\$0	\$0	0	\$10,000	\$0
43819 WOODSIDE PHASE I							
Personnel	\$7,861	\$7,855	\$1,213	\$1,213	0	\$0	\$0
Capital	\$177,963	\$26,460	\$2,212	\$2,212	0	\$428,505	\$0
Total 43819 WOODSIDE PHASE I	\$185,825	\$34,315	\$3,425	\$3,425	0	\$428,505	\$0
43820 TREASURE HILL							
Capital	\$37,692	\$475,876	\$66,063	\$66,063	0	\$8,692,994	\$0
Total 43820 TREASURE HILL	\$37,692	\$475,876	\$66,063	\$66,063	0	\$8,692,994	\$0
43835 GIS: GEOEVENT SERVER LICENSE							
Capital	\$0	\$0	\$0	\$0	0	\$5,000	\$0
Total 43835 GIS: GEOEVENT SERVER LICENSE	\$0	\$0	\$0	\$0	0	\$5,000	\$0
43838 OFFICE 2016 LICENSES							
Capital	\$0	\$0	\$14,400	\$14,400	116,488	\$232,976	\$0
Total 43838 OFFICE 2016 LICENSES	\$0	\$0	\$14,400	\$14,400	116,488	\$232,976	\$0
43841 BUBBLE REPAIR							
Capital	\$25,490	\$0	\$0	\$0	0	\$0	\$0
Total 43841 BUBBLE REPAIR	\$25,490	\$0	\$0	\$0	0	\$0	\$0
43844 WOODSIDE PHASE II							
Personnel	\$13,679	\$13,090	\$8,356	\$8,356	0	\$0	\$0
Capital	\$286,009	\$84,368	\$48,251	\$48,251	8,100,000	\$51,831,444	\$0
Total 43844 WOODSIDE PHASE II	\$299,688	\$97,458	\$56,607	\$56,607	8,100,000	\$51,831,444	\$0
43845 GIS: SATELLITE IMAGERY MULTI-SPECTRAL							
Capital	\$0	\$0	\$0	\$0	0	\$6,000	\$0
Total 43845 GIS: SATELLITE IMAGERY MULTI-SPECTRAL	\$0	\$0	\$0	\$0	0	\$6,000	\$0
43846 OLD TOWN COMPLETE STREET IMPROVEMENTS							

	Actuals	Actuals	Actuals	YTD	Original	Adjusted	Budget
	FY 2020	FY 2021	FY 2022	FY 2022	FY 2022	FY 2022	FY 2023
Capital	\$3,608,687	\$-36,384	\$9,817	\$9,817	0	\$9,817	\$0
Total 43846 OLD TOWN COMPLETE STREET IMPROVEMENTS	\$3,608,687	\$-36,384	\$9,817	\$9,817	0	\$9,817	\$0
43847 SR 248 BRT							
Capital	\$0	\$0	\$0	\$0	0	•	\$1,000,000
Total 43847 SR 248 BRT	\$0	\$0	\$0	\$0	0	\$0	\$1,000,000
43850 LOADER							
Capital	\$301,879	\$0	\$0	\$0	0	\$0	\$0
Total 43850 LOADER	\$301,879	\$0	\$0	\$0	0	\$0	\$0
43851 EV CHARGERS							
Capital	\$163,040	\$-43,870	\$3,227	\$3,227	0	\$371,467	\$0
Total 43851 EV CHARGERS	\$163,040	\$-43,870	\$3,227	\$3,227	0	\$371,467	\$0
43852 DEER VALLEY DR BICYCLE AND PEDESTRIAN FA							
Capital	\$237	\$1,942	\$0	\$0	0	\$2,179	\$0
Total 43852 DEER VALLEY DR BICYCLE AND PEDESTRIAN FA	\$237	\$1,942	\$0	\$0	0	\$2,179	\$0
43854 ROADSIDE TRAILHEAD SIGNAGE							
Capital	\$10,991	\$0	\$0	\$0	0	\$2,411	\$0
Total 43854 ROADSIDE TRAILHEAD SIGNAGE	\$10,991	\$0	\$0	\$0	0	\$2,411	\$0
43855 PROSPECTOR SQUARE/RAIL TRAIL							
Capital	\$0	\$34,810	\$0	\$0	0	\$31,000	\$0
Total 43855 PROSPECTOR SQUARE/RAIL TRAIL	\$0	\$34,810	\$0	\$0	0	\$31,000	\$0
43856 ROUND VALLEY TRAIL				·			·
Capital	\$3,575	\$0	\$0	\$0	0	\$10,000	\$0
Total 43856 ROUND VALLEY TRAIL	\$3,575	\$0	\$0	\$0	0	\$10,000	\$0
43857 FOOT TRAIL - PHASE 1							·
Capital	\$20,000	\$0	\$0	\$0	0	\$0	\$0
Total 43857 FOOT TRAIL - PHASE 1	\$20,000	\$0	\$0	\$0	0	\$0	\$0
43858 TRAIL COUNTERS GRANT PROJECT 2020							·
Capital	\$2,245	\$0	\$0	\$0	0	\$0	\$0
Total 43858 TRAIL COUNTERS GRANT PROJECT 2020	\$2,245	\$0	\$0	\$0	0	\$0	\$0
43859 PROSPECTOR SQ. RAIL TRAIL CONNECTOR		1-	1-			1-	, ,
Capital	\$0	\$0	\$900	\$900	0	\$0	\$40,000
Total 43859 PROSPECTOR SQ. RAIL TRAIL CONNECTOR	\$0	\$0	\$900	\$900	0	\$0	\$40,000
43860 OLYMPIC PARK PATHWAY CONNECTOR		12	12.22				, ,,,,,,
Capital	\$0	\$0	\$0	\$0	0	\$0	\$113,000
Total 43860 OLYMPIC PARK PATHWAY CONNECTOR	\$0	\$0	\$0	\$0 \$0	0	\$0 \$0	\$113,000
43870 LED UPGRADE QUINN'S FIELDS	Ψ0	ΨΟ	40	φ		40	7225,000
Capital	\$0	\$0	\$593,685	\$593,685	0	\$0	\$0
Total 43870 LED UPGRADE QUINN'S FIELDS	\$0	\$0	\$593,685	\$593,685	0	\$0 \$0	\$0 \$0
43871 HOMESTAKE ROADWAY IMP & MULTI-USE TRAIL	ΨΟ	ΨΟ	4555,005	4000,000		ΨΟ	ΨΟ
1307 I HOMESTAKE ROADWAT I'M & MOETT-OSE TRAIL							

	Actuals	Actuals	Actuals	YTD	Original	Adjusted	Budget
	FY 2020	FY 2021	FY 2022	FY 2022	FY 2022	FY 2022	FY 2023
Capital	\$0	\$0	\$37,209	\$37,209			\$1,836,359
Total 43871 HOMESTAKE ROADWAY IMP & MULTI-USE TRAIL	\$0	\$0	\$37,209	\$37,209	478,123	\$478,123	\$1,836,359
43872 MUNCHKIN EXTN/MULTI TRAIL & WOODBINE IMP							
Capital	\$0	\$0	\$0	\$0	0	\$0	\$347,124
Total 43872 MUNCHKIN EXTN/MULTI TRAIL & WOODBINE IMP	\$0	\$0	\$0	\$0	0	\$0	\$347,124
43873 SNOW CREEK CROSSING SR - 248 TUNNEL IMP							
Capital	\$0	\$0	\$47,063	\$47,063	0		\$4,320,365
Total 43873 SNOW CREEK CROSSING SR - 248 TUNNEL IMP	\$0	\$0	\$47,063	\$47,063	0	\$268,107	\$4,320,365
43874 MAIN ST. ROADWAY DIET							
Capital	\$0	\$0	\$0	\$0	0	\$350,000	\$0
Total 43874 MAIN ST. ROADWAY DIET	\$0	\$0	\$0	\$0	0	\$350,000	\$0
43875 MARC CEMENT PAD/PATIO							
Capital	\$0	\$0	\$30,000	\$30,000	0	\$30,000	\$0
Total 43875 MARC CEMENT PAD/PATIO	\$0	\$0	\$30,000	\$30,000	0	\$30,000	\$0
43876 MARC LEISURE POOL WATER FEATURE							
Capital	\$0	\$0	\$22,548	\$22,548	0	\$0	\$0
Total 43876 MARC LEISURE POOL WATER FEATURE	\$0	\$0	\$22,548	\$22,548	0	\$0	\$0
43878 SPLASH PAD							
Capital	\$0	\$0	\$0	\$0	0	\$275,000	\$0
Total 43878 SPLASH PAD	\$0	\$0	\$0	\$0	0	\$275,000	\$0
43879 PROSPECTOR PARK IMPROVEMENTS							
Capital	\$0	\$0	\$172,231	\$172,231	0	\$473,327	\$0
Total 43879 PROSPECTOR PARK IMPROVEMENTS	\$0	\$0	\$172,231	\$172,231	0	\$473,327	\$0
43880 MARC LIFEGUARD SHACK							
Capital	\$0	\$0	\$4,832	\$4,832	0	\$0	\$0
Total 43880 MARC LIFEGUARD SHACK	\$0	\$0	\$4,832	\$4,832	0	\$0	\$0
43881 UPPER MAIN ST INTERSECTION IMPROVEMENTS							
Capital	\$0	\$0	\$0	\$0	0	\$1,461,562	\$750,000
Total 43881 UPPER MAIN ST INTERSECTION IMPROVEMENTS	\$0	\$0	\$0	\$0	0	\$1,461,562	\$750,000
43882 WILDFIRE RISK AND MITIGATION MAPPING							
Capital	\$0	\$0	\$0	\$0	0	\$250,000	\$0
Total 43882 WILDFIRE RISK AND MITIGATION MAPPING	\$0	\$0	\$0	\$0	0	\$250,000	\$0
43884 FORESTRY PLAN							
Capital	\$0	\$0	\$0	\$0	0	\$100,000	\$0
Total 43884 FORESTRY PLAN	\$0	\$0	\$0	\$0	0	\$100,000	\$0
43887 CLARK RANCH HOUSING							
Capital	\$0	\$0	\$0	\$0	0	\$0	\$3,000,000
Total 43887 CLARK RANCH HOUSING	\$0	\$0	\$0	\$0	0	\$0	\$3,000,000
43889 LITE DEED PROGRAM							

	Actuals FY 2020	Actuals FY 2021	Actuals FY 2022	YTD FY 2022	Original FY 2022	Adjusted FY 2022	Budget FY 2023
Capital	\$0	\$0	\$0	\$0	0	\$0	\$1,000,000
Total 43889 LITE DEED PROGRAM	\$0	\$0	\$0	\$0	0	\$0	\$1,000,000
43895 SAFETY STYLE SOCCER GOALS							
Capital	\$0	\$0	\$0	\$0	0	\$0	\$59,000
Total 43895 SAFETY STYLE SOCCER GOALS	\$0	\$0	\$0	\$0	0	\$0	\$59,000
43898 GATE FOR MINE BENCH AND JUDGE TUNNEL							
Capital	\$0	\$0	\$0	\$0	0	\$0	\$15,000
Total 43898 GATE FOR MINE BENCH AND JUDGE TUNNEL	\$0	\$0	\$0	\$0	0	\$0	\$15,000
TOTAL	\$78,663,502	\$76,540,731	\$7,438,310	\$7,438,310	48,052,571	\$169,917,282	\$68,039,795

## REDEVELOPMENT AGENCY-LOWER PRK - Budget Summary

033 REDEVELOPMENT AGENCY-

**Revenue Summary** 

,,,,,,,,,,,,,,,,,,,,,,,,,,,,,,,,,,,,,,,							
	Actuals FY 2020	Actuals FY 2021	Actuals FY 2022	YTD FY 2022	Original FY 2022	Adjusted FY 2022	Budget FY 2023
	F1 2020	F1 ZUZ I	F1 2022	F1 2022	F1 2022	F1 2022	F1 2023
Revenues							
Misc. Revenues	\$44,230	\$281,233	\$0	\$0	0	\$0	\$0
Interfund Transactions (CIP/Debt	)\$3,592,532	\$3,092,532	\$2,834,821	\$2,834,821	3,092,532	\$3,092,532	\$3,092,532
Total Revenues	\$3,636,762	\$3,373,765	\$2,834,821	\$2,834,821	3,092,532	\$3,092,532	\$3,092,532
Other							
Beginning Balance	\$1,774,703	\$2,610,936	\$3,004,807	\$3,004,807	417,505	\$3,004,807	\$744,537
Total Other	\$1,774,703	\$2,610,936	\$3,004,807	\$3,004,807	417,505	\$3,004,807	\$744,537
TOTAL	\$5,411,465	\$5,984,701	\$5,839,628	\$5,839,628	3,510,037	\$6,097,339	\$3,837,069

033 REDEVELOPMENT AGENCY-

**Expense Summary** 

p							
	Actuals FY 2020	Actuals FY 2021	Actuals FY 2022	YTD FY 2022	Original FY 2022	Adjusted FY 2022	Budget FY 2023
Depts							
Personnel	\$962	\$548	\$0	\$0	0	\$0	\$0
Capital	\$29,851	\$199,006	\$34,419	\$34,419	255,000	\$2,565,212	\$255,000
Total Depts	\$30,814	\$199,554	\$34,419	\$34,419	255,000	\$2,565,212	\$255,000
Other							
Interfund Transfer	\$2,769,715	\$2,780,340	\$2,555,289	\$2,555,289	2,787,590	\$2,787,590	\$2,787,590
Ending Balance	\$2,610,936	\$3,004,807	\$0	\$0	467,447	\$744,537	\$794,479
Total Other	\$5,380,651	\$5,785,147	\$2,555,289	\$2,555,289	3,255,037	\$3,532,127	\$3,582,069
TOTAL	\$5,411,465	\$5,984,701	\$2,589,708	\$2,589,708	3,510,037	\$6,097,339	\$3,837,069

033 REDEVELOPMENT AGENCY-

Revenue By Type	Actuals FY 2021			
Misc. Revenues				

Revenue By Type	Actuals FY 2020	Actuals FY 2021	Actuals FY 2022	YTD FY 2022	Original FY 2022	Adjusted FY 2022	Budget FY 2023
033-36111 INTEREST EARNINGS	\$44,230		\$0		0	\$0	\$0
033-36310 SALE OF ASSETS	\$0	\$268,166	\$0	\$0	0	\$0	\$0
Total Misc. Revenues	\$44,230	\$281,233	\$0	\$0	0	\$0	\$0
Interfund Transactions (CIP/Debt)							
033-38275 TRANS FROM LPA RDA SRF	\$3,592,532	\$3,092,532	\$2,834,821	\$2,834,821	3,092,532	\$3,092,532	\$3,092,532
Total Interfund Transactions (CIP/Debt)	\$3,592,532	\$3,092,532	\$2,834,821	\$2,834,821	3,092,532	\$3,092,532	\$3,092,532
Beginning Balance							
033-39990 BEGINNING BALANCE	\$1,774,703	\$2,610,936	\$3,004,807	\$3,004,807	417,505	\$3,004,807	\$744,537
Total Beginning Balance	\$1,774,703	\$2,610,936	\$3,004,807	\$3,004,807	417,505	\$3,004,807	\$744,537
TOTAL	\$5,411,465	\$5,984,701	\$5,839,628	\$5,839,628	3,510,037	\$6,097,339	\$3,837,069

033 REDEVELOPMENT AGENCY-

Expenditures by Departmen	.c & . , pc	·					
	Actuals	Actuals	Actuals	YTD	Original	Adjusted	Budget
	FY 2020	FY 2021	FY 2022	FY 2022	FY 2022	FY 2022	FY 2023
40821 TRANS TO OTHER FUND							
Interfund Transfer	\$2,769,715	\$2,780,340	\$2,555,289	\$2,555,289	2,787,590	\$2,787,590	\$2,787,590
Total 40821 TRANS TO OTHER FUND	\$2,769,715	\$2,780,340	\$2,555,289	\$2,555,289	2,787,590	\$2,787,590	\$2,787,590
40999 END BAL SUR(DEF)							
Ending Balance	\$2,610,936	\$3,004,807	\$0	\$0	467,447	\$744,537	\$794,479
Total 40999 END BAL SUR(DEF)	\$2,610,936	\$3,004,807	\$0	\$0	467,447	\$744,537	\$794,479
43309 CITY PARK IMPROVEMENTS							
Capital	\$9,978	\$ \$0	\$5,759	\$5,759	100,000	\$742,248	\$100,000
Total 43309 CITY PARK IMPROVEMENTS	\$9,978	\$0	\$5,759	\$5,759	100,000	\$742,248	\$100,000
43322 AFFORDABLE HOUSING							
Capital	\$-9,862	\$2,427	\$0	\$0	0	\$25,886	\$0
Total 43322 AFFORDABLE HOUSING	\$-9,862	\$2,427	\$0	\$0	0	\$25,886	\$0
43351 TRAFFIC CALMING							
Capital	\$0	\$0	\$0	\$0	0	\$39,845	\$0
Total 43351 TRAFFIC CALMING	\$0	\$0	\$0	\$0	0	\$39,845	\$0
43502 SKATE PARK REPAIRS							
Capital	\$4,254	<b>\$0</b>	\$10,000	\$10,000	5,000	\$19,749	\$5,000
Total 43502 SKATE PARK REPAIRS	\$4,254	\$0	\$10,000	\$10,000	5,000	\$19,749	\$5,000
43585 CITY-WIDE SIGNS PHASE 1							
Capital	\$0	\$0	\$0	\$0	0	\$7,156	\$0
Total 43585 CITY-WIDE SIGNS PHASE 1	\$0	\$0	\$0	\$0	0	\$7,156	\$0

	Actuals	Actuals	Actuals	YTD	Original	Adjusted	Budget
	FY 2020	FY 2021	FY 2022	FY 2022	FY 2022	FY 2022	FY 2023
43599 CRESCENT TRAMWAY TRAIL	F1 2020	F1 2021	F1 2022	F1 2022	F1 2022	F1 2022	F1 2023
Capital	\$3,486	\$193,858	\$0	\$0	0	\$0	\$0
Total 43599 CRESCENT TRAMWAY TRAIL	\$3,486	\$193,858 \$193,858	\$0 \$0	\$0 \$0	0	\$0 \$0	\$0 \$0
43646 LIBRARY REMODEL	φ <b>υ,</b> που	\$195,050	φU	φU	U	φU	φU
Capital	\$1,936	\$0	\$0	\$0	0	\$449	\$0
Total 43646 LIBRARY REMODEL	\$1,936	\$0 \$0	\$0 \$0	\$0 \$0	0	\$449	\$0 \$0
43647 WOODSIDE PHASE I	Ψ1,550	ΨΟ	ΨΟ	ΨΟ	U	Ψ117	ΨΟ
Capital	\$3,656	\$1,114	\$0	\$0	0	\$0	\$0
Total 43647 WOODSIDE PHASE I	\$3,656	\$1,114	\$0 \$0	\$0 \$0	0	\$0 \$0	\$0 \$0
43649 SENIOR COMMUNITY CENTER	ψ5,050	Ψ1,111	ΨΟ	ΨΟ	J	ΨΟ	ΨΟ
Capital	\$8,610	\$0	\$0	\$0	0	\$991,390	\$0
Total 43649 SENIOR COMMUNITY CENTER	\$8,610	\$0 \$0	\$0	\$0 \$0	0	\$991,390	\$0 \$0
43679 OLD TOWN STAIRS	Ψ0,010	ΨΟ	ΨΟ	ΨΟ	U	Ψ331,330	ΨΟ
Capital	\$0	\$0	\$13,660	\$13,660	150,000	\$450,000	\$150,000
Total 43679 OLD TOWN STAIRS	\$0	\$0	\$13,660	\$13,660	150,000	\$450,000	\$150,000
43696 1450-60 PARK AVENUE	Ψ	ΨΟ	Ψ15/000	Ψ15/000	130,000	ψ 150/000	φ130/000
Capital	\$-2,570	\$0	\$0	\$0	0	\$0	\$0
Total 43696 1450-60 PARK AVENUE	\$-2,570	\$0	\$0	\$0	0	\$0	\$0
43711 WOODSIDE PHASE II	Ψ =/57 0	4.0	4.0	7.		4.0	7.0
Capital	\$0	\$0	\$0	\$0	0	\$2,208	\$0
Total 43711 WOODSIDE PHASE II	\$0	\$0	\$0	\$0	0	\$2,208	\$0
43730 PUBLIC ART	40	40	40	70		4-,-00	7.0
Capital	\$0	\$0	\$5,000	\$5,000	0	\$42,749	\$0
Total 43730 PUBLIC ART	\$0	\$0	\$5,000	\$5,000	0	\$42,749	\$0
43743 RECREATION BLDG. CITY PARK	40	4.0	45,555	45,000		Ψ :=/: ::	7.0
Personnel	\$962	\$548	\$0	\$0	0	\$0	\$0
Capital	\$10,365	\$1,607	<b>\$</b> 0	\$0	0	\$241,383	\$0
Total 43743 RECREATION BLDG, CITY PARK		\$2,156	\$0	\$0	0	\$241,383	\$0
43769 CENTRAL PARK	7/	1-/	7-	1.		<b>4</b> -1-/000	7.
Capital	\$0	\$0	\$0	\$0	0	\$2,148	\$0
Total 43769 CENTRAL PARK	\$0	\$0	\$0	\$0	0	\$2,148	\$0
TOTAL	\$5,411,465	1 -	1 -	1 -	3,510,037		1 -
	, , , ,	, , , , , , , , , , , , ,	, ,	, , ,	, , , , , ,	, , ,	, ,

# **REDEVELOPMENT AGENCY-MAIN ST - Budget Summary**

034 REDEVELOPMENT AGENCY-MAIN

**Revenue Summary** 

			Actuals	YTD	Original	Adjusted	Budget
	FY 2020	FY 2021	FY 2022	FY 2022	FY 2022	FY 2022	FY 2023
Revenues							
Misc. Revenues	\$14,714	\$2,794	\$0	\$0	0	\$0	\$0
Interfund Transactions (CIP/Debt)	\$690,000	\$1,200,000	\$641,663	\$641,663	700,000	\$700,000	\$700,000
Total Revenues	\$704,714	\$1,202,794	\$641,663	\$641,663	700,000	\$700,000	\$700,000
Other							
Beginning Balance	\$835,780	\$735,315	\$891,332	\$891,332	490,567	\$891,332	\$1,163,361
Total Other	\$835,780	\$735,315	\$891,332	\$891,332	490,567	\$891,332	\$1,163,361
TOTAL	\$1,540,494	\$1,938,109	\$1,532,995	\$1,532,995	1,190,567	\$1,591,332	\$1,863,361

#### 034 REDEVELOPMENT AGENCY-MAIN

**Expense Summary** 

	Actuals	Actuals		YTD	Original	Adjusted	Budget
	FY 2020	FY 2021	FY 2022	FY 2022	FY 2022	FY 2022	FY 2023
Depts							
Capital	\$173	\$0	\$0	\$0	30,000	\$427,971	\$0
Total Depts	\$173	\$0	\$0	\$0	30,000	\$427,971	\$0
Other							
Interfund Transfer	\$805,006	\$1,046,777	\$0	\$0	0	\$0	\$0
Ending Balance	\$735,315	\$891,332	\$0	\$0	1,160,567	\$1,163,361	\$1,863,361
Total Other	\$1,540,321	\$1,938,109	\$0	\$0	1,160,567	\$1,163,361	\$1,863,361
TOTAL	\$1,540,494	\$1,938,109	\$0	\$0	1,190,567	\$1,591,332	\$1,863,361

#### 034 REDEVELOPMENT AGENCY-MAIN

Revenue By Type	Actuals FY 2020		Actuals FY 2022	YTD FY 2022		Adjusted FY 2022	Budget FY 2023
Misc. Revenues							
034-36111 INTEREST EARNINGS	\$14,714	\$2,794	\$0	\$0	0	\$0	\$0
Total Misc. Revenues	\$14,714	\$2,794	\$0	\$0	0	\$0	\$0
Interfund Transactions (CIP/Debt)							
034-38277 TRANS FROM MAIN ST RDA SRF	\$690,000	\$1,200,000	\$641,663	\$641,663	700,000	\$700,000	\$700,000
Total Interfund Transactions (CIP/Debt)	\$690,000	\$1,200,000	\$641,663	\$641,663	700,000	\$700,000	\$700,000

Revenue By Type				YTD FY 2022		,	
Beginning Balance							
034-39990 BEGINNING BALANCE	\$835,780	\$735,315	\$891,332	\$891,332	490,567	\$891,332	\$1,163,361
Total Beginning Balance	\$835,780	\$735,315	\$891,332	\$891,332	490,567	\$891,332	\$1,163,361
TOTAL	\$1,540,494	\$1,938,109	\$1,532,995	\$1,532,995	1,190,567	\$1,591,332	\$1,863,361

#### 034 REDEVELOPMENT AGENCY-MAIN

#### **Expenditures by Department & Type**

Expenditures by Department & Type							
	Actuals	Actuals	Actuals	YTD	Original	Adjusted	Budget
	FY 2020	FY 2021	FY 2022	FY 2022	FY 2022	FY 2022	FY 2023
40821 TRANS TO OTHER FUND							
Interfund Transfer	\$805,006	\$1,046,777	\$0	\$0	0	\$0	\$0
Total 40821 TRANS TO OTHER FUND	\$805,006	\$1,046,777	\$0	\$0	0	\$0	\$0
40999 END BAL SUR(DEF)							
Ending Balance	\$735,315	\$891,332	\$0	\$0	1,160,567	\$1,163,361	\$1,863,361
Total 40999 END BAL SUR(DEF)	\$735,315	\$891,332	\$0	\$0	1,160,567	\$1,163,361	\$1,863,361
43306 OLD TOWN STAIRS							
Capital	\$173	\$0	\$0	\$0	0	\$284,253	\$0
Total 43306 OLD TOWN STAIRS	\$173	\$0	\$0	\$0	0	\$284,253	\$0
43586 CITY-WIDE SIGNS PHASE 1							
Capital	\$0	\$0	\$0	\$0	0	\$20,000	\$0
Total 43586 CITY-WIDE SIGNS PHASE 1	\$0	\$0	\$0	\$0	0	\$20,000	\$0
43814 MAIN STREET BOLLARDS PHASE I							
Capital	\$0	\$0	\$0	\$0	0	\$11,718	\$0
Total 43814 MAIN STREET BOLLARDS PHASE I	\$0	\$0	\$0	\$0	0	\$11,718	\$0
43815 PAVEMENT MANAGEMENT IMPLEMENTATION							
Capital	\$0	\$0	\$0	\$0	0	\$52,000	\$0
Total 43815 PAVEMENT MANAGEMENT IMPLEMENTATION	\$0	\$0	\$0	\$0	0	\$52,000	\$0
43848 OLD TOWN ACCESS & CIRCULATION PLAN							
Capital	\$0	\$0	\$0	\$0	30,000	\$60,000	\$0
Total 43848 OLD TOWN ACCESS & CIRCULATION PLAN	\$0	\$0	\$0	\$0	30,000	\$60,000	\$0
TOTAL	\$1,540,494	\$1,938,109	\$0	\$0	1,190,567	\$1,591,332	\$1,863,361

# **BUILDING AUTHORITY - Budget Summary**

**Revenue Summary** 

						Adjusted FY 2022	
Revenues							
Misc. Revenues	\$8,275	\$2,123	\$0	\$0	0	\$0	\$0
Total Revenues	\$8,275	\$2,123	\$0	\$0	0	\$0	\$0
Other							
Beginning Balance	\$440,916	\$449,191	\$451,314	\$451,314	449,191	\$451,314	\$451,314
Total Other	\$440,916	\$449,191	\$451,314	\$451,314	449,191	\$451,314	\$451,314
TOTAL	\$449,191	\$451,314	\$451,314	\$451,314	449,191	\$451,314	\$451,314

# 035 BUILDING AUTHORITY

**Expense Summary** 

						Adjusted FY 2022	_
Other							
Ending Balance	\$449,191	\$451,314	\$0	\$0	449,191	\$451,314	\$451,314
Total Other	\$449,191	\$451,314	\$0	\$0	449,191	\$451,314	\$451,314
TOTAL	\$449,191	\$451,314	\$0	\$0	449,191	\$451,314	\$451,314

## 035 BUILDING AUTHORITY

itevenue by Type							
Revenue By Type		Actuals		YTD	Original	Adjusted	Budget
	FY 2020	FY 2021	FY 2022	FY 2022	FY 2022	FY 2022	FY 2023
Misc. Revenues							
035-36111 INTEREST EARNINGS	\$8,275	\$2,123	\$0	\$0	0	\$0	\$0
Total Misc. Revenues	\$8,275	\$2,123	\$0	\$0	0	\$0	\$0
Beginning Balance							
035-39990 BEGINNING BALANCE	\$440,916	\$449,191	\$451,314	\$451,314	449,191	\$451,314	\$451,314
Total Beginning Balance	\$440,916	\$449,191	\$451,314	\$451,314	449,191	\$451,314	\$451,314
TOTAL	\$449,191	\$451,314	\$451,314	\$451,314	449,191	\$451,314	\$451,314

**Expenditures by Department & Type** 

			, .				
	Actuals	Actuals	Actuals	YTD	Original	Adjusted B	udget
	FY 2020	FY 2021	FY 2022	FY 2022	FY 2022	FY 2022 FY	Y 2023
40999 END BAL SUR(DEF)							
Ending Balance	\$449,191	\$451,314	\$0	\$0	449,191	\$451,314\$4	51,314
Total 40999 END BAL SUR(DEF)	\$449,191	\$451,314	\$0	\$0	449,191	\$451,314\$4	151,314
TOTAL	\$449,191	\$451,314	\$0	\$0	449,191	\$451,314\$4	151,314

# **EQUIPMENT REPLACEMENT CIP - Budget Summary**

### 038 EQUIPMENT REPLACEMENT CIP

#### **Revenue Summary**

			Actuals	YTD	Original	Adjusted	Budget
	FY 2020	FY 2021	FY 2022	FY 2022	FY 2022	FY 2022	FY 2023
Revenues							
Misc. Revenues	\$179,548	\$31,635	\$C	\$0	0	\$0	\$0
Interfund Transactions (CIP/Debt)	\$1,285,600	\$1,460,138	\$1,453,463	\$1,453,463	1,585,600	\$1,585,600	\$1,585,600
Total Revenues	\$1,465,148	\$1,491,773	\$1,453,463	\$1,453,463	1,585,600	\$1,585,600	\$1,585,600
Other							
Beginning Balance	\$1,912,090	\$1,431,240	\$2,666,494	\$2,666,494	313,515	\$2,666,494	\$330,150
Total Other	\$1,912,090	\$1,431,240	\$2,666,494	\$2,666,494	313,515	\$2,666,494	\$330,150
TOTAL	\$3,377,238	\$2,923,013	\$4,119,957	\$4,119,957	1,899,115	\$4,252,094	\$1,915,750

## 038 EQUIPMENT REPLACEMENT CIP

### **Expense Summary**

	Actuals FY 2020	Actuals FY 2021	Actuals FY 2022		Original FY 2022	Adjusted FY 2022	Budget FY 2023
Depts							
Capital	\$1,945,998	\$256,519	\$1,611,354	\$1,611,354	1,585,600	\$3,921,944	\$1,851,062
Total Depts	\$1,945,998	\$256,519	\$1,611,354	\$1,611,354	1,585,600	\$3,921,944	\$1,851,062
Other							
Ending Balance	\$1,431,240	\$2,666,494	\$0	\$0	313,515	\$330,150	\$64,688
Total Other	\$1,431,240	\$2,666,494	\$0	\$0	313,515	\$330,150	\$64,688
TOTAL	\$3,377,238	\$2,923,013	\$1,611,354	\$1,611,354	1,899,115	\$4,252,094	\$1,915,750

## 038 EQUIPMENT REPLACEMENT CIP

#### **Revenue by Type**

1101011110 107 1770							
Revenue By Type			Actuals	YTD	Original	Adjusted	Budget
	FY 2020	FY 2021	FY 2022	FY 2022	FY 2022	FY 2022	FY 2023
Misc. Revenues							
038-36310 SALE OF ASSETS	\$179,548	\$31,635	\$0	\$0	0	\$0	\$0
Total Misc. Revenues	\$179,548	\$31,635	\$0	\$0	0	\$0	\$0
Interfund Transactions (CIP/Debt)							
038-38210 TRANS FR GEN FUND-EQUIP REPLAC	\$1,285,600	\$1,460,138	\$1,453,463	\$1,453,463	1,585,600	\$1,585,600	\$1,585,600
Total Interfund Transactions (CIP/Debt)	\$1,285,600	\$1,460,138	\$1,453,463	\$1,453,463	1,585,600	\$1,585,600	\$1,585,600
Beginning Balance							
038-39990 BEGINNING BALANCE	\$1,912,090	\$1,431,240	\$2,666,494	\$2,666,494	313,515	\$2,666,494	\$330,150
Total Beginning Balance	\$1,912,090	\$1,431,240	\$2,666,494	\$2,666,494	313,515	\$2,666,494	\$330,150
TOTAL	\$3,377,238	\$2,923,013	\$4,119,957	\$4,119,957	1,899,115	\$4,252,094	\$1,915,750

# 038 EQUIPMENT REPLACEMENT CIP

_						
Actuals	Actuals	Actuals	YTD	Original	Adjusted	Budget
FY 2020	FY 2021	FY 2022	FY 2022	FY 2022	FY 2022	FY 2023
\$1,431,240	\$2,666,494	\$0	\$0	313,515	\$330,150	\$64,688
\$1,431,240	\$2,666,494	\$0	\$0	313,515	\$330,150	\$64,688
\$1,389,504	\$147,325	\$968,519	\$968,519	1,250,000	\$3,144,309	\$1,350,000
\$1,389,504	\$147,325	\$968,519	\$968,519	1,250,000	\$3,144,309	\$1,350,000
\$477,047	\$97,574	\$638,706	\$638,706	320,600	\$724,577	\$471,062
\$477,047	\$97,574	\$638,706	\$638,706	320,600	\$724,577	\$471,062
\$79,447	\$11,620	\$4,130	\$4,130	15,000	\$38,058	\$15,000
\$79,447	\$11,620	\$4,130	\$4,130	15,000	\$38,058	\$15,000
\$0	\$0	\$0	\$0	0	\$15,000	\$15,000
D \$0	\$0	\$0	\$0	0	\$15,000	\$15,000
	\$1,431,240 \$1,431,240 \$1,389,504 \$1,389,504 \$477,047 \$477,047 \$79,447 \$79,447	\$1,431,240 \$2,666,494 \$1,431,240 \$2,666,494 \$1,389,504 \$147,325 \$1,389,504 \$147,325 \$477,047 \$97,574 \$477,047 \$97,574 \$79,447 \$11,620 \$79,447 \$11,620	\$1,431,240 \$2,666,494 \$0 \$1,431,240 \$2,666,494 \$0 \$1,431,240 \$2,666,494 \$0 \$1,389,504 \$147,325 \$968,519 \$1,389,504 \$147,325 \$968,519 \$477,047 \$97,574 \$638,706 \$477,047 \$97,574 \$638,706 \$79,447 \$11,620 \$4,130 \$79,447 \$11,620 \$4,130	\$1,431,240 \$2,666,494 \$0 \$0 \$1,431,240 \$2,666,494 \$0 \$0 \$1,431,240 \$2,666,494 \$0 \$0 \$1,389,504 \$147,325 \$968,519 \$968,519 \$1,389,504 \$147,325 \$968,519 \$968,519 \$477,047 \$97,574 \$638,706 \$638,706 \$477,047 \$97,574 \$638,706 \$638,706 \$477,047 \$11,620 \$4,130 \$4,130 \$79,447 \$11,620 \$4,130 \$4,130 \$79,447 \$11,620 \$4,130 \$4,130	FY 2020         FY 2021         FY 2022         FY 2022         FY 2022         FY 2022           \$1,431,240 \$2,666,494         \$0         \$0         \$133,515           \$1,389,504         \$147,325         \$968,519         \$968,519 1,250,000           \$1,389,504         \$147,325         \$968,519         \$968,519 1,250,000           \$477,047         \$97,574         \$638,706         \$638,706         320,600           \$477,047         \$97,574         \$638,706         \$638,706         320,600           \$79,447         \$11,620         \$4,130         \$4,130         15,000           \$79,447         \$11,620         \$4,130         \$4,130         15,000           \$0         \$0         \$0         \$0         0	FY 2020         FY 2021         FY 2022         FY 2022 <t< td=""></t<>

	Actuals	Actuals	Actuals	YTD	Original	Adjusted	Budget
	FY 2020	FY 2021	FY 2022	FY 2022	FY 2022	FY 2022	FY 2023
TOTAL	\$3,377,238	\$2,923,013	\$1,611,354	\$1,611,354	1,899,115	\$4,252,094	\$1,915,750

# **WATER FUND - Budget Summary**

#### 051 WATER FUND

**Revenue Summary** 

Revenue Summary							
	Actuals		Actuals	YTD	Original	Adjusted	Budget
	FY 2020	FY 2021	FY 2022	FY 2022	FY 2022	FY 2022	FY 2023
Revenues							
Planning Building & Engineering Fees	\$1,777,154	\$1,569,883	\$1,069,672	\$1,069,672	1,183,938	\$1,183,938	\$1,219,456
Federal Revenue	\$0	\$0	\$0	\$0	456,274	\$456,274	\$469,962
Water Charges for Services	\$18,506,793	\$21,116,912	\$17,065,344	\$17,065,344	19,819,145	\$19,819,145	\$20,392,268
Misc. Revenues	\$337,078	\$274,762	\$124,246	\$124,246	203,002	\$203,002	\$209,092
Special Revenues & Resources	\$0	\$2,144,477	\$0	\$0	0	\$0	\$0
Bond Proceeds	\$0	\$0	\$0	\$0	31,190,000	\$76,190,000	\$37,589,496
Total Revenues	\$20,621,025	\$25,106,033	\$18,259,262	\$18,259,262	52,852,359	\$97,852,359	\$59,880,274
Other							
Beginning Balance	\$8,601,446	\$11,194,924	\$11,227,874	\$11,227,874	861,624	\$11,227,874	\$2,977,357
Total Other	\$8,601,446	\$11,194,924	\$11,227,874	\$11,227,874	861,624	\$11,227,874	\$2,977,357
TOTAL	\$29,222,471	\$36,300,957	\$29,487,136	\$29,487,136	53,713,983	\$109,080,233	\$62,857,631

#### 051 WATER FUND

### **Expense Summary**

	Actuals FY 2020	Actuals FY 2021	Actuals FY 2022	YTD FY 2022	Original FY 2022	Adjusted FY 2022	Budget FY 2023
Depts							
Personnel	\$3,204,546	\$2,837,432	\$2,873,881	\$2,873,881	3,709,472	\$3,760,132	\$4,471,634
Mat, Suppls, Services	\$7,425,346	\$7,230,911	\$3,590,451	\$3,590,451	4,109,243	\$4,109,243	\$5,079,362
Capital	\$3,905,707	\$10,810,108	\$27,410,568	\$27,410,568	37,422,575	\$90,848,651	\$31,600,962
Debt Service	\$1,730,446	\$2,417,548	\$4,314,212	\$4,314,212	5,577,420	\$5,577,420	\$5,577,420
Total Depts	\$16,266,044	\$23,295,998	\$38,189,113	\$38,189,113	50,818,710	\$104,295,447	\$46,729,378
Other							
Interfund Transfer	\$1,761,502	\$1,777,085	\$1,001,396	\$1,001,396	1,807,429	\$1,807,429	\$1,834,448
Ending Balance	\$11,194,924	\$11,227,874	\$0	\$0	1,087,844	\$2,977,357	\$14,293,804

		Actuals FY 2021				Adjusted FY 2022	Budget FY 2023
Total Other	\$12,956,426	\$13,004,959	\$1,001,396	\$1,001,396	2,895,273	\$4,784,786	\$16,128,252
TOTAL	\$29,222,470	\$36,300,957	\$39,190,509	\$39,190,509	53,713,983	\$109,080,233	\$62,857,631

## 051 WATER FUND

Revenue by Type							
Revenue By Type	Actuals FY 2020	Actuals FY 2021	Actuals FY 2022	YTD FY 2022	Original FY 2022	Adjusted FY 2022	Budget FY 2023
Planning Building & Engineering Fees							
051-32363 WATER IMPACT FEES	\$1,777,154	\$1,569,883	\$1,069,672	\$1,069,672	1,183,938	\$1,183,938	\$1,219,456
Total Planning Building & Engineering Fees	\$1,777,154	\$1,569,883	\$1,069,672	\$1,069,672	1,183,938	\$1,183,938	\$1,219,456
Federal Revenue							
051-33110 FEDERAL GRANTS	\$0	\$0	\$0	\$0	456,274	\$456,274	\$469,962
Total Federal Revenue	\$0	\$0	\$0	\$0	456,274	\$456,274	\$469,962
Water Charges for Services							
051-34111 WATER SERVICE FEES	\$17,713,704	\$20,285,069	\$16,247,906	\$16,247,906	19,044,152	\$19,044,152	\$19,615,476
051-34112 LATE FEES WATER BIL	\$10,802	\$14,158	\$6,568	\$6,568	3,215	\$3,215	\$3,311
051-34113 WATER METER RENTAL	\$0	\$0	\$0	\$0	25	\$25	\$26
051-34114 REGIONAL WATER SERVICE FEES	\$0	\$0	\$568,303	\$568,303	0	\$0	\$0
051-34115 WATER SERVICE FEES - SNOWMAKING	\$0	\$0	\$138,470	\$138,470	0	\$0	\$0
051-34121 SALE OF METERS	\$64,690	\$98,978	\$101,285	\$101,285	53,776	\$53,776	\$55,389
051-34123 RECONNECTION FEES	\$2,578	\$3,707	\$2,812	\$2,812	2,977	\$2,977	\$3,066
051-34125 WATER GENERAL FUND	\$715,000	\$715,000	\$0	\$0	715,000	\$715,000	\$715,000
051-34150 PCMC INTERNAL WATER BILLING REVENUE	\$19	\$0	\$0	\$0	0	\$0	\$0
Total Water Charges for Services	\$18,506,793	\$21,116,912	\$17,065,344	\$17,065,344	19,819,145	\$19,819,145	\$20,392,268
Misc. Revenues							
051-36111 INTEREST EARNINGS	\$15,750	\$55,707	\$0	\$0	12,076	\$12,076	\$12,438
051-36112 INT EARN SPEC ACCTS	\$124,105	\$212,085	\$121,923	\$121,923	69,666	\$69,666	\$71,756
051-36310 SALE OF ASSETS	\$5,452	\$6,650	\$0	\$0	6,172	\$6,172	\$6,357
051-36911 OTHER MISCELLANEOUS	\$31,640	\$320	\$2,324	\$2,324	40,385	\$40,385	\$41,597
051-36915 BUILD AMERICA BOND SUBSIDY	\$160,132	\$0	\$0	\$0	74,703	\$74,703	\$76,944
Total Misc. Revenues	\$337,078	\$274,762	\$124,246	\$124,246	203,002	\$203,002	\$209,092
Special Revenues & Resources							
051-39110 DONATIONS	\$0	\$2,144,477	\$0	\$0	0	\$0	\$0
Total Special Revenues & Resources	\$0	\$2,144,477	\$0	\$0	0	\$0	\$0
Bond Proceeds							
051-39220 BOND PROCEEDS	\$0	\$0	\$0	\$0	31,190,000	\$76,190,000	\$37,589,496

Revenue By Type	Actuals FY 202		Actuals FY 2021	Actuals FY 2022		YTD FY 2022	Original FY 2022	Adjusted FY 2022	Budget FY 2023
Total Bond Proceeds		\$0	\$0	:	\$0	\$0	31,190,000	\$76,190,000	\$37,589,496
Beginning Balance									
051-39990 BEGINNING BALANCE	\$8,601,4	146	\$11,194,924	\$11,227,8	74	\$11,227,874	861,624	\$11,227,874	\$2,977,357
Total Beginning Balance	\$8,601,4	146	\$11,194,924	\$11,227,8	74	\$11,227,874	861,624	\$11,227,874	\$2,977,357
TOTAL	\$29,222,4	471	\$36,300,957	\$29,487,13	37	\$29,487,137	53,713,983	\$109,080,233	\$62,857,631

# **WATER FUND - Budget Summary**

#### 051 WATER FUND

#### **Revenue Summary**

Revenue Summary							
	Actuals		Actuals	YTD	Original	Adjusted	Budget
	FY 2020	FY 2021	FY 2022	FY 2022	FY 2022	FY 2022	FY 2023
Revenues							
Planning Building & Engineering Fees	\$1,777,154	\$1,569,883	\$1,069,672	\$1,069,672	1,183,938	\$1,183,938	\$1,219,456
Federal Revenue	\$0	\$0	\$0	\$0	456,274	\$456,274	\$469,962
Water Charges for Services	\$18,506,793	\$21,116,912	\$17,065,344	\$17,065,344	19,819,145	\$19,819,145	\$20,392,268
Misc. Revenues	\$337,078	\$274,762	\$124,246	\$124,246	203,002	\$203,002	\$209,092
Special Revenues & Resources	\$0	\$2,144,477	\$0	\$0	0	\$0	\$0
Bond Proceeds	\$0	\$0	\$0	\$0	31,190,000	\$76,190,000	\$37,589,496
Total Revenues	\$20,621,025	\$25,106,033	\$18,259,262	\$18,259,262	52,852,359	\$97,852,359	\$59,880,274
Other							
Beginning Balance	\$8,601,446	\$11,194,924	\$11,227,874	\$11,227,874	861,624	\$11,227,874	\$2,977,357
Total Other	\$8,601,446	\$11,194,924	\$11,227,874	\$11,227,874	861,624	\$11,227,874	\$2,977,357
TOTAL	\$29,222,471	\$36,300,957	\$29,487,136	\$29,487,136	53,713,983	\$109,080,233	\$62,857,631

#### 051 WATER FUND

#### **Expense Summary**

	A atuala	A atuala	A atuala	VTD	Ovininal	Λ al:at a al	D al a. a.t
		Actuals		YTD	Original	Adjusted	Budget
	FY 2020	FY 2021	FY 2022	FY 2022	FY 2022	FY 2022	FY 2023
Depts							
Personnel	\$3,204,546	\$2,837,432	\$2,873,881	\$2,873,881	3,709,472	\$3,760,132	\$4,471,634
Mat, Suppls, Services	\$7,425,346	\$7,230,911	\$3,590,451	\$3,590,451	4,109,243	\$4,109,243	\$5,079,362
Capital	\$3,905,707	\$10,810,108	\$27,410,568	\$27,410,568	37,422,575	\$90,848,651	\$31,600,962
Debt Service	\$1,730,446	\$2,417,548	\$4,314,212	\$4,314,212	5,577,420	\$5,577,420	\$5,577,420

	Actuals FY 2020	Actuals FY 2021	Actuals FY 2022	YTD FY 2022	Original FY 2022	Adjusted FY 2022	Budget FY 2023
Total Depts						\$104,295,447	
Other							
Interfund Transfer	\$1,761,502	\$1,777,085	\$1,001,396	\$1,001,396	1,807,429	\$1,807,429	\$1,834,448
Ending Balance	\$11,194,924	\$11,227,874	\$0	\$0	1,087,844	\$2,977,357	\$14,293,804
Total Other	\$12,956,426	\$13,004,959	\$1,001,396	\$1,001,396	2,895,273	\$4,784,786	\$16,128,252
TOTAL	\$29,222,470	\$36,300,957	\$39,190,509	\$39,190,509	53,713,983	\$109,080,233	\$62,857,631

#### 051 WATER FUND

Expenditures by Department & Type							
	Actuals	Actuals	Actuals	YTD	Original	Adjusted	Budget
	FY 2020	FY 2021	FY 2022	FY 2022	FY 2022	FY 2022	FY 2023
40451 WATER OPERATIONS							
Personnel	\$3,096,304	\$3,026,512	\$2,846,693	\$2,846,693	3,709,472	\$3,760,132	\$4,471,634
Mat, Suppls, Services	\$3,884,950	\$4,034,006	\$3,590,451	\$3,590,451	4,109,243	\$4,109,243	\$5,079,362
Capital	\$7,449	\$11,742	\$27,378	\$27,378	38,000	\$38,000	\$276,000
Interfund Transfer	\$1,600,405	\$1,604,405	\$877,404	\$877,404	1,672,170	\$1,672,170	\$1,672,170
Total 40451 WATER OPERATIONS	\$8,589,108	\$8,676,665	\$7,341,926	\$7,341,926	9,528,885	\$9,579,545	\$11,499,166
40452 WATER INSURANCE							
Interfund Transfer	\$161,097	\$172,680	\$123,992	\$123,992	135,259	\$135,259	\$162,278
Total 40452 WATER INSURANCE	\$161,097	\$172,680	\$123,992	\$123,992	135,259	\$135,259	\$162,278
40484 DEPRECIATION							
Mat, Suppls, Services	\$3,540,396	\$3,196,905	\$0	\$0	0	\$0	\$0
Total 40484 DEPRECIATION	\$3,540,396	\$3,196,905	\$0	\$0	0	\$0	\$0
40575 PENSION EXPENSE GASB 68							
Personnel	\$51,856	\$-233,124	\$0	\$0	0	\$0	
Total 40575 PENSION EXPENSE GASB 68	\$51,856	\$-233,124	\$0	\$0	0	\$0	\$0
40740 2009A WATER BONDS-DEQ							
Debt Service	\$2,500	\$2,500	\$127,500	\$127,500	127,500	\$127,500	\$127,500
Total 40740 2009A WATER BONDS-DEQ	\$2,500	\$2,500	\$127,500	\$127,500	127,500	\$127,500	\$127,500
40741 2009B WATER REV & REFUNDING BONDS							
Debt Service	\$250	\$0	\$0	\$0	0	\$0	
Total 40741 2009B WATER REV & REFUNDING BONDS	\$250	\$0	\$0	\$0	0	\$0	\$0
40742 2009C WATER REVENUE BONDS							
Debt Service	\$490,859	\$0	\$0	\$0	0	\$0	
Total 40742 2009C WATER REVENUE BONDS	\$490,859	\$0	\$0	\$0	0	\$0	\$0
40743 2010 WATER REVENUE BONDS							

	A structs	A atuala	A -t l -	VTD	ا مان من ما	^ al:ata al	D al a. a.t
	Actuals	Actuals	Actuals	YTD	Original	Adjusted	Budget
	FY 2020	FY 2021	FY 2022	FY 2022	FY 2022	FY 2022	FY 2023
Debt Service	\$153,090		\$0	\$0	0	\$0	· ·
Total 40743 2010 WATER REVENUE BONDS	\$153,090	\$0	\$0	\$0	0	\$0	\$0
40744 2012 WATER BONDS		1 = 2 = 2 = 2		1.0		10.00.000	1000 000
Debt Service	\$59,338		\$18,515	\$18,515	363,650	\$363,650	\$363,650
Total 40744 2012 WATER BONDS	\$59,338	\$50,997	\$18,515	\$18,515	363,650	\$363,650	\$363,650
40745 2012B WATER REVENUE BONDS							
Debt Service	\$118,318		\$56,976	\$56,976	126,813	\$126,813	\$126,813
Total 40745 2012B WATER REVENUE BONDS	\$118,318	\$118,389	\$56,976	\$56,976	126,813	\$126,813	\$126,813
40746 2013A WATER BONDS							
Debt Service	\$31,478			\$258,925		\$270,250	
Total 40746 2013A WATER BONDS	\$31,478	\$26,795	\$258,925	\$258,925	270,250	\$270,250	\$270,250
40748 2014 WATER REVENUE BONDS							
Debt Service	\$117,393		\$61,672	\$61,672	136,238	\$136,238	\$136,238
Total 40748 2014 WATER REVENUE BONDS	\$117,393	\$117,464	\$61,672	\$61,672	136,238	\$136,238	\$136,238
40750 2020 WATER REVENUE BONDS							
Debt Service	\$685,613	\$1,959,492	\$3,261,397	\$3,261,397	4,552,969	\$4,552,969	\$4,552,969
Total 40750 2020 WATER REVENUE BONDS	\$685,613	\$1,959,492	\$3,261,397	\$3,261,397	4,552,969	\$4,552,969	\$4,552,969
40755 2021 WATER REVENUE BONDS							
Debt Service	\$0	\$0	\$557,268	\$557,268	0	\$0	\$0
Total 40755 2021 WATER REVENUE BONDS	\$0	\$0	\$557,268	\$557,268	0	\$0	\$0
40820 CONTRACTS PAYABLE							
Debt Service	\$29,345	\$57,386	\$-28,041	\$-28,041	0	\$0	\$0
Total 40820 CONTRACTS PAYABLE	\$29,345	\$57,386	\$-28,041	\$-28,041	0	\$0	\$0
40825 RIGHT TO USE ASSET							
Debt Service	\$42,262	\$84,525	\$0	\$0	0	\$0	\$0
Total 40825 RIGHT TO USE ASSET	\$42,262	\$84,525	\$0	\$0	0	\$0	\$0
40900 CAPITAL ASSET-PERIOD 13 ADJUSTMENT							
Capital	\$-23,238,930	\$-41,546,785	\$0	\$0	0	\$0	\$0
Total 40900 CAPITAL ASSET-PERIOD 13 ADJUSTMENT	\$-23,238,930	\$-41,546,785	\$0	\$0	0	\$0	\$0
40999 END BAL SUR(DEF)			·				
Ending Balance	\$11,194,924	\$11,227,874	\$0	\$0	1,087,844	\$2,977,357	\$14,293,804
Total 40999 END BAL SUR(DEF)		\$11,227,874	\$0		1,087,844		\$14,293,804
43312 TUNNEL IMPROVEMENTS			·				
Personnel	\$294	\$603	\$0	\$0	0	\$0	\$0
Capital	\$305,508	\$3,815,094			274,750	\$3,024,718	\$2,781,619
Total 43312 TUNNEL IMPROVEMENTS	\$305,802		\$837,757	\$837,757	274,750		\$2,781,619
43317 WATER EQUIPMENT	,,	, , , , , , ,				, , , ,	, , ,
Capital	\$0	\$92,699	\$67,062	\$67,062	80,000	\$157,647	\$200,000
Total 43317 WATER EQUIPMENT	\$0		\$67,062	\$67,062	80,000	\$157,647	
	70	1 = 1 = 3	, ,	, , - 3-	,	1 2. /2	,,

	Actuals FY 2020	Actuals FY 2021	Actuals FY 2022	YTD FY 2022	Original FY 2022	Adjusted FY 2022	Budget FY 2023
43340 MOTOR CHANGE OUT & REBUILD							
Capital	\$42,424	\$0	\$0	\$0	0	\$0	\$0
Total 43340 MOTOR CHANGE OUT & REBUILD	\$42,424	\$0	\$0	\$0	0	\$0	\$0
43417 OTIS WATER PIPELINE REPLACEMENT		,	1 -				1.5
Capital	\$50,796	\$0	\$0	\$0	0	\$0	\$0
Total 43417 OTIS WATER PIPELINE REPLACEMENT	\$50,796	\$0	\$0	\$0	0	\$0	\$0
43428 WATER DEPT INFRASTRUCTURE IMPROVEMENTS		·				·	
Personnel	\$56,091	\$43,440	\$27,188	\$27,188	0	\$0	\$0
Capital	\$782,328	\$171,827	\$542,677		2,395,250	\$2,812,739	\$3,454,863
Total 43428 WATER DEPT INFRASTRUCTURE IMPROVEMENTS	\$838,419	\$215,267	\$569,865		2,395,250		\$3,454,863
43513 ROCKPORT WATER, PIPELINE AND STORAGE		. ,	. ,		, ,		, , ,
Capital	\$1,271,787	\$4,516,081	\$991,973	\$991,973	1,458,700	\$4,250,672	\$1,274,570
Total 43513 ROCKPORT WATER, PIPELINE AND STORAGE	\$1,271,787	\$4,516,081	\$991,973		1,458,700		\$1,274,570
43571 QUINNS WATER TREATMENT PLANT							
Capital	\$186,378	\$-186,378	\$0	\$0	0	\$305,185	\$0
Total 43571 QUINNS WATER TREATMENT PLANT	\$186,378	\$-186,378	\$0	\$0	0	\$305,185	\$0
43612 SMART IRRIGATION CONTROLLERS							
Capital	\$0	\$0	\$0	\$0	0	\$4,353	\$0
Total 43612 SMART IRRIGATION CONTROLLERS	\$0	\$0	\$0	\$0	0	\$4,353	\$0
43613 WATER QUALITY STUDY							
Capital	\$86,076	\$0	\$315,628	\$315,628	350,000	\$415,628	\$350,000
Total 43613 WATER QUALITY STUDY	\$86,076	\$0	\$315,628	\$315,628	350,000	\$415,628	\$350,000
43614 ROCKPORT CAPITAL FACILITIES REPL							
Capital	\$125,828	\$54,866	\$17,676	\$17,676	0	\$0	\$0
Total 43614 ROCKPORT CAPITAL FACILITIES REPL	\$125,828	\$54,866	\$17,676	\$17,676	0	\$0	\$0
43640 EMPIRE TANK REPLACEMENT							
Capital	\$49,872	\$50,853	\$0	\$0	0	\$1,807,165	\$0
Total 43640 EMPIRE TANK REPLACEMENT	\$49,872	\$50,853	\$0	\$0	0	\$1,807,165	\$0
43641 QUINN'S WATER TREATMENT PLAN ASSET RPLC							
Capital	\$214,491	\$39,303	\$199,909	\$199,909	220,500	\$911,924	\$231,525
Total 43641 QUINN'S WATER TREATMENT PLAN ASSET RPLC	\$214,491	\$39,303	\$199,909	\$199,909	220,500	\$911,924	\$231,525
43651 FLEET MGMT SOFTWARE							
Capital	\$0	\$0	\$0	\$0	0	\$17,307	\$0
Total 43651 FLEET MGMT SOFTWARE	\$0	\$0	\$0	\$0	0	\$17,307	\$0
43672 SPIRO/JUDGE PRE-TREATMENT							
Capital	\$0	\$0	\$0	\$0	0	\$2,500	\$0
Total 43672 SPIRO/JUDGE PRE-TREATMENT	\$0	\$0	\$0	\$0	0	\$2,500	\$0
43684 EQUIP REPLACEMENT - COMPUTER							
Capital	\$14,971	\$20,665	\$12,711	\$12,711	21,232	\$75,153	\$138,232

			A	VTD	0 : 1	A 1' . 1	
	Actuals	Actuals	Actuals	YTD	Original	Adjusted	Budget
	FY 2020	FY 2021	FY 2022	FY 2022	FY 2022	FY 2022	FY 2023
Total 43684 EQUIP REPLACEMENT - COMPUTER	\$14,971	\$20,665	\$12,711	\$12,711	21,232	\$75,153	\$138,232
43688 REGIONAL INTERCONNECT							
Capital	\$-172,939	\$514,075	\$0	\$0	0	\$186,244	\$0
Total 43688 REGIONAL INTERCONNECT	\$-172,939	\$514,075	\$0	\$0	0	\$186,244	\$0
43689 METER REPLACEMENT							
Capital	\$199,450	\$230,820	\$101,141	\$101,141	150,000	\$299,488	\$150,000
Total 43689 METER REPLACEMENT	\$199,450	\$230,820	\$101,141	\$101,141	150,000	\$299,488	\$150,000
43690 PARK MEADOWS WELL							
Capital	\$454	\$0	\$0	\$0	0	\$2,678,908	\$0
Total 43690 PARK MEADOWS WELL	\$454	\$0	\$0	\$0	0	\$2,678,908	\$0
43691 PRV IMPROVEMENTS FOR FIRE FLOW STORAGE A							
Capital	\$0	\$0	\$0	\$0	805,000	\$805,000	\$0
Total 43691 PRV IMPROVEMENTS FOR FIRE FLOW STORAGE A	\$0	\$0	\$0	\$0	805,000	\$805,000	\$0
43693 SCADA TELEMETRY SYSTEM REPLACEMENT							
Capital	\$0	\$0	\$0	\$0	0	\$0	\$1,000,000
Total 43693 SCADA TELEMETRY SYSTEM REPLACEMENT	\$0	\$0	\$0	\$0	0	\$0	\$1,000,000
43701 STREETS AND WATER MAINTENANCE BUILDING							
Capital	\$3,769	\$0	\$0	\$0	0	\$0	\$0
Total 43701 STREETS AND WATER MAINTENANCE BUILDING	\$3,769	\$0	\$0	\$0	0	\$0	\$0
43723 C1 QUINNS WTP TO BOOTHILL - PHASE 1							·
Capital	\$3,232,172	\$4,142,695	\$760,890	\$760,890	1,110,000	\$2,385,750	\$0
Total 43723 C1 QUINNS WTP TO BOOTHILL - PHASE 1		\$4,142,695	\$760,890	\$760,890	1,110,000	\$2,385,750	\$0
43724 REGIONALIZATION FEE							
Capital	\$0	\$0	\$200,000	\$200,000	200,000	\$400,000	\$200,000
Total 43724 REGIONALIZATION FEE	\$0	\$0	\$200,000	\$200,000	200,000	\$400,000	\$200,000
43747 MIW TREATMENT		·			,		
Capital	\$12,012,858	\$36,420,185	\$23,175,279	\$23,175,279	28,200,000	\$66,419,228	\$20,094,153
Total 43747 MIW TREATMENT		\$36,420,185					
43748 QJWTP TREATMENT UPGRADES	. , ,	, , ,				. , ,	
Capital	\$3,823,255	\$2,465,955	\$106,920	\$106,920	0	\$2,839,109	\$0
Total 43748 QJWTP TREATMENT UPGRADES		\$2,465,955	\$106,920	\$106,920	0	\$2,839,109	\$0
43749 QJWTP CAPACITY UPGRADES	40/020/200	4=//	<b>4</b> 200 <b>/</b> 020	7-00/0-0		4=/000/=00	
Capital	\$556,045	\$0	\$0	\$0	0	\$710	\$0
Total 43749 QJWTP CAPACITY UPGRADES	\$556,045	\$0	\$0	\$0	0	\$710	\$0
43750 DISTRIBUTION ZONING METERS	4556,5 .5	4~	4.0	7.		4, 20	4~
Capital	\$112,260	\$0	\$4,697	\$4,697	0	\$13,055	\$0
Total 43750 DISTRIBUTION ZONING METERS	\$112,260	\$0	\$4,697	\$4,697	0	\$13,055	\$0 \$0
43751 ENERGY PROJECTS	Ψ112,200	ΨΟ	ψ 1,037	ψ 1,037		Ψ15,555	Ψ0
Capital	\$141,416	\$72,251	\$48,870	\$48,870	200,000	\$518,944	\$200,000
Cupitui	Ψ1 11, 110	Ψ12,231	ψ 10,070	ψ 10,070	200,000	ψυτο,υττ	Ψ200,000

	Actuals	Actuals	Actuals	YTD	Original	Adjusted	Budget
	FY 2020	FY 2021	FY 2022	FY 2022	FY 2022	FY 2022	FY 2023
Total 43751 ENERGY PROJECTS	\$141,416	\$72,251	\$48,870	\$48,870	200,000	\$518,944	\$200,000
43752 QWTP ENERGY PROJECTS							
Capital	\$-36,778	\$0	\$0	\$0	0	\$0	\$0
Total 43752 QWTP ENERGY PROJECTS	\$-36,778	\$0	\$0	\$0	0	\$0	\$0
43766 GOLF BUILDING							
Capital	\$2,957,321	\$48,689	\$0	\$0	0	\$0	\$0
Total 43766 GOLF BUILDING	\$2,957,321	\$48,689	\$0	\$0	0	\$0	\$0
43794 MOBILE MANAGEMENT SERVER							
Capital	\$0	\$0	\$0	\$0	0	\$13,000	\$0
Total 43794 MOBILE MANAGEMENT SERVER	\$0	\$0	\$0	\$0	0	\$13,000	\$0
43799 WINDOWS 10 CLIENT LICENSES							
Capital	\$0	\$0	\$0	\$0	0	\$1,480	\$0
Total 43799 WINDOWS 10 CLIENT LICENSES	\$0	\$0	\$0	\$0	0	\$1,480	\$0
43805 JSSD INTERCONNECTION IMPROVEMENTS							
Capital	\$1,089,327	\$-124,530	\$0	\$0	0	\$146,686	\$0
Total 43805 JSSD INTERCONNECTION IMPROVEMENTS	\$1,089,327	\$-124,530	\$0	\$0	0	\$146,686	\$0
43822 QUEEN ESTHER DRIVE							
Capital	\$0	\$0	\$0	\$0	669,143	\$669,143	\$0
Total 43822 QUEEN ESTHER DRIVE	\$0	\$0	\$0	\$0	669,143	\$669,143	\$0
43826 WEST NECK TANK							
Capital	\$73,624	\$0	\$0	\$0	1,250,000	\$2,648,914	\$1,250,000
Total 43826 WEST NECK TANK	\$73,624	\$0	\$0	\$0	1,250,000	\$2,648,914	\$1,250,000
43827 MIW OFFSITE IMPROVEMENTS							
Capital	\$14,496	\$0	\$0	\$0	0	\$-3,000,000	\$0
Total 43827 MIW OFFSITE IMPROVEMENTS	\$14,496	\$0	\$0	\$0	0	\$-3,000,000	\$0
TOTAL	\$29,222,470	\$36,300,957	\$39,190,509	\$39,190,509	53,713,984	\$109,080,232	\$62,857,631

# **STORM WATER FUND - Budget Summary**

## 052 STORM WATER FUND

#### **Revenue Summary**

recondend out in the same							
				YTD	Original	Adjusted	Budget
	FY 2020	FY 2021	FY 2022	FY 2022	FY 2022	FY 2022	FY 2023
Revenues							

Water Charges for Services \$1,437,517\$1,480,432\$1,524,725\$1,524,7252,000,000\$2,000,000

	Actuals FY 2020	Actuals FY 2021	Actuals FY 2022		Original FY 2022	Adjusted FY 2022	Budget FY 2023
Misc. Revenues	\$21,372	\$5,930	\$0	\$0	0	\$0	\$0
Special Revenues & Resources	\$ \$0	\$403,356	\$0	\$0	0	\$0	\$0
Total Revenues	\$1,458,889	\$1,889,718	\$1,524,725	\$1,524,725	2,000,000	\$2,000,000	\$2,000,000
Other							
Beginning Balance	\$717,233	\$1,057,579	\$1,895,343	\$1,895,343	453,808	\$1,895,343	\$1,074,701
Total Other	\$717,233	\$1,057,579	\$1,895,343	\$1,895,343	453,808	\$1,895,343	\$1,074,701
TOTAL	\$2,176,122	\$2,947,297	\$3,420,068	\$3,420,068	2,453,808	\$3,895,343	\$3,074,701

## 052 STORM WATER FUND

**Expense Summary** 

	Actuals	Actuals	Actuals	YTD	Original	Adjusted	Budget
	FY 2020	FY 2021	FY 2022	FY 2022	FY 2022	FY 2022	FY 2023
Depts							
Personnel	\$662,375	\$584,096	\$599,832	\$599,832	668,062	\$668,062	\$714,043
Mat, Suppls, Services	\$326,132	\$339,383	\$92,697	\$92,697	291,444	\$291,444	\$310,376
Capital	\$2,492	\$700	\$30,440	\$30,440	1,121,500	\$1,725,688	\$371,500
Total Depts	\$990,999	\$924,178	\$722,969	\$722,969	2,081,006	\$2,685,194	\$1,395,919
Other							
Interfund Transfer	\$127,543	\$127,775	\$124,168	\$124,168	135,448	\$135,448	\$134,997
Ending Balance	\$1,057,579	\$1,895,343	\$0	\$0	237,354	\$1,074,701	\$1,543,785
Total Other	\$1,185,122	\$2,023,118	\$124,168	\$124,168	372,802	\$1,210,149	\$1,678,782
TOTAL	\$2,176,121	\$2,947,296	\$847,137	\$847,137	2,453,808	\$3,895,343	\$3,074,701

# 052 STORM WATER FUND

<u> </u>							
	Actuals	Actuals	Actuals	YTD	Original	Adjusted	Budget
	FY 2020	FY 2021	FY 2022	FY 2022	FY 2022	FY 2022	FY 2023
40455 STORM WATER OPER							
Personnel	\$837,955	\$646,693	\$599,832	\$599,832	668,062	\$668,062	\$714,043
Mat, Suppls, Services	\$168,153	\$174,463	\$92,697	\$92,697	291,444	\$291,444	\$310,376
Capital	\$0	\$0	\$0	\$0	1,500	\$1,500	\$1,500
Interfund Transfer	\$127,543	\$127,775	\$124,168	\$124,168	135,448	\$135,448	\$134,997

	Actuals	Actuals	Actuals	YTD	Original	Adjusted	Budget
	FY 2020	FY 2021	FY 2022	FY 2022	FY 2022	FY 2022	FY 2023
Total 40455 STORM WATER OPER	\$1,133,651	\$948,931	\$816,697	\$816,697	1,096,454	\$1,096,454	\$1,160,916
40484 DEPRECIATION							
Mat, Suppls, Services	\$157,979	\$164,920	\$0	\$0	0	\$0	\$0
Total 40484 DEPRECIATION	\$157,979	\$164,920	\$0	\$0	0	\$0	\$0
40575 PENSION EXPENSE GASB 68							
Personnel	\$-175,580	\$-62,597	\$0	\$0	0	\$0	\$0
Total 40575 PENSION EXPENSE GASB 68	\$-175,580	\$-62,597	\$0	\$0	0	\$0	\$0
40900 CAPITAL ASSET-PERIOD 13 ADJUSTMENT							
Capital	\$-158,516	\$-250,529	\$0	\$0	0	\$0	\$0
Total 40900 CAPITAL ASSET-PERIOD 13 ADJUSTMENT	\$-158,516	\$-250,529	\$0	\$0	0	\$0	\$0
40999 END BAL SUR(DEF)							
Ending Balance	\$1,057,579	\$1,895,343	\$0	\$0	237,354	\$1,074,701	\$1,543,785
Total 40999 END BAL SUR(DEF)	\$1,057,579	\$1,895,343	\$0	\$0	237,354	\$1,074,701	\$1,543,785
43754 PARK AVE SD							
Capital	\$0	\$0	\$0	\$0	750,000	\$750,000	\$0
Total 43754 PARK AVE SD	\$0	\$0	\$0	\$0	750,000	\$750,000	\$0
43755 VEHICLE & EQUIP REPLACEMENT							
Capital	\$0	\$0	\$0	\$0	70,000	\$210,000	\$70,000
Total 43755 VEHICLE & EQUIP REPLACEMENT	\$0	\$0	\$0	\$0	70,000	\$210,000	\$70,000
43772 STORM WATER IMPROVEMENTS							
Capital	\$158,516	\$238,146	\$30,440	\$30,440	300,000	\$737,188	\$300,000
Total 43772 STORM WATER IMPROVEMENTS	\$158,516	\$238,146	\$30,440	\$30,440	300,000	\$737,188	\$300,000
43774 EQUIPMENT REPLACEMENT - COMPUTER							
Capital	\$2,492	\$0	\$0	\$0	0	\$0	\$0
Total 43774 EQUIPMENT REPLACEMENT - COMPUTER	\$2,492	\$0	\$0	\$0	0	\$0	\$0
43795 MOBILE MANAGEMENT SERVER							
Capital	\$0	\$0	\$0	\$0	0	\$6,500	\$0
Total 43795 MOBILE MANAGEMENT SERVER	\$0	\$0	\$0	\$0	0	\$6,500	\$0
43800 WINDOWS 10 CLIENT LICENSES							
Capital	\$0	\$0	\$0	\$0	0	\$5,500	\$0
Total 43800 WINDOWS 10 CLIENT LICENSES	\$0	\$0	\$0	\$0	0	\$5,500	\$0
45410 BUS LIFT							
Capital	\$0	\$13,083	\$0	\$0	0	\$15,000	\$0
Total 45410 BUS LIFT	\$0	\$13,083	\$0	\$0	0	\$15,000	\$0
TOTAL	\$2,176,122	\$2,947,297	\$847,137	\$847,137	2,453,808	\$3,895,343	\$3,074,701

# GOLF COURSE FUND - Budget Summary

#### 055 GOLF COURSE FUND

#### **Revenue Summary**

			Actuals	YTD	Original	Adjusted	Budget
	FY 2020	FY 2021	FY 2022	FY 2022	FY 2022	FY 2022	FY 2023
Revenues							
Recreation	\$1,493,600	\$1,922,248	\$1,286,898	\$1,286,898	1,325,426	\$1,325,426	\$1,365,189
Misc. Revenues	\$46,636	\$53,812	\$12,640	\$12,640	37,824	\$37,824	\$38,959
Interfund Transactions (CIP/Debt)	\$25,000	\$25,000	\$22,913	\$22,913	25,000	\$25,000	\$25,000
Total Revenues	\$1,565,237	\$2,001,060	\$1,322,452	\$1,322,452	1,388,250	\$1,388,250	\$1,429,148
Other							
Beginning Balance	\$1,234,194	\$1,195,758	\$1,532,345	\$1,532,345	740,043	\$1,532,345	\$750,780
Total Other	\$1,234,194	\$1,195,758	\$1,532,345	\$1,532,345	740,043	\$1,532,345	\$750,780
TOTAL	\$2,799,431	\$3,196,818	\$2,854,797	\$2,854,797	2,128,293	\$2,920,595	\$2,179,928

## 055 GOLF COURSE FUND

#### **Expense Summary**

	Actuals	Actuals	Actuals	YTD	Original	Adjusted	Budget
	FY 2020	FY 2021	FY 2022	FY 2022	FY 2022	FY 2022	FY 2023
Depts							
Personnel	\$760,815	\$805,972	\$615,532	\$615,532	915,363	\$915,363	\$1,013,515
Mat, Suppls, Services	\$617,287	\$710,228	\$570,420	\$570,420	517,875	\$729,075	\$652,909
Capital	\$89,759	\$13,583	\$18,609	\$18,609	114,565	\$383,000	\$114,565
Debt Service	\$723	\$176	\$0	\$0	0	\$0	\$0
Total Depts	\$1,468,583	\$1,529,960	\$1,204,561	\$1,204,561	1,547,803	\$2,027,438	\$1,780,989
Other							
Interfund Transfer	\$135,090	\$134,513	\$130,515	\$130,515	142,377	\$142,377	\$142,492
Ending Balance	\$1,195,758	\$1,532,345	\$0	\$0	438,113	\$750,780	\$256,447
Total Other	\$1,330,848	\$1,666,858	\$130,515	\$130,515	580,490	\$893,157	\$398,939
TOTAL	\$2,799,431	\$3,196,818	\$1,335,076	\$1,335,076	2,128,293	\$2,920,595	\$2,179,928

055 GOLF COURSE FUND

Expenditures by Department & Type										
	Actuals	Actuals	Actuals	YTD	Original	Adjusted	Budget			
	FY 2020	FY 2021	FY 2022	FY 2022	FY 2022	FY 2022	FY 2023			
40484 DEPRECIATION										
Mat, Suppls, Services	\$212,864	\$214,432	\$0	\$0	0	\$0	\$0			
Total 40484 DEPRECIATION	\$212,864	\$214,432	\$0	\$0	0	\$0	\$0			
40564 GOLF MAINTENANCE										
Personnel	\$428,958	\$409,158	\$302,109	\$302,109	489,296	\$489,296	\$541,885			
Mat, Suppls, Services	\$162,985	\$170,843	\$134,694	\$134,694	194,625	\$194,625	\$290,659			
Capital	\$0	\$0	\$0	\$0	1,005	\$1,005	\$1,005			
Interfund Transfer	\$82,067	\$81,490	\$77,924	\$77,924	85,007	\$85,007	\$85,122			
Total 40564 GOLF MAINTENANCE	\$674,010	\$661,490	\$514,728	\$514,728	769,933	\$769,933	\$918,671			
40571 GOLF PRO SHOP										
Personnel	\$341,257	\$405,414	\$313,422	\$313,422	426,067	\$426,067	\$471,630			
Mat, Suppls, Services	\$241,438	\$324,954	\$435,726	\$435,726	323,250	\$534,450	\$362,250			
Capital	\$0	\$0	\$0	\$0	1,000	\$1,000	\$1,000			
Debt Service	\$723	\$176	\$0	\$0	0	\$0	\$0			
Interfund Transfer	\$53,023	\$53,023	\$52,591	\$52,591	57,370	\$57,370	\$57,370			
Total 40571 GOLF PRO SHOP	\$636,441	\$783,567	\$801,740	\$801,740	807,687	\$1,018,887	\$892,250			
40575 PENSION EXPENSE GASB 68										
Personnel	\$-9,400	\$-8,600	\$0	\$0	0	\$0	\$0			
Total 40575 PENSION EXPENSE GASB 68	\$-9,400	\$-8,600	\$0	\$0	0	\$0	\$0			
40900 CAPITAL ASSET-PERIOD 13 ADJUSTMENT										
Capital	\$-120,920	\$-37,732	\$0	\$0	0	\$0	\$0			
Total 40900 CAPITAL ASSET-PERIOD 13 ADJUSTMENT	\$-120,920	\$-37,732	\$0	\$0	0	\$0	\$0			
40999 END BAL SUR(DEF)										
Ending Balance	\$1,195,758		\$0	\$0	438,113		\$256,447			
Total 40999 END BAL SUR(DEF)	\$1,195,758	\$1,532,345	\$0	\$0	438,113	\$750,780	\$256,447			
43367 GOLF COURSE IMPROVEMENTS										
Capital	\$92,885	\$0	\$0	\$0	12,000	\$25,000	\$12,000			
Total 43367 GOLF COURSE IMPROVEMENTS	\$92,885	\$0	\$0	\$0	12,000	\$25,000	\$12,000			
43403 GOLF EQUIPMENT REPLACEMENT										
Capital	\$93,771	\$40,682	\$18,609	\$18,609	98,000	\$351,785	\$98,000			
Total 43403 GOLF EQUIPMENT REPLACEMENT	\$93,771	\$40,682	\$18,609	\$18,609	98,000	\$351,785	\$98,000			
43685 EQUIP REPLACEMENT - COMPUTER										
Capital	\$24,023	\$10,634	\$0	\$0	2,560	\$2,560	\$2,560			
Total 43685 EQUIP REPLACEMENT - COMPUTER	\$24,023	\$10,634	\$0	\$0	2,560	\$2,560	\$2,560			
43796 MOBILE MANAGEMENT SERVER										
Capital	\$0	\$0	\$0	\$0	0	\$650	\$0			

	Actuals FY 2020	Actuals FY 2021	Actuals FY 2022	YTD FY 2022	Original FY 2022	,	Budget FY 2023
Total 43796 MOBILE MANAGEMENT SERVER	\$0	\$0	\$0	\$0	0	\$650	\$0
43801 WINDOWS 10 CLIENT LICENSES							
Capital	\$0	\$0	\$0	\$0	0	\$1,000	\$0
Total 43801 WINDOWS 10 CLIENT LICENSES	\$0	\$0	\$0	\$0	0	\$1,000	\$0
TOTAL	\$2,799,431	\$3,196,818	\$1,335,077	\$1,335,077	2,128,293	\$2,920,595	\$2,179,928

### TRANSPORTATION & PARKING FUND - Budget Summary

### 057 TRANSPORTATION & PARKING

**Revenue Summary** 

itevenue Summar y							
					Original	Adjusted	Budget
	FY 2020	FY 2021	FY 2022	FY 2022	FY 2022	FY 2022	FY 2023
Not Available							
Sales Tax	\$7,560,305	\$8,448,444	\$12,179,098	\$12,179,098	8,026,719	\$13,273,968	\$12,096,227
County/SP District Revenue	\$0	\$0	\$129,427	\$129,427	0	\$0	\$0
Total Not Available	\$7,560,305	\$8,448,444	\$12,308,526	\$12,308,526	8,026,719	\$13,273,968	\$12,096,227
Revenues							
Licenses	\$947,565	\$907,785	\$907,836	\$907,836	953,297	\$953,297	\$981,896
Federal Revenue	\$5,674,532	\$11,032,958	\$5,718,423	\$5,718,423	20,099,700	\$7,099,700	\$21,713,819
State Revenue	\$0	\$70,000	\$0	\$0	0	\$0	\$0
Transit Charges for Services	\$5,286,336	\$2,455,909	\$6,183	\$6,183	2,580,819	\$4,080,819	\$83,243
Fines & Forfeitures	\$2,348	\$0	\$0	\$0	0	\$0	\$0
Misc. Revenues	\$165,301	\$193,252	\$40,266	\$40,266	287,265	\$287,265	\$287,265
Special Revenues & Resources	\$420,700	\$1,268,851	\$415,697	\$415,697	289,087	\$289,087	\$289,087
Total Revenues	\$12,496,781	\$15,928,755	\$7,088,404	\$7,088,404	24,210,168	\$12,710,168	\$23,355,310
Other							
Beginning Balance	\$13,034,167	\$11,187,402	\$18,471,244	\$18,471,244	6,035,444	\$18,471,244	\$3,028,120
Total Other	\$13,034,167	\$11,187,402	\$18,471,244	\$18,471,244	6,035,444	\$18,471,244	\$3,028,120
TOTAL	\$33,091,252	\$35,564,601	\$37,868,173	\$37,868,173	38,272,331	\$44,455,380	\$38,479,657

057 TRANSPORTATION & PARKING

#### **Expense Summary**

	Actuals FY 2020	Actuals FY 2021	Actuals FY 2022	YTD FY 2022	Original FY 2022	Adjusted FY 2022	Budget FY 2023
Depts		112021		112022		T T Z O Z Z	112023
Personnel	\$10,107,952	\$7,502,976	\$5,823,809	\$5,823,809	7,241,515	\$7,387,382	\$8,988,991
Mat, Suppls, Services	\$5,854,647	\$5,552,637	\$838,564	\$838,564	1,915,272	\$1,915,272	\$2,548,074
Capital	\$2,661,234	\$994,243	\$800,723	\$800,723	19,186,993	\$28,818,105	\$14,322,449
Total Depts	\$18,623,833	\$14,049,856	\$7,463,096	\$7,463,096	28,343,780	\$38,120,758	\$25,859,514
Other							
Interfund Transfer	\$3,280,017	\$3,043,501	\$3,030,962	\$3,030,962	3,306,502	\$3,306,502	\$3,335,016
Ending Balance	\$11,187,402	\$18,471,244	\$0	\$0	6,622,049	\$3,028,120	\$9,285,126
Total Other	\$14,467,419	\$21,514,745	\$3,030,962	\$3,030,962	9,928,551	\$6,334,622	\$12,620,142
TOTAL	\$33,091,252	\$35,564,601	\$10,494,058	\$10,494,058	38,272,331	\$44,455,380	\$38,479,657

### 057 TRANSPORTATION & PARKING

**Expenditures by Department & Type** 

expenditures by Department & Type							
	Actuals	Actuals	Actuals	YTD	Original	Adjusted	Budget
	FY 2020	FY 2021	FY 2022	FY 2022	FY 2022	FY 2022	FY 2023
40481 TRANSPORTATION OPER							
Personnel	\$9,519,409	\$7,594,709	\$5,475,439	\$5,475,439	6,925,764	\$6,934,580	\$8,423,809
Mat, Suppls, Services	\$2,239,372	\$2,092,057	\$757,968	\$757,968	1,477,800	\$1,477,800	\$2,065,417
Capital	\$135,282	\$129,117	\$132,246	\$132,246	137,737	\$137,737	\$139,961
Interfund Transfer	\$3,280,017	\$3,043,501	\$3,030,962	\$3,030,962	3,306,502	\$3,306,502	\$3,335,016
Total 40481 TRANSPORTATION OPER	\$15,174,081	\$12,859,383	\$9,396,615	\$9,396,615	11,847,803	\$11,856,619	\$13,964,203
40484 DEPRECIATION							
Mat, Suppls, Services	\$3,169,813	\$3,111,665	\$0	\$0	0	\$0	\$0
Total 40484 DEPRECIATION	\$3,169,813	\$3,111,665	\$0	\$0	0	\$0	\$0
40485 TRANSPORTATION PLANNING							
Personnel	\$483,867	\$313,302	\$313,860	\$313,860	315,751	\$452,802	\$565,183
Mat, Suppls, Services	\$445,462	\$348,915	\$80,596	\$80,596	424,572	\$424,572	\$469,572
Total 40485 TRANSPORTATION PLANNING	\$929,329	\$662,218	\$394,457	\$394,457	740,323	\$877,374	\$1,034,755
40500 PARKING							
Personnel	\$-1,118	\$0	\$0	\$0	0	\$0	\$0
Total 40500 PARKING	\$-1,118	\$0	\$0	\$0	0	\$0	\$0
40575 PENSION EXPENSE GASB 68							
Personnel	\$86,870	\$-423,362	\$0	\$0	0	\$0	\$0
Total 40575 PENSION EXPENSE GASB 68	\$86,870	\$-423,362	\$0	\$0	0	\$0	\$0
40900 CAPITAL ASSET-PERIOD 13 ADJUSTMENT							
Capital	\$-657,358	\$-937,997	\$0	\$0	0	\$0	\$0

	Actuals	Actuals	Actuals	YTD	Original	Adjusted	Budget
	FY 2020	FY 2021	FY 2022	FY 2022	FY 2022	FY 2022	FY 2023
Total 40900 CAPITAL ASSET-PERIOD 13 ADJUSTMENT	\$-657,358	\$-937,997	\$0	\$0	0	\$0	\$0
40999 END BAL SUR(DEF)							
Ending Balance	\$11,187,402		\$0			\$3,028,120	
Total 40999 END BAL SUR(DEF)	\$11,187,402	\$18,471,244	\$0	\$0	6,622,049	\$3,028,120	\$9,285,126
43304 INFORMATION SYSTEMS ENHANCE/UPGRADES							
Capital	\$35,000	\$0	\$0	\$0	0	\$110	\$0
Total 43304 INFORMATION SYSTEMS ENHANCE/UPGRADES	\$35,000	\$0	\$0	\$0	0	\$110	\$0
43316 TRANSIT COACHES							
Capital	\$27,137	\$384,495	\$7,244	\$7,244	14,212,837	\$16,837,864	\$0
Total 43316 TRANSIT COACHES	\$27,137	\$384,495	\$7,244	\$7,244	14,212,837	\$16,837,864	\$0
43339 BUS SHELTERS							
Capital	\$83,396	\$24,076	\$0	\$0	167,053	\$117,054	\$0
Total 43339 BUS SHELTERS	\$83,396	\$24,076	\$0	\$0	167,053	\$117,054	\$0
43435 FLAGSTAFF TRANSFER FEE							
Capital	\$110,761	\$0	\$7,538	\$7,538	0	\$3,958,592	\$0
Total 43435 FLAGSTAFF TRANSFER FEE	\$110,761	\$0	\$7,538	\$7,538	0	\$3,958,592	\$0
43446 TRANSIT GIS/AVL SYSTEM							
Capital	\$0	\$0	\$0	\$0	0	\$617,465	\$0
Total 43446 TRANSIT GIS/AVL SYSTEM	\$0	\$0	\$0	\$0	0	\$617,465	\$0
43466 TRANSIT EXPANSION							
Capital	\$0	\$175,528	\$0	\$0	0	\$22,507	\$0
Total 43466 TRANSIT EXPANSION	\$0	\$175,528	\$0	\$0	0	\$22,507	\$0
43506 UPGRADE OH DOOR ROLLERS							
Capital	\$0	\$0	\$0	\$0	6,000	\$39,267	\$0
Total 43506 UPGRADE OH DOOR ROLLERS	\$0	\$0	\$0	\$0	6,000	\$39,267	\$0
43575 CITY TRANSIT CONTRIBUTION TO COUNTY							
Capital	\$2,141,961	\$659,324	\$0	\$0	1,192,194	\$2,072,668	\$0
Total 43575 CITY TRANSIT CONTRIBUTION TO COUNTY	\$2,141,961	\$659,324	\$0	\$0	1,192,194	\$2,072,668	\$0
43594 SHORT RANGE TRANSIT DEVELOPMENT PLAN							
Capital	\$0	\$2,685	\$89,025	\$89,025	0	\$0	\$0
Total 43594 SHORT RANGE TRANSIT DEVELOPMENT PLAN	\$0	\$2,685	\$89,025	\$89,025	0	\$0	\$0
43623 IRONHORSE SEASONAL HOUSING	·						
Mat, Suppls, Services	\$0	\$0	\$0	\$0	12,900	\$12,900	\$13,085
Total 43623 IRONHORSE SEASONAL HOUSING	\$0	\$0	\$0	\$0	12,900	\$12,900	\$13,085
43625 IRONHORSE TRANSIT FAC ASSET MGMT	·				,	, ,	, ,
Capital	\$0	\$0	\$0	\$0	0	\$-180,000	\$0
Total 43625 IRONHORSE TRANSIT FAC ASSET MGMT	\$0	\$0	\$0	\$0		\$-180,000	\$0
43650 FLEET MANAGEMENT SOFTWARE						. ,	
Capital	\$25,260	\$13,703	\$12,452	\$12,452	0	\$250,212	\$0

	A . 1			VTD	0 : : 1	A 1' / 1	
	Actuals	Actuals	Actuals	YTD	Original	Adjusted	Budget
	FY 2020	FY 2021	FY 2022	FY 2022	FY 2022	FY 2022	FY 2023
Total 43650 FLEET MANAGEMENT SOFTWARE	\$25,260	\$13,703	\$12,452	\$12,452	0	\$250,212	\$0
43653 TRANS PLANS & STUDIES					_		
Personnel	\$55	\$0	\$0	\$0	0	\$0	\$0
Capital	\$76,156	\$40,923	\$55,530	\$55,530	0	\$417,867	\$0
Total 43653 TRANS PLANS & STUDIES	\$76,211	\$40,923	\$55,530	\$55,530	0	\$417,867	\$0
43655 TRANSIT FAC CAP RENEWAL							
Capital	\$0	\$2,770	\$57,303	\$57,303		\$2,181,467	\$230,000
Total 43655 TRANSIT FAC CAP RENEWAL	\$0	\$2,770	\$57,303	\$57,303	230,000	\$2,181,467	\$230,000
43686 EQUIP REPLACEMENT - COMPUTER							
Capital	\$19,110	\$14,739	\$5,840	\$5,840	16,172	\$64,236	\$16,172
Total 43686 EQUIP REPLACEMENT - COMPUTER	\$19,110	\$14,739	\$5,840	\$5,840	16,172	\$64,236	\$16,172
43712 TRAFFIC MANAGEMENT CAMERAS							
Capital	\$0	\$0	\$0	\$0	0	\$38,458	\$0
Total 43712 TRAFFIC MANAGEMENT CAMERAS	\$0	\$0	\$0	\$0	0	\$38,458	\$0
43721 PAID PARKING INFRASTRUCTURE FOR MAIN STR							
Capital	\$0	\$0	\$0	\$0	0	\$477,716	\$0
Total 43721 PAID PARKING INFRASTRUCTURE FOR MAIN STR	\$0	\$0	\$0	\$0	0	\$477,716	\$0
43739 TRANSIT ONBOARD SECURITY CAMERAS							
Capital	\$0	\$1,316	\$0	\$0	0	\$50,000	\$0
Total 43739 TRANSIT ONBOARD SECURITY CAMERAS	\$0	\$1,316	\$0	\$0	0	\$50,000	\$0
43746 PARK. DECK COATING IRON HORSE BUS GARAGE							
Capital	\$0	\$0	\$0	\$0	55,000	\$128,279	\$0
Total 43746 PARK. DECK COATING IRON HORSE BUS GARAGE	\$0	\$0	\$0	\$0	55,000	\$128,279	\$0
43761 KIMBALL JUNCTION TRANSIT CENTER							
Capital	\$0	\$0	\$0	\$0	0	\$482,240	\$0
Total 43761 KIMBALL JUNCTION TRANSIT CENTER	\$0	\$0	\$0	\$0	0	\$482,240	\$0
43781 SR 248/US 40 PARK AND RIDE LOT							
Personnel	\$0	\$0	\$31,682	\$31,682	0	\$0	\$0
Capital	\$46,004	\$277,358	\$140,994	\$140,994	1,800,000	\$0	\$0
Total 43781 SR 248/US 40 PARK AND RIDE LOT	\$46,004	\$277,358	\$172,676	\$172,676	1,800,000	\$0	\$0
43797 MOBILE MANAGEMENT SERVER							
Capital	\$0	\$0	\$9,312	\$9,312	0	\$9,750	\$0
Total 43797 MOBILE MANAGEMENT SERVER	\$0	\$0	\$9,312	\$9,312	0	\$9,750	\$0
43802 WINDOWS 10 CLIENT LICENSES							
Capital	\$0	\$0	\$0	\$0	0	\$5,500	\$0
Total 43802 WINDOWS 10 CLIENT LICENSES	\$0	\$0	\$0	\$0	0	\$5,500	\$0
43806 VMS SIGNS							
Capital	\$20,751	\$33,097	\$0	\$0	60,000	\$5,751	\$0
Total 43806 VMS SIGNS	\$20,751	\$33,097	\$0	\$0	60,000	\$5,751	\$0

	A -1 -1-	A -1 -1-	A at ala	VID	0:::-1	A -1' -11	D -11
	Actuals	Actuals	Actuals	YTD	Original	Adjusted	Budget
ADDED THE LANGER RUG STORS AT ERESUL MARKET AND R	FY 2020	FY 2021	FY 2022	FY 2022	FY 2022	FY 2022	FY 2023
43807 ENHANCED BUS STOPS AT FRESH MARKET AND P	1.0.0.0		100.000	100.000		14.704.000	1.0
Capital	\$6,643	\$19,131	\$83,020	\$83,020		\$1,596,088	\$0
Total 43807 ENHANCED BUS STOPS AT FRESH MARKET AND P	\$6,643	\$19,131	\$83,020	\$83,020	0	\$1,596,088	\$0
43812 ELECTRIC BUS CHARGER AT KIMBALL JUNCTION							
Capital	\$0	\$0	\$0	\$0	0	\$269,014	\$0
Total 43812 ELECTRIC BUS CHARGER AT KIMBALL JUNCTION	\$0	\$0	\$0	\$0	0	\$269,014	\$0
43813 ELECTIC BUS CHARGING STATION AT OLD TOWN							
Personnel	\$13,520	\$13,091	\$2,019	\$2,019	0	\$0	\$0
Capital	\$29,979	\$28,858	\$3,552	\$3,552	0	\$317,393	\$0
Total 43813 ELECTIC BUS CHARGING STATION AT OLD TOWN	\$43,499	\$41,948	\$5,571	\$5,571	0	\$317,393	\$0
43828 MARSAC EMPLOYEE TRANSP DEMAND MGMT & WEL							
Capital	\$31,042	\$45,499	\$22,398	\$22,398	70,000	\$74,744	\$70,000
Total 43828 MARSAC EMPLOYEE TRANSP DEMAND MGMT & WEL	\$31,042	\$45,499	\$22,398	\$22,398	70,000	\$74,744	\$70,000
43829 PHASE 2 BIKE SHARE IMPROVEMENTS							
Capital	\$140,061	\$0	\$0	\$0	60,000	\$100,061	\$0
Total 43829 PHASE 2 BIKE SHARE IMPROVEMENTS	\$140,061	\$0	\$0	\$0	60,000	\$100,061	\$0
43830 BONANZA DRIVE MULTI-MODAL AND STREET IMP							
Capital	\$0	\$0	\$0	\$0	300,000	\$300,000	\$0
Total 43830 BONANZA DRIVE MULTI-MODAL AND STREET IMP	\$0	\$0	\$0	\$0	300,000	\$300,000	\$0
43832 REMODEL FOR TRANSIT DRIVER HOUSING							
Personnel	\$5,348	\$5,236	\$808	\$808	0	\$0	\$0
Capital	\$365,139	\$62,872	\$9,829	\$9,829	0	\$-25,556	\$0
Total 43832 REMODEL FOR TRANSIT DRIVER HOUSING	\$370,487	\$68,108	\$10,637	\$10,637	0	\$-25,556	\$0
43836 GIS: GEOEVENT SERVER LICENSE							
Capital	\$0	\$0	\$0	\$0	0	\$13,000	\$0
Total 43836 GIS: GEOEVENT SERVER LICENSE	\$0	\$0	\$0	\$0	0	\$13,000	\$0
43840 OFFICE 2016 LICENSES		·	·				·
Capital	\$0	\$0	\$0	\$0	0	\$4,620	\$0
Total 43840 OFFICE 2016 LICENSES	\$0	\$0	\$0	\$0	0	\$4,620	\$0
43847 SR 248 BRT			·				·
Capital	\$0	\$0	\$88,751	\$88,751	0	\$0	\$5,348,554
Total 43847 SR 248 BRT	\$0	\$0	\$88,751	\$88,751	0		\$5,348,554
43848 OLD TOWN ACCESS & CIRCULATION PLAN	-	1 -	123,	100,			12,2
Capital	\$24,911	\$0	\$0	\$0	0	\$0	\$0
Total 43848 OLD TOWN ACCESS & CIRCULATION PLAN	\$24,911	\$0	\$0	\$0	0	\$0	\$0
43852 DEER VALLEY DR BICYCLE AND PEDESTRIAN FA	72.7021	ΨO	70	Ţ0		Ţ0	40
Capital	\$0	\$0	\$0	\$0	200,000	\$0	\$300,000
Total 43852 DEER VALLEY DR BICYCLE AND PEDESTRIAN FA	\$0 \$0	\$0 \$0	\$0	\$0 \$0	200,000	\$0	\$300,000
43853 TRAFFIC DEMAND MANAGEMENT	ΨΟ	ΨΟ	ΨΟ	ΨΟ	200,000	ΨΟ	4500,030
19999 HAWLIC DELIVITATION INTROCUENT							

	Actuals	Actuals	Actuals	YTD	Original	Adjusted	Budget
	FY 2020	FY 2021	FY 2022	FY 2022	FY 2022	FY 2022	FY 2023
Capital	\$0	\$0	\$0	\$0	0	\$-280,000	\$180,000
Total 43853 TRAFFIC DEMAND MANAGEMENT	\$0	\$0	\$0	\$0	0	\$-280,000	\$180,000
43863 SCHEDULING SOFTWARE							
Capital	\$0	\$16,750	\$45,750	\$45,750	0	\$70,000	\$0
Total 43863 SCHEDULING SOFTWARE	\$0	\$16,750	\$45,750	\$45,750	0	\$70,000	\$0
43864 ELECTRIC BUS CHARGING INFRASTRUCTURE							
Capital	\$0	\$0	\$0	\$0		\$-1,296,000	\$0
Total 43864 ELECTRIC BUS CHARGING INFRASTRUCTURE	\$0	\$0	\$0	\$0	0	\$-1,296,000	\$0
43877 ARTS AND CULTURE EXTERIOR BUS STOPS							
Capital	\$0	\$0	\$0	\$0	0	\$-330,000	\$0
Total 43877 ARTS AND CULTURE EXTERIOR BUS STOPS	\$0	\$0	\$0	\$0	0	\$-330,000	\$0
43883 REPLACE VEHICLE WASH							
Capital	\$0	\$0	\$0	\$0	0	\$175,000	\$175,000
Total 43883 REPLACE VEHICLE WASH	\$0	\$0	\$0	\$0	0	\$175,000	\$175,000
43886 LONG RANGE TRANSPORT PLAN CAPITAL PROG							
Capital	\$0	\$0	\$0	\$0	0	\$0	\$3,870,762
Total 43886 LONG RANGE TRANSPORT PLAN CAPITAL PROG	\$0	\$0	\$0	\$0	0	\$0	\$3,870,762
43888 SR-248 PARK AND RIDE SERVICE							
Capital	\$0	\$0	\$0	\$0	0	\$0	\$3,000,000
Total 43888 SR-248 PARK AND RIDE SERVICE	\$0	\$0	\$0	\$0	0	\$0	\$3,000,000
43890 OLD TOWN COMPLETE STREET IMPROVEMENTS							
Capital	\$0	\$0	\$0	\$0	0	\$0	\$300,000
Total 43890 OLD TOWN COMPLETE STREET IMPROVEMENTS	\$0	\$0	\$0	\$0	0	\$0	\$300,000
43891 ZERO EMISSIONS TRANSPORT TRANSITION PLAN							
Capital	\$0	\$0	\$0	\$0	0	\$0	\$130,000
Total 43891 ZERO EMISSIONS TRANSPORT TRANSITION PLAN	\$0	\$0	\$0	\$0	0	\$0	\$130,000
43892 EMERGENCY RESPONSE TRAILER							
Capital	\$0	\$0	\$0	\$0	0	\$0	\$100,000
Total 43892 EMERGENCY RESPONSE TRAILER	\$0	\$0	\$0	\$0	0	\$0	\$100,000
43893 EMERGING TECH IN TRANSIT	,	·	·			·	
Capital	\$0	\$0	\$0	\$0	0	\$0	\$130,000
Total 43893 EMERGING TECH IN TRANSIT	\$0	\$0	\$0	\$0	0	\$0	\$130,000
43894 PARK CITY PARKING NEEDS ASSESSMENT							. ,
Capital	\$0	\$0	\$0	\$0	0	\$0	\$120,000
Total 43894 PARK CITY PARKING NEEDS ASSESSMENT	\$0	\$0	\$0	\$0	0	\$0	\$120,000
43896 MCPOLIN & MEADOWS BUS STOP IMPROVEMENT							, ,,,,,,,
Capital	\$0	\$0	\$0	\$0	0	\$0	\$87,000
Total 43896 MCPOLIN & MEADOWS BUS STOP IMPROVEMENT	\$0	\$0	\$0	\$0	0	\$0	\$87,000
43897 TRANSPORTATION DATA REPORTING	7 -	1	1.	7.		T-	7.70

	Actuals FY 2020	Actuals FY 2021	Actuals FY 2022	YTD FY 2022	Original FY 2022	Adjusted FY 2022	Budget FY 2023
Capital	\$0	\$0	\$0	\$0	0	\$0	\$60,000
Total 43897 TRANSPORTATION DATA REPORTING	\$0	\$0	\$0	\$0	0	\$0	\$60,000
45409 ACTIVE TRANSPORTATION MASTER PLAN							
Capital	\$0	\$0	\$29,938	\$29,938	0	\$95,000	\$65,000
Total 45409 ACTIVE TRANSPORTATION MASTER PLAN	\$0	\$0	\$29,938	\$29,938	0	\$95,000	\$65,000
TOTAL	\$33,091,253	\$35,564,601	\$10,494,058	\$10,494,058	37,592,331	\$44,455,380	\$38,479,657

### FLEET SERVICES FUND - Budget Summary

### 062 FLEET SERVICES FUND

#### **Revenue Summary**

revenue bannia,							
		Actuals		YTD	Original	Adjusted	Budget
	FY 2020	FY 2021	FY 2022	FY 2022	FY 2022	FY 2022	FY 2023
Revenues							
Interfund Transactions (Admin)	)\$2,725,000	\$2,348,700	\$2,158,325	\$2,158,325	2,348,700	\$2,348,700	\$2,348,700
Total Revenues	\$2,725,000	\$2,348,700	\$2,158,325	\$2,158,325	2,348,700	\$2,348,700	\$2,348,700
Other							
Beginning Balance	\$1,210,535	\$1,138,620	\$1,376,759	\$1,376,759	638,176	\$1,376,759	\$798,782
Total Other	. , ,	. , ,	. , ,	\$1,376,759	•	\$1,376,759	
TOTAL	\$3,935,535	\$3,487,320	\$3,535,084	\$3,535,084	2,986,876	\$3,725,459	\$3,147,482

#### 062 FLEET SERVICES FUND

#### **Expense Summary**

	Actuals	Actuals	Actuals	YTD	Original	Adjusted	Budget
	FY 2020	FY 2021	FY 2022	FY 2022	FY 2022	FY 2022	FY 2023
Depts							
Personnel	\$1,016,050	\$707,950	\$786,667	\$786,667	1,018,016	\$1,073,522	\$1,138,805
Mat, Suppls, Services	\$1,781,981	\$1,402,611	\$1,517,388	\$1,517,388	1,853,155	\$1,853,155	\$1,845,050
Capital	\$-1,115	\$0	\$0	\$0	0	\$0	\$6,205
Total Depts	\$2,796,916	\$2,110,561	\$2,304,055	\$2,304,055	2,871,171	\$2,926,677	\$2,990,060
Other							
Ending Balance	\$1,138,620	\$1,376,759	\$0	\$0	115,705	\$798,782	\$157,422
Total Other	\$1,138,620	\$1,376,759	\$0	\$0	115,705	\$798,782	\$157,422
TOTAL	\$3,935,536	\$3,487,320	\$2,304,055	\$2,304,055	2,986,876	\$3,725,459	\$3,147,482

### SELF INSURANCE FUND - Budget Summary

#### 064 SELF INSURANCE FUND

#### **Revenue Summary**

	Actuals FY 2020	Actuals FY 2021	Actuals FY 2022	YTD FY 2022	Original FY 2022	Adjusted FY 2022	Budget FY 2023
Revenues							
Misc. Revenues	\$275,000	\$275,000	\$252,087	\$252,087	275,000	\$275,000	\$275,000
Interfund Transactions (Admin)	\$1,286,651	\$1,399,043	\$1,451,505	\$1,451,505	1,583,450	\$1,583,450	\$1,693,993
Total Revenues	\$1,561,651	\$1,674,043	\$1,703,592	\$1,703,592	1,858,450	\$1,858,450	\$1,968,993
Other							
Beginning Balance	\$1,348,568	\$1,431,831	\$972,015	\$972,015	522,814	\$972,015	\$1,275,137
Total Other	\$1,348,568	\$1,431,831	\$972,015	\$972,015	522,814	\$972,015	\$1,275,137
TOTAL	\$2,910,219	\$3,105,874	\$2,675,607	\$2,675,607	2,381,264	\$2,830,465	\$3,244,130

#### 064 SELF INSURANCE FUND

#### **Expense Summary**

Expense Summary										
				YTD	Original	Adjusted	Budget			
	FY 2020	FY 2021	FY 2022	FY 2022	FY 2022	FY 2022	FY 2023			
Depts										
Mat, Suppls, Services	\$1,478,388	\$2,133,859	\$1,376,536	\$1,376,536	1,446,500	\$1,555,328	\$1,555,128			
Total Depts	\$1,478,388	\$2,133,859	\$1,376,536	\$1,376,536	1,446,500	\$1,555,328	\$1,555,128			
Other										
Ending Balance	\$1,431,831	\$972,015	\$0	\$0	934,764	\$1,275,137	\$1,689,002			
Total Other	\$1,431,831	\$972,015	\$0	\$0	934,764	\$1,275,137	\$1,689,002			
TOTAL	\$2,910,219	\$3,105,874	\$1,376,536	\$1,376,536	2,381,264	\$2,830,465	\$3,244,130			

### SALES TAX REV BOND - DEBT SVS FUND - Budget Summary

070 SALES TAX REV BOND - DEBT SVS

#### **Revenue Summary**

Payanuac	Actuals FY 2020	Actuals FY 2021	Actuals FY 2022	YTD FY 2022	Original FY 2022	Adjusted FY 2022	Budget FY 2023
Revenues Misc. Revenues	¢614 904	\$148,094	\$86,458	\$86,458	0	\$0	\$0
	\$614,894	. ,		. ,			
Interfund Transactions (Admin)	\$162,477	\$22,495	\$0	\$0	0	\$0	\$0
Interfund Transactions (CIP/Debt)	\$7,256,839	\$7,416,371	\$6,382,035	\$6,382,035	6,962,216	\$6,962,216	\$6,962,216
Total Revenues	\$8,034,210	\$7,586,960	\$6,468,493	\$6,468,493	6,962,216	\$6,962,216	\$6,962,216
Other							
Beginning Balance	\$25,749,908	\$26,139,189	\$26,283,977	\$26,283,977	26,123,690	\$26,283,977	\$26,273,977
Total Other	\$25,749,908	\$26,139,189	\$26,283,977	\$26,283,977	26,123,690	\$26,283,977	\$26,273,977
TOTAL	\$33,784,118	\$33,726,149	\$32,752,470	\$32,752,470	33,085,906	\$33,246,193	\$33,236,193

### 070 SALES TAX REV BOND - DEBT SVS

	Actuals FY 2020	Actuals FY 2021	Actuals FY 2022	YTD FY 2022	Original FY 2022	Adjusted FY 2022	Budget FY 2023
Depts							
Debt Service	\$7,427,890	\$7,442,172	\$2,642,208	\$2,642,208	6,972,216	\$6,972,216	\$6,972,216
Total Depts	\$7,427,890	\$7,442,172	\$2,642,208	\$2,642,208	6,972,216	\$6,972,216	\$6,972,216
Other							
Interfund Transfer	\$217,039	\$0	\$0	\$0	0	\$0	\$0
Ending Balance	\$26,139,189	\$26,283,977	\$0	\$0	26,113,690	\$26,273,977	\$26,263,977
Total Other	\$26,356,228	\$26,283,977	\$0	\$0	26,113,690	\$26,273,977	\$26,263,977
TOTAL	\$33,784,118	\$33,726,149	\$2,642,208	\$2,642,208	33,085,906	\$33,246,193	\$33,236,193

### **DEBT SERVICE FUND - Budget Summary**

### 071 DEBT SERVICE FUND

**Revenue Summary** 

ACTORIGE Summer y											
						,	3				
	FY 2020	FY 2021	FY 2022	FY 2022	FY 2022	FY 2022	FY 2023				
Revenues											

	Actuals FY 2020	Actuals FY 2021	Actuals FY 2022	YTD FY 2022	Original FY 2022	Adjusted FY 2022	Budget FY 2023
Property Taxes	\$9,281,384	\$9,506,281	\$9,497,688	\$9,497,688	9,509,688	\$9,509,688	\$9,509,688
Misc. Revenues	\$46,837	\$1,210	\$1,215	\$1,215	39,366	\$39,366	\$39,366
Bond Proceeds	\$10,768,465	\$0	\$0	\$0	0	\$0	\$0
Total Revenues	\$20,096,686	\$9,507,491	\$9,498,903	\$9,498,903	9,549,054	\$9,549,054	\$9,549,054
Other							
Beginning Balance	\$1,575,743	\$1,641,274	\$1,635,448	\$1,635,448	1,680,641	\$1,635,448	\$1,674,814
Total Other	\$1,575,743	\$1,641,274	\$1,635,448	\$1,635,448	1,680,641	\$1,635,448	\$1,674,814
TOTAL	\$21,672,429	\$11,148,765	\$11,134,351	\$11,134,351	11,229,695	\$11,184,502	\$11,223,868

### 071 DEBT SERVICE FUND

**Expense Summary** 

-xpcsc ca.	····· ,						
				YTD	Original	Adjusted	Budget
	FY 2020	FY 2021	FY 2022	FY 2022	FY 2022	FY 2022	FY 2023
Depts							
Debt Service	\$15,379,463	\$9,513,316	\$7,344,844	\$7,344,844	9,509,688	\$9,509,688	\$9,509,688
Total Depts	\$15,379,463	\$9,513,316	\$7,344,844	\$7,344,844	9,509,688	\$9,509,688	\$9,509,688
Other							
Interfund Transfer	\$4,651,693	\$0	\$0	\$0	0	\$0	\$0
Ending Balance	\$1,641,274	\$1,635,448	\$0	\$0	1,720,007	\$1,674,814	\$1,714,180
Total Other	\$6,292,967	\$1,635,448	\$0	\$0	1,720,007	\$1,674,814	\$1,714,180
TOTAL	\$21,672,430	\$11,148,764	\$7,344,844	\$7,344,844	11,229,695	\$11,184,502	\$11,223,868

### **PARKING FUND - Budget Summary**

#### 058 PARKING FUND

**Revenue Summary** 

Revenues	Actuals FY 2020	Actuals FY 2021	Actuals FY 2022	YTD FY 2022	Original FY 2022	Adjusted FY 2022	Budget FY 2023
Special Event Fees	\$40,374	\$0	\$7,195	\$7,195	0	\$0	\$0
Fines & Forfeitures	\$1,932,187	\$1,075,883	\$1,951,997	\$1,951,997	2,603,364	\$2,603,364	\$2,603,364
Misc. Revenues	\$-24	\$1	\$-40	\$-40	0	\$0	\$0
Total Revenues	\$1,972,537	\$1,075,884	\$1,959,152	\$1,959,152	2,603,364	\$2,603,364	\$2,603,364

Other	Actuals FY 2020	Actuals FY 2021	Actuals FY 2022	YTD FY 2022	Original FY 2022	Adjusted FY 2022	Budget FY 2023
Beginning Balance	\$-385,246	\$118,216	\$13,900	\$13,900	1,282,502	\$13,900	\$863,191
Total Other	\$-385,246	\$118,216	\$13,900	\$13,900	1,282,502	\$13,900	\$863,191
TOTAL	\$1,587,291	\$1,194,100	\$1,973,052	\$1,973,052	3,885,866	\$2,617,264	\$3,466,555

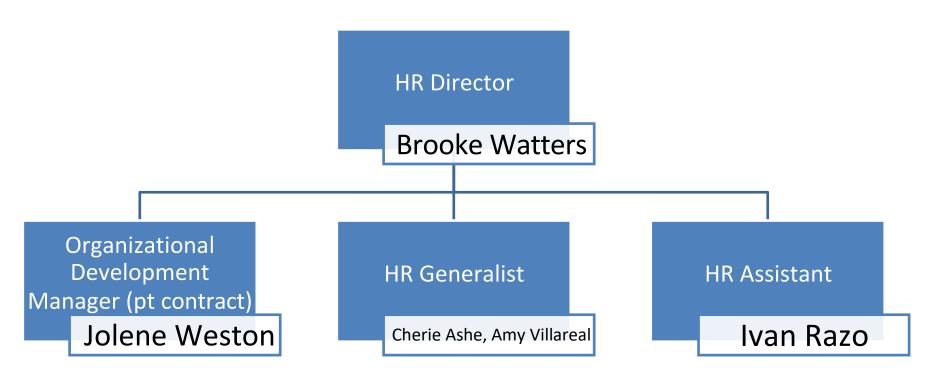
#### 058 PARKING FUND

#### **Expense Summary**

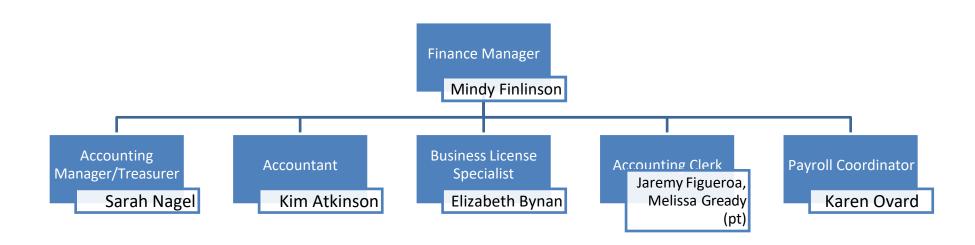
	Actuals FY 2020	Actuals FY 2021	Actuals FY 2022	YTD FY 2022	Original FY 2022	Adjusted FY 2022	Budget FY 2023
Depts							
Personnel	\$868,378	\$762,135	\$646,692	\$646,692	886,149	\$926,073	\$1,144,087
Mat, Suppls, Services	\$592,697	\$365,586	\$429,621	\$429,621	706,500	\$706,500	\$752,500
Capital	\$0	\$35,979	\$26,961	\$26,961	125,000	\$105,000	\$146,000
Total Depts	\$1,461,075	\$1,163,700	\$1,103,274	\$1,103,274	1,717,649	\$1,737,573	\$2,042,587
Other							
Interfund Transfer	\$8,000	\$16,500	\$15,125	\$15,125	16,500	\$16,500	\$16,500
Ending Balance	\$118,216	\$13,900	\$0	\$0	2,151,717	\$863,191	\$1,407,468
Total Other	\$126,216	\$30,400	\$15,125	\$15,125	2,168,217	\$879,691	\$1,423,968
TOTAL	\$1,587,291	\$1,194,100	\$1,118,399	\$1,118,399	3,885,866	\$2,617,264	\$3,466,555

#### **ORGANIZATIONAL CHARTS**

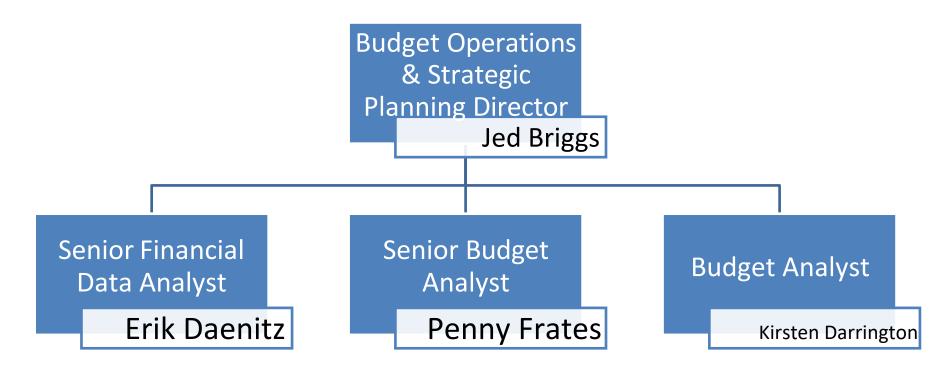
## **HR Department**



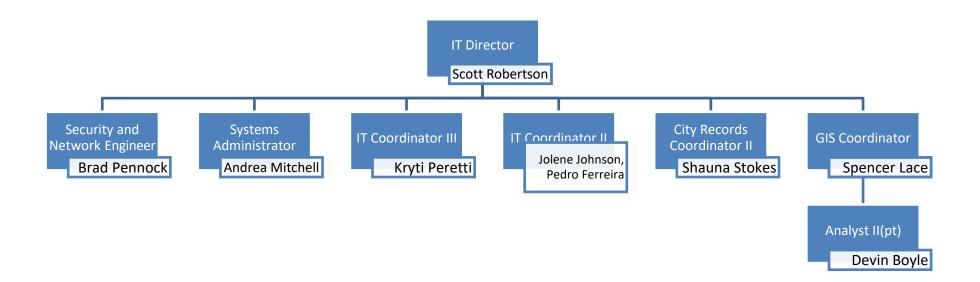
# **Finance Department**



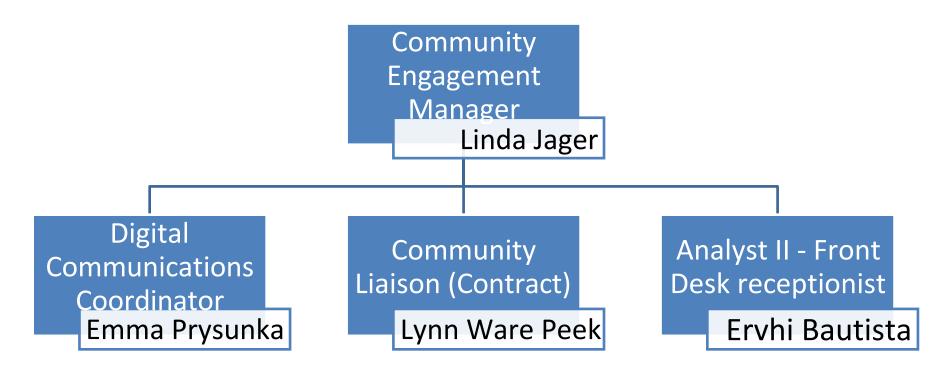
### **Budget Department**



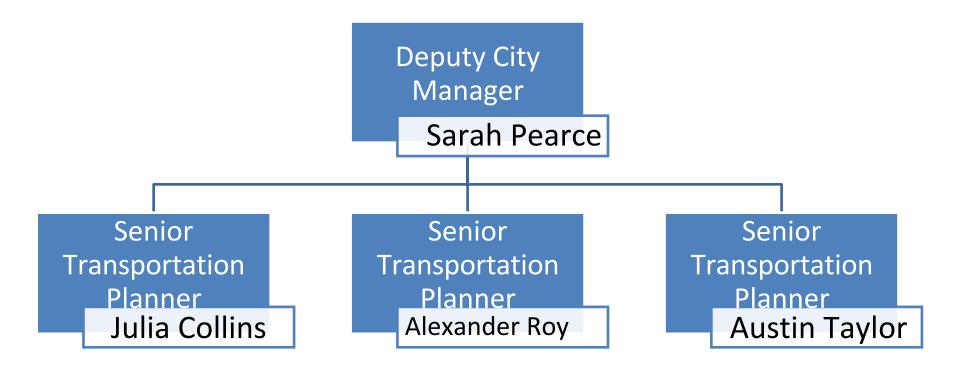
# **IT Department**



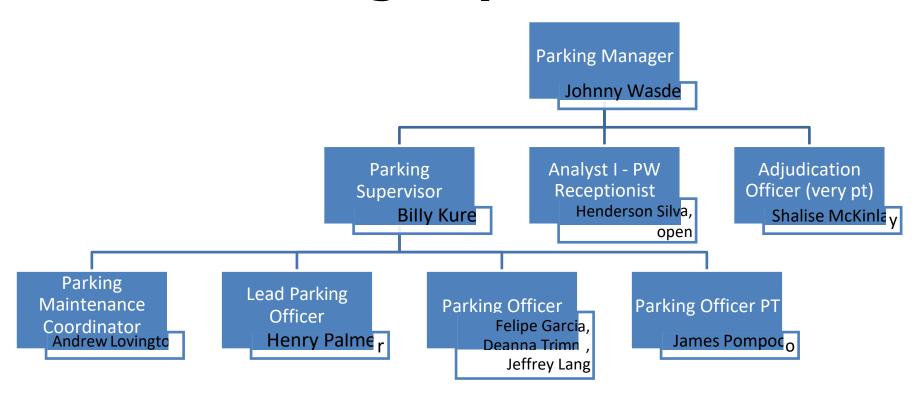
## **Community Department**



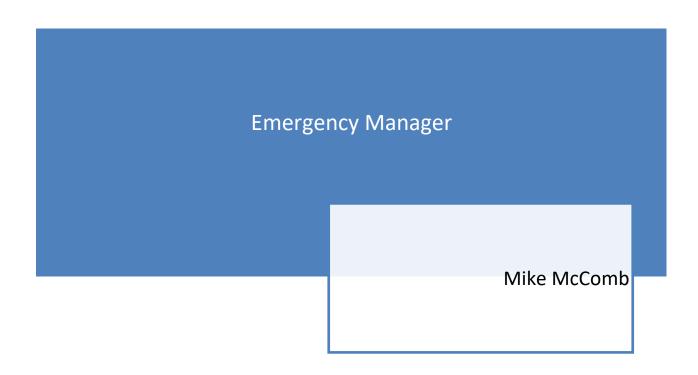
## **Transportation Planning Department**



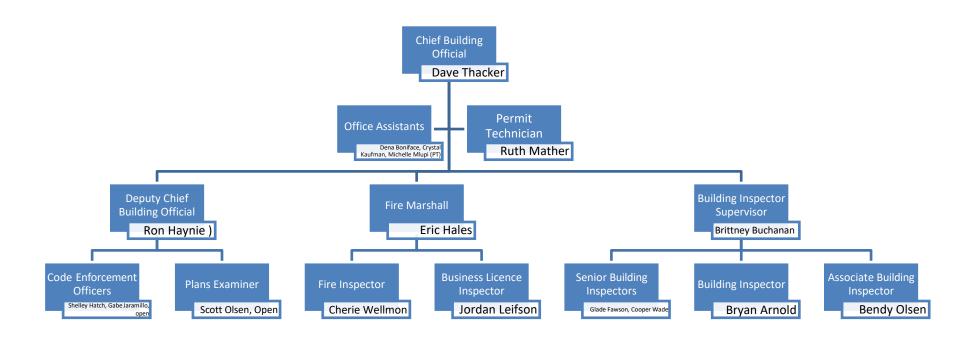
## **Parking Department**



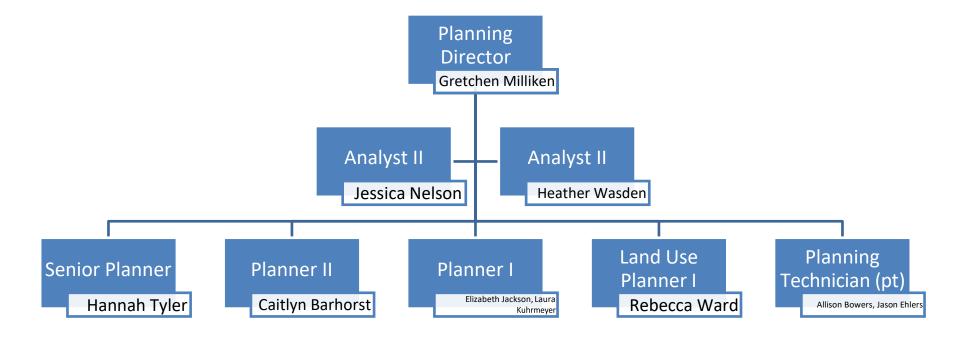
## **Emergency Management Department**



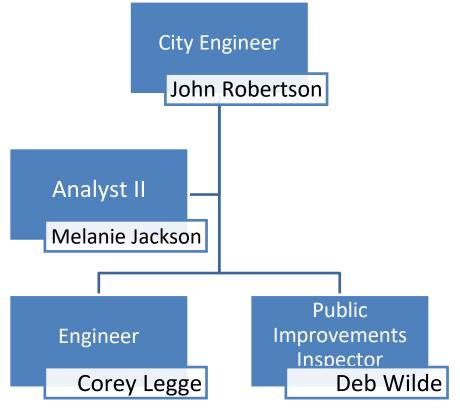
# **Building Department**



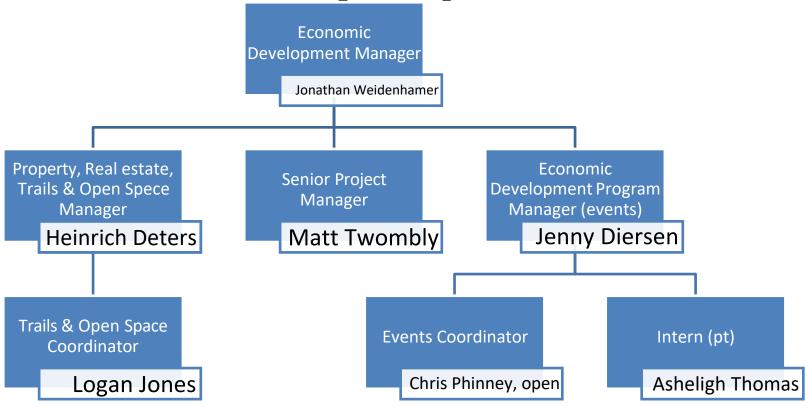
## **Planning Department**



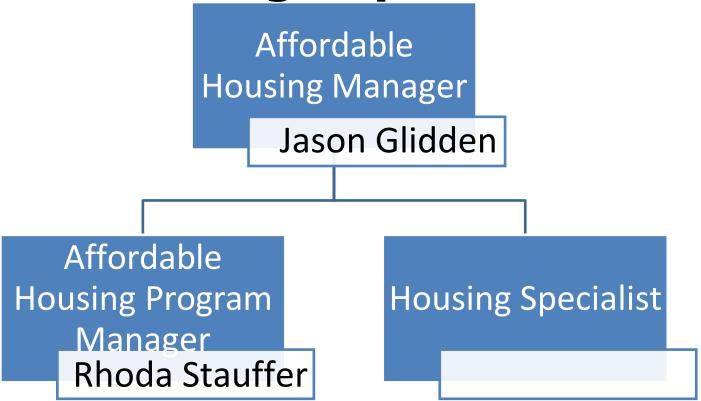
# **Engineering Department**



## **Economy Department**

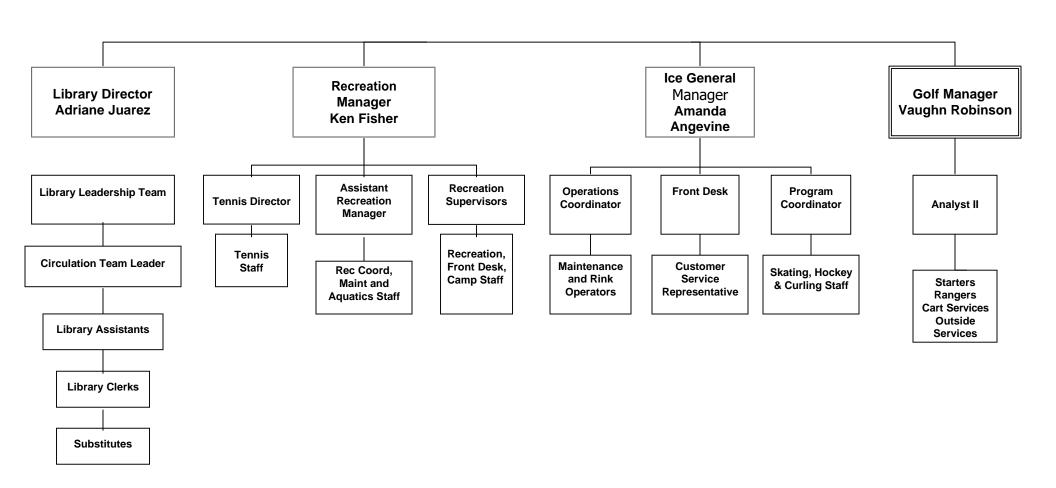


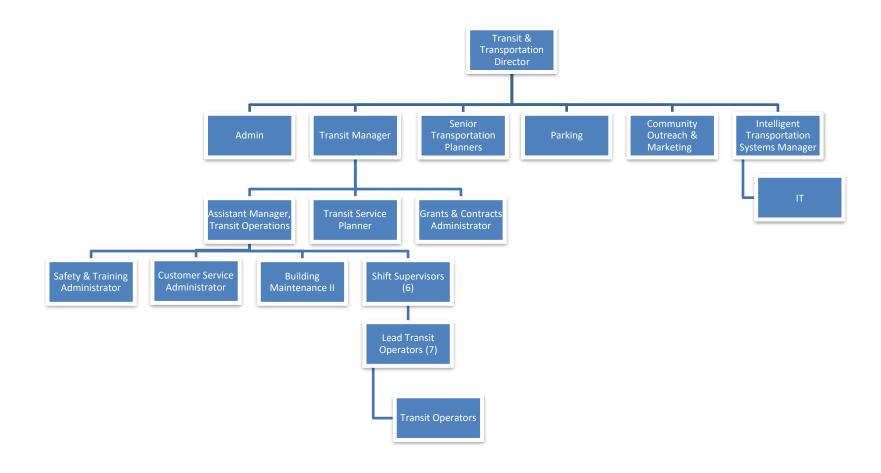
### **Housing Department**



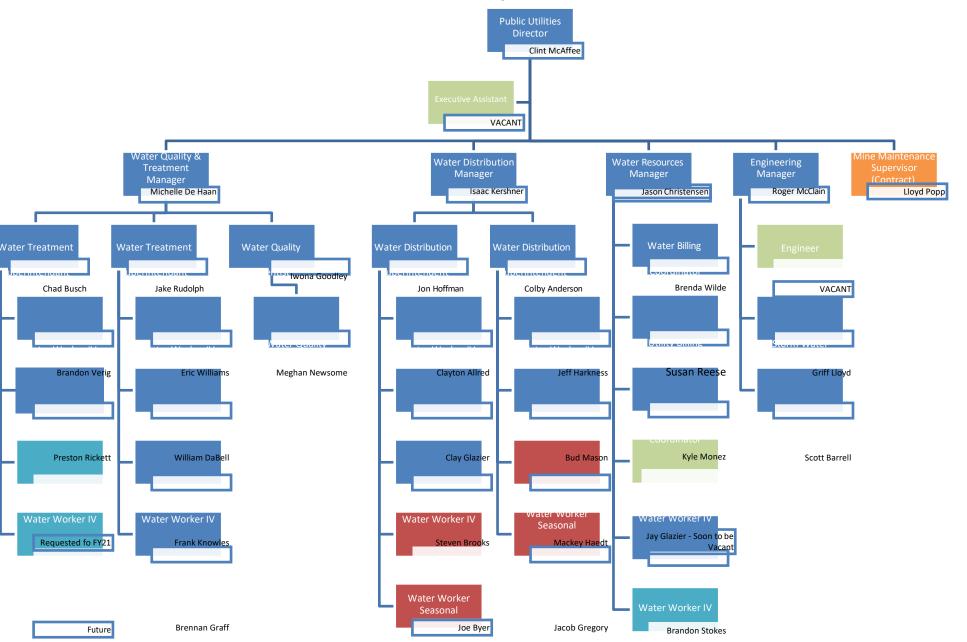
### Library & Recreation

Self-managed Team

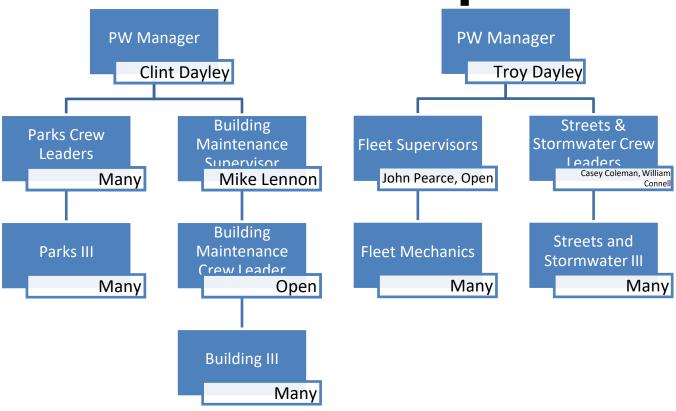




#### Public Utilities Department - Jun 2020



## **Public Works Department**



# **Public Safety Department**

