### HISTORIC SITE FORM - HISTORIC SITES INVENTORY

PARK CITY MUNICIPAL CORPORATION (10-08)

| 1 IDENTIFICATION  |   |   |   |  |  |  |  |  |  |  |
|---|---|---|---|--|--|--|--|--|--|--|
| Name of Property:   |   |   |   |  |  |  |  |  |  |  |
| Address: 553 Park Ave   |   | AKA:  |   |  |  |  |  |  |  |  |
| City, County: Park City, Summi  | t County, Utah  | Tax Numbe   | er: PC-79   |  |  |  |  |  |  |  |
| Current Owner Name: PLUNKE  | ETT JOHN & KUHR BAF   | RBARA TRUSTEES F  | Parent Parcel(s):   |  |  |  |  |  |  |  |
| Current Owner Address: PO BOX 2237, PARK CITY, UT 84060-2237  |   |   |   |  |  |  |  |  |  |  |
| Legal Description (include acreage): SUBD: PARK CITY BLOCK 5 LOT: 13-4S 16 T 2S R 4E LOT 14 BLK 5 PARK CITY SURVEY CONT 0.04AC IQC-284 HQC-571 PWD-289 1953-15 803-760 1283-169-182 1790-1769JOHN D PLUNKETT & BARBARA J KUHR TRUSTEES OF THE PLUNKETT-KUHR TRUST1790-1769 Acres 0.04   |   |   |   |  |  |  |  |  |  |  |
| 2 STATUS/USE  |   |   |   |  |  |  |  |  |  |  |
| Property Category  ☑ building(s), main □ building(s), attached □ building(s), detached □ building(s), public □ building(s), accessory □ structure(s)  | Evaluation*  ☑ Landmark Site ☐ Significant Site ☐ Not Historic  *National Register of H☐ listed (date: )                  | Reconstruction Date: Permit #: □ Full □ Partial distoric Places: □ ineligib | <u>Use</u> Original Use: Residential Current Use: Residential ble ☑ eligible  |  |  |  |  |  |  |  |
| 3 DOCUMENTATION   |   |   |   |  |  |  |  |  |  |  |
| Photos: Dates  ☑ tax photo: ☑ prints: 1995, 2006 & 2008 ☐ historic: c.  Drawings and Plans ☐ measured floor plans ☐ site sketch map ☐ Historic American Bldg. Surv ☐ original plans: ☐ other:   | □ abstract of t □ tax card □ original build □ sewer perm □ Sanborn Ma □ obituary ind □ city directoricy rey □ census reco | ding permit aps ex ies/gazetteers ords I encyclopedias                      | consulted, whether useful or not)  city/county histories personal interviews Utah Hist. Research Center USHS Preservation Files USHS Architects File LDS Family History Library Park City Hist. Soc/Museum university library(ies): |  |  |  |  |  |  |  |
| Bibliographical References (boo   | oks, articles, interviews,  | etc.) Attach copies of a  | ll research notes and materials.  |  |  |  |  |  |  |  |
| Blaes, Dina & Beatrice Lufkin. "Final Report." Park City Historic Building Inventory. Salt Lake City: 2007.  Carter, Thomas and Goss, Peter. <i>Utah's Historic Architecture, 1847-1940: a Guide.</i> Salt Lake City, Utah:     University of Utah Graduate School of Architecture and Utah State Historical Society, 1991.  McAlester, Virginia and Lee. <i>A Field Guide to American Houses.</i> New York: Alfred A. Knopf, 1998.  Roberts, Allen. "Final Report." Park City Reconnaissance Level Survey. Salt Lake City: 1995.  Roper, Roger & Deborah Randall. "Residences of Mining Boom Era, Park City - Thematic Nomination." National Register of Historic Places Inventory, Nomination Form. 1984. |   |   |   |  |  |  |  |  |  |  |
| 4 ARCHITECTURAL DESCRI  | PTION & INTEGRITY   |   |   |  |  |  |  |  |  |  |
| Building Type and/or Style: Other residential type / Vernacular style  No. Stories: 1   |   |   |   |  |  |  |  |  |  |  |

Researcher/Organization: Preservation Solutions/Park City Municipal Corporation \_\_\_\_ Date: \_\_\_ Dec. 2008

| Additions: ☐ none ☑ minor ☐ major (describe below) Alterations: ☐ none ☑ minor ☐ major (describe below)   |  |  |  |  |  |  |  |  |  |  |  |  |
|---|--|--|--|--|--|--|--|--|--|--|--|--|
| Number of associated outbuildings and/or structures: □ accessory building(s), #; □ structure(s), #  |  |  |  |  |  |  |  |  |  |  |  |  |
| General Condition of Exterior Materials:  |  |  |  |  |  |  |  |  |  |  |  |  |
| ☑ Good (Well maintained with no serious problems apparent.)   |  |  |  |  |  |  |  |  |  |  |  |  |
| ☐ Fair (Some problems are apparent. Describe the problems.):  |  |  |  |  |  |  |  |  |  |  |  |  |
| ☐ Poor (Major problems are apparent and constitute an imminent threat. Describe the problems.):   |  |  |  |  |  |  |  |  |  |  |  |  |
| □ Uninhabitable/Ruin  |  |  |  |  |  |  |  |  |  |  |  |  |
| Materials (The physical elements that were combined or deposited during a particular period of time in a particular pattern or configuration. Describe the materials.):  Foundation: The 1949 and 1957 tax records state that there is not foundation. By 1968, tax records note that the foundation is concrete. The foundation is not visible in the available photographs and therefore its material or existence cannot be verified, but a 2007 rehabilitation assumes the foundation was upgraded to concrete.   |  |  |  |  |  |  |  |  |  |  |  |  |
| Walls: The exterior walls are clad in wooden drop/novelty siding.   |  |  |  |  |  |  |  |  |  |  |  |  |
| Roof: The gabled and hipped roof is sheathed in standing seam metal roofing materials. The wall chimney visible in the c.1940 tax photos was removed from the side wall prior to 1995. The front porch has a shed roof with a gablet over the entry.  |  |  |  |  |  |  |  |  |  |  |  |  |
| Windows/Doors: The windows are one-over-one double-hung sash with simple casing and narrow protruding sills. The entry door is wooden with a single panel and a large light.  |  |  |  |  |  |  |  |  |  |  |  |  |
| Improvements: GARAGE-MASONRY; 451 SF; Quality TYPICAL   |  |  |  |  |  |  |  |  |  |  |  |  |
| Essential Historical Form: ☑ Retains □ Does Not Retain, due to:   |  |  |  |  |  |  |  |  |  |  |  |  |
| Location: ☑ Original Location ☐ Moved (date) Original Location:   |  |  |  |  |  |  |  |  |  |  |  |  |
| Design (The combination of physical elements that create the form, plan, space, structure, and style. Describe additions and/or alterations from the original design, including datesknown or estimatedwhen alterations were made): This frame single-story house has a roof that is gabled on one side and hipped on the other, one of the less typical roof forms. The original wooden porch roof supports and porch railing were replaced by ornamental metal ones by 1978. By 1995 they were once again wooden with decorative brackets on the square supports and the porch railing has square wooden balusters. |  |  |  |  |  |  |  |  |  |  |  |  |
| Setting (The physical environmentnatural or manmadeof a historic site. Describe the setting and how it has changed over time.): The house is located on a sloping lot and it is sited above the finished road grade. A stone retaining wall parallels the road. Like most of the historic neighborhoods in Park City, the overall setting is a compact streetscape with narrow side yards and other homes of similar scale within close proximity.  |  |  |  |  |  |  |  |  |  |  |  |  |
|   |  |  |  |  |  |  |  |  |  |  |  |  |

Workmanship (The physical evidence of the crafts of a particular culture or people during a given period in history. Describe the distinctive elements.): The distinctive elements that define this as a typical Park City mining era house are the simple methods of construction, the use of non-beveled (drop-novelty) wood siding, the simple roof form, the informal landscaping, the restrained ornamentation, and the plain finishes.

Feeling (Describe the property's historic character.): The physical elements of the site, in combination, convey a sense of life in a western mining town of the late nineteenth and early twentieth centuries.

Association (Describe the link between the important historic era or person and the property.): The other residential type was a house type built in Park City during the mining era.

### **5 SIGNIFICANCE**

| Architect: ☑ Not Known  | ☐ Known:    | (source: ) | Date of Construction: c. 1894                           |
|---|-------------|------------|---|
| Builder: ☑ Not Known  | ☐ Known:    | (source: ) |   |
| The site must represent significant under one of t                                    | •           |            | y or architecture of the community. A site need only be |
| Historic Era:     □ Settlement & Minin     Mature Mining Era     □ Mining Decline & E | (1894-1930) | ,          | stry (1931-1962)  |

Park City was the center of one of the top three metal mining districts in the state during Utah's mining boom period of the late nineteenth and early twentieth centuries, and it is one of only two major metal mining communities that have survived to the present. Park City's houses are the largest and bestpreserved group of residential buildings in a metal mining town in Utah. As such, they provide the most complete documentation of the residential character of mining towns of that period, including their settlement patterns, building materials, construction techniques, and socio-economic make-up. The residences also represent the state's largest collection of nineteenth and early twentieth century frame houses. They contribute to our understanding of a significant aspect of Park City's economic growth and architectural development as a mining community.<sup>2</sup>

- 2. Persons (Describe how the site is associated with the lives of persons who were of historic importance to the community or those who were significant in the history of the state, region, or nation):
- 3. Architecture (Describe how the site exemplifies noteworthy methods of construction, materials or craftsmanship used during the historic period or is the work of a master craftsman or notable architect):

#### 6 PHOTOS

Digital color photographs are on file with the Planning Department, Park City Municipal Corp.

Photo No. 1: Southeast oblique. Camera facing northwest, 2008.

Photo No. 2: East elevation (primary facade). Camera facing west, 2008.

Photo No. 3: Northeast oblique. Camera facing southwest, 2008.

Photo No. 4: East elevation (primary façade). Camera facing west, 2006.

Photo No. 5: Southeast oblique. Camera facing northwest, 1995.

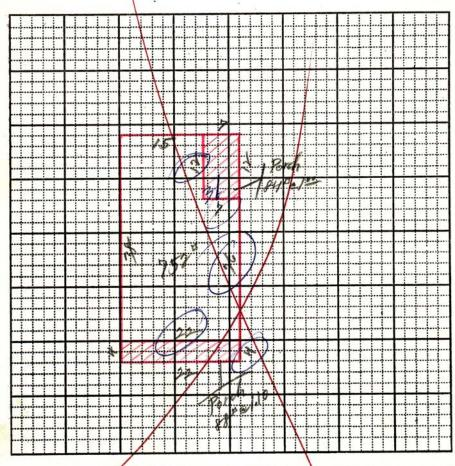
Photo No. 6: East elevation (primary façade). Camera facing west, tax photo.

<sup>&</sup>lt;sup>1</sup> Summit County Recorder.

<sup>&</sup>lt;sup>2</sup> From "Residences of Mining Boom Era, Park City - Thematic Nomination" written by Roger Roper, 1984.

## SERIAL NO. RE-APPRAISAL CARD (1940 APPR. BASE)

| Location   |   |                |              | 1        | _     |
|--|---|----------------|--------------|----------|-------|
| Kind of Build  | ing Res                                 |                | 20           | 5621     | 2.6/  |
| 4349 (3)400  | 7                                       |                | Street No    | 2221     | avicu |
| Stories  | Class                                   | THE PERSON     | 324 Cost \$. | A street | x     |
| Stories  | Dimensions                              | Cu. Ft.        | Sq. Ft.      | Factor   | Tota  |
|  | x x                                     |                | 752          | - \$ -   | \$ 14 |
|  | х х                                     |                |              | \$       | \$    |
|  | x x                                     |                |              | \$       | \$    |
| No. of Rooms   |   | ndition        |              |          |       |
|  | Description of Buildin                  | g              | Add          | Deduct   |       |
| Foundation—  | StoneConc                               | None           | - PA         | 120      |       |
| Ext. Walls   | Sidino                                  |                |              |          |       |
|  | ed—FloorsWalls                          | Clgs           |              |          |       |
| Roof-Type_   |   | Pot. She       |              |          | 100   |
|  | allMed                                  | 0              |              |          |       |
|  | Med                                     | Lø.            |              |          |       |
| Porches—From   | DAA                                     | @ 1.10         | 97           |          |       |
| Res  | CHE P                                   | @ /==          | 84           |          |       |
|  | t—¼ ½ ½ ¾ ¾ fu                          |                |              |          |       |
|  | s.—Rooms Fin.                           | 11-11001       |              |          |       |
|  | FinUnf                                  | in             |              |          |       |
| C  | lass/_Tub/                              | Trays          |              |          |       |
| Tiumbing-  | asin Sink<br>rls. Ftns.                 | Toilet/<br>Shr | 350          |          |       |
| Heat—Stove_  | ishwasherGarbage<br>H. ASteamS<br>GasCo | Bisp<br>BBlr.  | 100          |          |       |
|  |   | And the second |              |          |       |
|  | onditionedInci                          | nerators       |              |          |       |
| On the Paris of th | nt—Pipeless                             | ~~·            |              |          |       |
| Finish— {Fir.  | Wd Floors                               | Hd. Wd.        |              |          |       |
| Cabinets   | Mantels                                 | (Conc.         | 40           |          |       |
|  | SWainsco                                |                |              |          |       |
| Tile— { Floor  |   | 06             |              |          |       |
| Lighting—Lam   |   | ix.            |              |          |       |
| Lbr. Line  | 1. NoStuds - H &                        | 35-            |              | 140      |       |
|  |   |                |              |          |       |
|  |   |                |              |          |       |
| Total Addi   | tions and Deductions                    |                | 571          | 260      | 147   |
| Net Additions  |   | -              | 260          |          | +31   |
|  |   | DODINGTION I   |              |          | 150   |
| Age#5 Yrs. by  | Owner                                   | RODUCTION 1    | 5 Alus       | - 8      | 110   |
| ngeIIs. by   | Neighbors                               |                | 50/40        |          | 241   |
| Remodeled  | Est. Cost                               | duction Val. M |              |          | 190   |
|  | _CDepr. 2% 39                           |                | eling Inc    |          |       |
| _  | Walls                                   | 922 77 222     |              | \$       |       |
| Roof   | Size x Age                              | Out Bl         | ugs          | \$       |       |
| Floor  | Cost                                    | Depreciated 1  | Volue C      | \$_      |       |
| Remarks 37   | Ava Uscal-1911)                         | The Year Year  |              |          | 7-    |
| temarks //   | The same of the same                    | Total Bu       | ilding Valu  | ie\$_    |       |
|  |   |                |              |          |       |
|  |   |                |              |          |       |

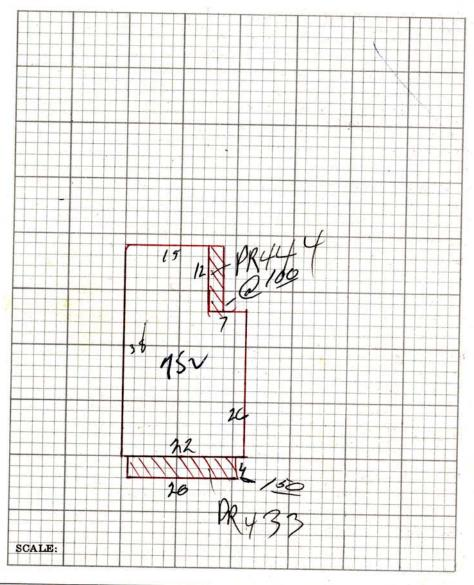


| OUT BUILDINGS | Age | Size | Area | Fac-<br>tor | Cost | Depr.<br>Value |
|---------------|-----|------|------|-------------|------|----------------|
|               |     | x    |      | - 14 1-51   |      |                |
|               | •   | x    |      | 100         |      |                |
|               |     | x    |      |             |      |                |
|               |     | x    |      | \-          |      |                |
|               |     | x    |      | 1           |      |                |
|               |     | x    |      | 1           |      |                |
| 1 2 E         |     | x    |      |             |      |                |
|               |     | x    |      |             |      |                |
|               |     | x    |      |             |      |                |
|               |     | x    |      | -           |      |                |
|               |     | x    |      |             |      |                |
|               |     | x    |      |             |      |                |
|               |     | x    |      |             |      |                |
|               |     | x    |      |             |      |                |
|               |     | x    |      |             |      | -              |
|               |     | x    |      |             |      | ''             |
|               |     | x    |      |             | 4    |                |

# Serial No. PC79

| Location   |           |                     |           |  |
|--|-----------|---------------------|-----------|--|
| Kind of Bldg. RES  | _ St. No. | 553 t               | arte A    | we   |
| Class Typ  | e 1 2(3). | Cost \$             |           | X%   |
| Stories Dimensions   | Cu. Ft.   | Sq. Ft.             | Factor    | Totals   |
| \ x\ x   |           | 752                 |           | \$ 1527  |
| x x  |           |                     |           |  |
| x x  |           |                     |           |  |
| Gar.—CarportxFlr   | Walls _   | Cl                  | -         |  |
| Description of Build   | lings     | 1                   | Additions |  |
| Foundation—Stone Conc  |           |                     |           |  |
| Ext. Walls SIDIN   | G         |                     |           |  |
| Insulation—FloorsWalls   |           |                     |           |  |
| Roof TypeMtl   | · Pa      | te                  |           |  |
| Dormers-Small Med  | Large     | , ———               |           |  |
| Bays - SmallMed  |           |                     | de.       |  |
| Toronco Tronc  |           |                     | 88        |  |
| Rear 84  |           | @ 100               | 184       |  |
| Porch  |           | @/                  | /         |  |
| per contract the contract of t | . Rail    |                     |           |  |
| Basement Entr.   |           | @                   |           |  |
| Planters   |           | A A                 |           |  |
| Cellar Bsmt. — 1/4 1/3 1/2 2/3 3/4 Full  | Floor     | augi                | 50        |  |
| Bsmt. AptRooms Fin   | Unfi      | n/                  |           |  |
| Attic Rooms Fin.   | 1         | /                   |           |  |
| Class Tub  |           | /                   |           |  |
| Plumbing Basin Sink Shr. Wtr. Sftr Shr.  | To        | O.T.                |           |  |
| Dishwasher   |           |                     | 350       |  |
| Built-in-Appliances  |           |                     |           |  |
| Heat—Stove H.A. Steam  | Stk.      | Blr.                |           |  |
| Oil Gas Coal Pipe  | /\        |                     |           |  |
| Air Cond.  |           |                     |           |  |
| Finish— Fir Hd. Wd   |           |                     |           |  |
| Floor— Fir Hd. Wd  | /         | - n                 |           |  |
| Cabinets Mantels   |           |                     |           |  |
| Tile - WallsWainseot   | Flo       | ors                 |           |  |
| Storm Sash— Wood D S;  |           | \                   |           |  |
| Storm Sush Wood 21 = 21 7  |           |                     |           |  |
|  |           |                     | 11        |  |
| Total Additions  |           |                     | 572       |  |
| Total Additions  Year Built Avg.   | Curren    | t Value             |           | \$ 2099  |
| Year BuiltAvg. 53  | -         | ssion Adj.          | %         | The second secon |
| Inf hy Owner Tenant -  | -         | ldg. Value          |           |  |
| Neighbor - Record - Est.   | Depr. C   | Col. 1) 2 3 4 5 6   | 34 %      | -  |
| Remodel Year Est. Cost   |           | t Value Minus       |           | \$ 714   |
| Garage - Class Depr. 2%  |           |                     |           | 1  |
| Cars Floor Walls_  |           |                     |           |  |
| SizeAge  | Cost      |                     | x %       | -  |
| Other  |           | HILLS TO THE STREET |           | -  |
|  | 0-12      | Total Building      | Value     | \$   |
| Appraised  | 19_5      | 7 By                | 331       |  |

| ind of I   | Bldg. Res            |                 | St. N   | 0. 6              | 53   | Yark      |         |           |
|------------|----------------------|-----------------|---------|-------------------|--|-----------|---------|-----------|
| lass       | -7                   | Type 1          | 234.    | Cost \$           |  |           | :       | X 700 %   |
| Stories    | Dimensions           | Sq. I           | t.      | Factor            | 10-  | Totals    | _       | Totals    |
|            | . х х                | 75              | 2       |                   | 8  | 3,363     | \$      |           |
|            | x x                  |                 |         |                   |  | ,         |         |           |
|            | x x                  |                 |         |                   |  |           |         |           |
| Att Cor.   | _C.Px_               | Flr \           | Walls_  | Cl                | _  |           |         |           |
| itt. Gar.  |                      | tion of Buildin |         | 74                |  | Additions |         | Additions |
|            |                      |                 |         | Sills             |  | - 20.5    |         |           |
| Foundation | on—Stone             | Cone. A         | (1      | 1)                |  |           |         |           |
| Ext. Wal   | ls Sid               | M+1             | RI      | ?                 |  | 16        |         |           |
| Roof Typ   | e Oat                | Mil             | Lore    | 10                |  |           |         | - 1       |
|            | _Small               |                 |         |                   |  |           |         | 0         |
| Bays—Sr    | nall M               | ed L            | arge    | # @ /             | 50   | 120       |         | 20        |
| Porches-   | Front                | ( <del></del>   | 3/4     | T 0 7             | 00   | 36        |         | , 1       |
| Rear       |                      |                 | - 6     |                   |  |           |         | NN        |
|            |                      |                 |         |                   |  |           |         | 30        |
| Planters   |                      |                 |         | _ @               |  |           |         | 18 71     |
| Ext. Bas   | e. Entry             |                 | 8       | _ @               |  | 80        |         | 7 11      |
| Cellar B   | smt. — ¼ ⅓ ⅓         | 2 % % Full      |         | Floor             |  |           |         |           |
| Bsmt. G    | ar                   |                 |         |                   |  |           |         | 8         |
| Basemer    | nt-Apt.              | Rms 1           | Fin. R  | .ms               | 10   | 225       |         | 2         |
| Attic Ro   | oms Fin/             | <b>U</b>        | nfin    |                   |  | /         |         | 00        |
|            | Class                | / Tub           |         | _Trays            | ,  | 550       |         |           |
| Plumbir    | Basin                | / Sink          |         | O T               | _  |           |         |           |
| Liumbii    | Wtr. Sftr            | er Shr. S       | arbag   | O.1<br>e Disp     |  |           |         |           |
|            | tove H.A             |                 |         |                   |  | 329       |         |           |
| Heat—S     | Gas _X_ Co           | Pineles         |         | Radiant           |  |           | $\perp$ |           |
| Oil _      | Gas _X Co            | oai I ipeies    | Zone    |                   | 7.   |           |         |           |
| Air Con    | -Fir H               | a wa            | P       | anel              |  |           |         |           |
| Finish-    | -Fir. ———— H         | d. Wd<br>Hd. Wd |         | hor               |  | 4         |         |           |
| Floor-     |                      |                 |         |                   |  |           |         |           |
|            | ts/                  |                 |         |                   |  |           |         |           |
| Tile -V    | Valls<br>Sash—Wood D | _Wainscot       | .02     | D / S             | 7  | 30        |         |           |
|            |                      |                 |         |                   |  |           |         |           |
| Awning     | gs — Metal _         | F               | ibergia | .88               |  |           |         |           |
|            |                      |                 |         |                   |  |           |         | -         |
|            |                      |                 |         |                   |  |           |         |           |
| 22000 NOV  |                      |                 |         |                   |  | 1370      |         |           |
|            | Additions            | 10              |         | 1000              |  | 4777      |         |           |
| Year 1     | Built. 1904          | Avg. 1/904      | 1       | cement C          | ost  |           | 1       |           |
| 30         |                      | Age 2.          |         | lescence          |  |           | +       | 1         |
| Inf. by    | Owner Te             | nant-           |         | Bld. Valu         | ie   | 11.00     |         |           |
| Ini. by    | (Neighbor            | Record Est.     | -1      | . Factor          |  | 719       |         |           |
|            |                      | Replacement     |         | The second second |  |           |         |           |
|            | 16                   | Depreciation    |         | -                 | The state of the s | 2 60      | ?       |           |
|            | 7                    | 1940 Base Cos   | t, Less | Deprecia          | tion   | 111       | 9       |           |
| Total      | Value from rev       | erse side       |         | -                 |  |           | -       |           |
|            |                      |                 | Total   | Building          | Value  | \$        | φ       |           |
|            |                      | 17-6            |         |                   |  |           | 170     |           |



| RESIDENTIAL OUT BUILDINGS  | Age | Size | Area | Fac-<br>tor | Cost  | Conv.<br>Fac. | Adj.<br>Cost | Depr.<br>Value |
|--|-----|------|------|-------------|-------|---------------|--------------|----------------|
|  |     | x    |      |             |       | .47           |              |                |
|  | -   | х    |      |             |       | .47           |              |                |
|  |     | х    |      |             |       | .47           |              |                |
|  |     | x    |      |             |       | .47           |              |                |
|  |     | x    |      |             |       | .47           | -            |                |
|  |     | x    |      |             |       | .47           |              |                |
| Garage — Class Depr. 2%         Cars Floor Wall         Size x Age | s   | Roof |      | D           | oors. |               |              |                |
| 1940 Base Cost x   |     |      |      |             |       |               |              |                |
| REMARKS  |     |      | Tot  | al          |       |               |              |                |
|  |     |      |      |             |       |               | . 1 4        |                |
|  |     |      |      |             |       |               |              |                |
| 'C-74 REV. 61  | -   | 74   |      |             | 1 4   |               |              |                |



Researcher: Date:

Philip F. Notarianni

August, 1978

## Utah State Historical Society Historic Preservation Research Office

# Structure/Site Information Form

| 1   | AN AN WESTERN STANDARD AND AND AND AND AND AND AND AND AND AN   |  |  |  |           |   |                                   |                                |
|---|---|--|--|--|-----------|---|-----------------------------------|--------------------------------|
| N<br>N  | Street Address:   | 553 Park Ave.  |  |  | PlatPo    | BI.5  |                                   | 13-14                          |
| CATI  | Name of Structure:  |  |  |  | Т.        | R.  | S.                                |                                |
| TIFIC   | Present Owner:  | Ray or Thelma Burgne   | er   |  | UTM:      |   |                                   |                                |
| IDENTIFICATION ************************************ | Owner Address:  | P.O. Box, Park City,   | , Utah, 84   | 060  | Tax#      | : P(  | 79                                | NAME OF TAXABLE PARTY.         |
| 2   | Original Owner:   |  | Constructio  | n Date: @1899  | 9 Demolit | tion D  | ate:                              |                                |
| AGE/CONDITION/USE                                   | Original Use:   | residential  |  |  |           |   |                                   |                                |
|   | Present Use:  Single-Family  Multi-Family  Public  Commercial   | ☐ Park☐ Industrial☐ Agricultural   | ☐ Vacant<br>☐ Religious<br>☐ Other   |  | Occu      | pants   | :                                 |                                |
|   | Building Condition:  Excellent Good Deteriorated  | □ Site<br>□ Ruins  | Integrity:  Unaltered  Minor Alterat  Major Alterat  |  |           | riferiores es estados e | ngenezantezon direk               | unnumi papen puhilboornoo      |
| STATUS  | Preliminary Evaluation  Significant  Contributory  Not Contributory  Intrusion  | on:  | en en order de la companya de la co | Final Register S  National Landmark  National Register  State Register                               |           | ırce  | m makaka a sustaka N              | estranentes distributes auropa |
| 4<br>z  | Photography:  Date of Slides: 11/77  Views: Front Side  Re  |  |  | Photographs:<br>Front □ Side □ Rear  | □ Other □ |   | and a second second second second |                                |
| DOCUMENTATION                                       | Research Sources:  Abstract of Title Plat Records Plat Map Tax Card & Photo Building Permit Sewer Permit Sanborn Maps | City Directories  Biographical Encyclop  Cobituary Index  County & City Historie  Personal Interviews  Newspapers  Utah State Historical S | es   | □ LDS Church Arc □ LDS Genealogic ☑ U of U Library □ BYU Library □ USU Library □ SLC Library □ Other |           |   |                                   |                                |

Bibliographical References (books, articles, records, interviews, old photographs and maps, etc.):

Summit County Recorder and Assessor Records, Summit County Courthouse, Coalville, Utah. Sanborn Maps, Park City, Utah, 1899, 1900, 1907. Desertt News, December 8,1922,p.7.(2nd Section); August 6,1930,p.8 (2nd section). Salt Lake Mining Review, June, 15,1909,p.32.

Architect/Builder: unknown

Building Materials: wood

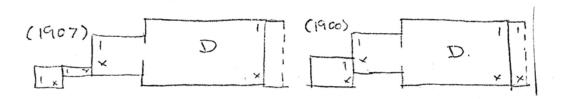
Building Type/Style: residential

Description of physical appearance & significant architectural features:

(Include additions, alterations, ancillary structures, and landscaping if applicable)

One-story frame with a gable roof, and porch topped with a pediment. The once wooden porch, with ornate detailing, has been altered and re-done with ornamental iron, and also includes a concrete foundation. The south front window remains a double-hung frame, while the window to the north was replaced with an aluminum frame.

According to the Sanborn Maps, the structure is shown completely different in 1889.



Structure shown as completely different in 1889.

6

### Statement of Historical Significance:

- Aboriginal Americans
- Agriculture
- ☐ Architecture
- The Arts
- ☐ Commerce
- ☐ Communication
  - □ Conservation
  - □ Education
  - ☐ Exploration/Settlement
  - □ Industry

- ☐ Military
- Mining

  Minority Groups
- □ Political
- □ Recreation
- ☐ Religion
- ☐ Science
- □ Socio-Humanitarian
- □ Transportation

Contributory in style and age to the Park City residential district.

Property owned in 1894 by Mary Kilkenny, it had been acquired at a tax sale in 1893. In 1925 J. Charles Conlon acquired lots 13 (Kilkenny), and 1921, lot 14, mortgaging to Blyth-Fargo Co. in 1925. Probable builders were Hugh and Mary Kilkenny.

Hugh Kilkenny was a pioneer prospector, arriving in Park City in 1879, where he prospected for the Ontario Mining Co. He was locator of the Little Bell claims, and manager of the Golden Head Mining Co. He died August 5,1930. Maria O'Donnell Kilkenny came to Utah in 1883; she died Dec. 7,1922.



